# **Station POWER GENERATION PRODUCTS**

**OIL ANALYSIS REPORT** 

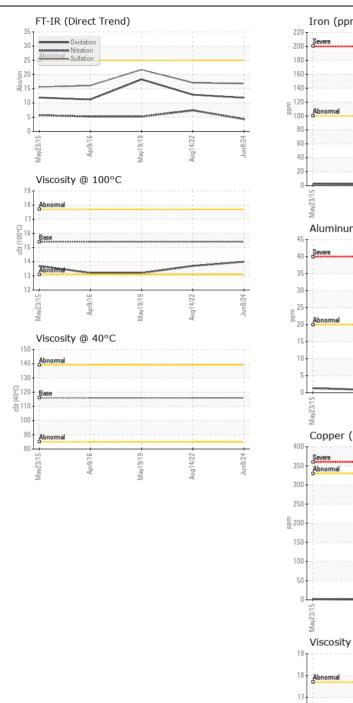
### Area [86892]

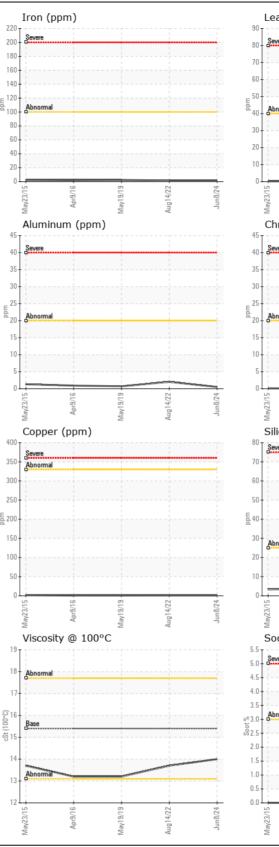
## 2601 14TH AVE MARKHM OUTSIDE EAST SIDE OF BUILDING MODERN NIAGARA SGM322K2V

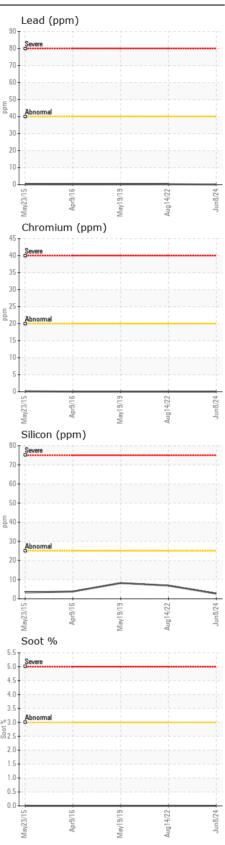
### **Rear Diesel Engine**

## ESSO XD-3 EXTRA 15W40 (60 LTR)

E350 AD-3 EATRA 13W40 (00 LTR)							
RECOMMENDATION	Test	UOM	Method	Limit/Abn	Current	History1	History2
Resample at the next service interval to monitor.	Sample Number		Client Info		PN0006221	PN0003999	PN0000021
	Sample Date		Client Info		08 Jun 2024	14 Aug 2022	19 May 2019
	Machine Age	hrs	Client Info		131	111	80
	Oil Age	hrs	Client Info		11	13	0
	Filter Age	hrs	Client Info		11	13	0
	Oil Changed		Client Info		Changed	Changed	Not Changd
	Filter Changed		Client Info		Changed	Changed	Not Changd
	Sample Status				NORMAL	NORMAL	NORMAL
WEAR	Iron	ppm	ASTM D5185(m)	>100	2	2	2
Metal levels are typical for a new component breaking in.	Chromium	ppm	ASTM D5185(m)	>20	0	0	0
	Nickel	ppm	ASTM D5185(m)	>4	<1	0	0
	Titanium	ppm	ASTM D5185(m)		0	0	<1
	Silver	ppm	ASTM D5185(m)	>3	0	0	0
	Aluminum	ppm	ASTM D5185(m)	>20	<1	2	<1
	Lead	ppm	ASTM D5185(m)	>40	0	<1	<1
	Copper	ppm	ASTM D5185(m)	>330	<1	<1	<1
	Tin	ppm	ASTM D5185(m)	>15	0	0	0
	Vanadium	ppm	ASTM D5185(m)		0	0	0
	White Metal	scalar	Visual*	NONE	NONE		
	Yellow Metal	scalar	Visual*	NONE	NONE		
CONTAMINATION	Silicon	ppm	ASTM D5185(m)	>25	3	7	8
CONTAMINATION	Potassium	ppm	( )	>20	0	<1	<1
There is no indication of any contamination in the oil.	Fuel	ppiii	WC Method		<1.0	<1.0	<1.0
	Water		WC Method		NEG	NEG	NEG
	Glycol		WC Method	20.L	NEG	NEG	NEG
	Soot %	%	ASTM D7844*	>3	0	0	0
	Nitration	Abs/cm	ASTM D7624*	>20	4.3	7.4	5.2
	Sulfation	Abs/.1mm	ASTM D7415*	>30	16.8	17.1	21.7
	Silt	scalar	Visual*	NONE	VLITE		
	Debris	scalar	Visual*	NONE	NONE		
	Sand/Dirt	scalar	Visual*	NONE	NONE		
	Appearance		Visual*	NORML	NORML		
	Odor	scalar	Visual*	NORML	NORML	NORML	
	Emulsified Water	scalar	Visual*	>0.2	NEG	NEG	NEG
FLUID CONDITION	Codium			. 100	4	0	7
FLUID CONDITION	Sodium	ppm	ASTM D5185(m) ASTM D5185(m)	>192	1 4	3 73	51
The condition of the oil is acceptable for the time in service.	Boron	ppm					
	Barium Molybdenum	ppm ppm	ASTM D5185(m) ASTM D5185(m)		0 51	0 81	0 39
	Manganese	ppm	ASTM D5185(m) ASTM D5185(m)		0	<1	<1
	Magnesium	ppm	ASTM D5185(m)		801	40	508
	Calcium	ppm	ASTM D5185(m) ASTM D5185(m)	3780	1237	2207	1512
	Phosphorus	ppm	ASTM D5185(m)		1237	969	747
	Zinc	ppm	ASTM D5185(m) ASTM D5185(m)	1500	1149	1131	886
	Sulfur	ppm	ASTM D5185(m)		2598	3249	2202
	Oxidation	Abs/.1mm	ASTM D3183(III) ASTM D7414*		11.8	12.9	18.3
	Visc @ 40°C	cSt	ASTM D7279(m)		102		
	Visc @ 100°C	cSt	ASTM D7279(m)		14.0	13.7	13.2







Laboratory : WearCheck - C8-1175 Appleby Line, Burlington, ON L7L 5H9 CALA Sample No. : PN0006221 Received : 18 Jun 2024 : 02642536 Lab Number Tested : 18 Jun 2024 ISO 17025:2017 Accredited Laboratory Unique Number : 5800075 : 18 Jun 2024 - Wes Davis Diagnosed Test Package : MOB 1 (Additional Tests: KV40, VI, Visual) To discuss this sample report, contact Customer Service at 1-800-268-2131. Test denoted (\*) outside scope of accreditation, (m) method modified, (e) tested at external lab. Validity of results and interpretation are based on the sample and information as supplied.

POWER STATION INC.

1050 JAYSON COURT MISSISSAUGA, ON CA L4W 2V5 Contact: Brett Kinkley Bkinkley@pwrstn.com T: F: (905)565-8544

Contact/Location: Brett Kinkley - POWMIS Page 2 of 2