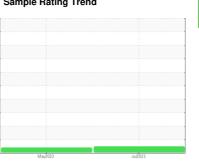


OIL ANALYSIS REPORT

Sample Rating Trend









713064 Component **Diesel Engine**

PETRO CANADA DURON SHP 15W40 (--- GAL)

DIAGNOSIS

Recommendation

Resample at the next service interval to monitor.

Metal levels are typical for a new component breaking in.

Contamination

There is no indication of any contamination in the

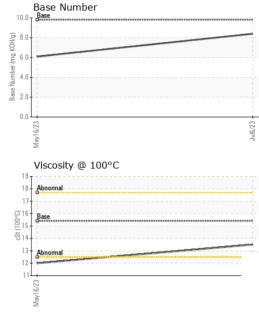
Fluid Condition

The BN result indicates that there is suitable alkalinity remaining in the oil. The condition of the oil is suitable for further service.

| ON SHP 15W40 (| - GAL) | | May2023 | Jul2023 | | | | | |
|----------------|--------------|---------------|------------|-------------|-------------|-----------|--|--|--|
| SAMPLE INFOR | MATION | method | limit/base | current | history 1 | history 2 | | | |
| Sample Number | | Client Info | | GFL0087003 | GFL0083987 | | | | |
| Sample Date | | Client Info | | 06 Jul 2023 | 16 May 2023 | | | | |
| Machine Age | hrs | Client Info | | 909 | 581 | | | | |
| Oil Age | hrs | Client Info | | 600 | 581 | | | | |
| Oil Changed | | Client Info | | Changed | Changed | | | | |
| Sample Status | | | | NORMAL | ATTENTION | | | | |
| CONTAMINAT | ION | method | limit/base | current | history 1 | history 2 | | | |
| Fuel | | WC Method | >3.0 | <1.0 | 0.3 | | | | |
| Glycol | | WC Method | | NEG | NEG | | | | |
| WEAR METAL | S | method | limit/base | current | history 1 | history 2 | | | |
| Iron | ppm | ASTM D5185m | >120 | 11 | 15 | | | | |
| Chromium | ppm | ASTM D5185m | >20 | <1 | <1 | | | | |
| Nickel | ppm | ASTM D5185m | >5 | 1 | 2 | | | | |
| Titanium | ppm | ASTM D5185m | >2 | 0 | <1 | | | | |
| Silver | ppm | ASTM D5185m | >2 | <1 | <1 | | | | |
| Aluminum | ppm | ASTM D5185m | >20 | 1 | 0 | | | | |
| Lead | ppm | ASTM D5185m | >40 | 0 | <1 | | | | |
| Copper | ppm | ASTM D5185m | >330 | 8 | 15 | | | | |
| Tin | ppm | ASTM D5185m | >15 | <1 | 1 | | | | |
| Vanadium | ppm | ASTM D5185m | | 0 | 0 | | | | |
| Cadmium | ppm | ASTM D5185m | | 0 | 0 | | | | |
| ADDITIVES | | method | limit/base | current | history 1 | history 2 | | | |
| Boron | ppm | ASTM D5185m | 0 | 7 | 100 | | | | |
| Barium | ppm | ASTM D5185m | 0 | 0 | 0 | | | | |
| Molybdenum | ppm | ASTM D5185m | 60 | 59 | 13 | | | | |
| Manganese | ppm | ASTM D5185m | 0 | <1 | 1 | | | | |
| Magnesium | ppm | ASTM D5185m | 1010 | 855 | 182 | | | | |
| Calcium | ppm | ASTM D5185m | 1070 | 1194 | 2068 | | | | |
| Phosphorus | ppm | ASTM D5185m | 1150 | 1007 | 981 | | | | |
| Zinc | ppm | ASTM D5185m | 1270 | 1200 | 1279 | | | | |
| Sulfur | ppm | ASTM D5185m | 2060 | 2957 | 3923 | | | | |
| CONTAMINAN | TS | method | limit/base | current | history 1 | history 2 | | | |
| Silicon | ppm | ASTM D5185m | >25 | 4 | 7 | | | | |
| Sodium | ppm | ASTM D5185m | | 0 | 2 | | | | |
| Potassium | ppm | ASTM D5185m | >20 | 3 | 6 | | | | |
| INFRA-RED | | method | limit/base | current | history 1 | history 2 | | | |
| Soot % | % | *ASTM D7844 | >4 | 0.3 | 0.3 | | | | |
| Nitration | Abs/cm | *ASTM D7624 | >20 | 7.8 | 9.2 | | | | |
| Sulfation | Abs/.1mm | *ASTM D7415 | >30 | 19.8 | 22.2 | | | | |
| FLUID DEGRAI | OATION | method | limit/base | current | history 1 | history 2 | | | |
| Ovidation | Abs/.1mm | *ASTM D7414 | >25 | 15.6 | 17.9 | | | | |
| Oxidation | AUS/.1111111 | ASTIVI DI 414 | >25 | 15.0 | 17.5 | | | | |



OIL ANALYSIS REPORT

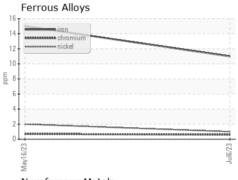


| VISUAL | | method | limit/base | current | history 1 | history 2 | |
|-------------------------|--------|---------|------------|---------|-----------|-----------|--|
| White Metal | scalar | *Visual | NONE | NONE | NONE | | |
| Yellow Metal | scalar | *Visual | NONE | NONE | NONE | | |
| Precipitate | scalar | *Visual | NONE | NONE | NONE | | |
| Silt | scalar | *Visual | NONE | NONE | NONE | | |
| Debris | scalar | *Visual | NONE | NONE | NONE | | |
| Sand/Dirt | scalar | *Visual | NONE | NONE | NONE | | |
| Appearance | scalar | *Visual | NORML | NORML | NORML | | |
| Odor | scalar | *Visual | NORML | NORML | NORML | | |
| Emulsified Water | scalar | *Visual | >0.2 | NEG | NEG | | |
| Free Water | scalar | *Visual | | NEG | NEG | | |
| FLUID PROPE | RTIFS | method | limit/base | current | history 1 | history 2 | |

13.5

12.0

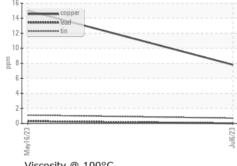
| Visc @ | 100°C |
|--------|-------|
| GRA | PHS |

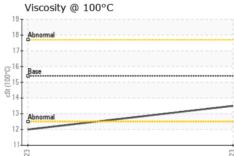


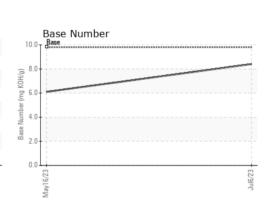
cSt

ASTM D445 15.4

| | | I١ | ı | ı | ı | -1 | ٠ | =1 | ı | (| J | u | 5 | ۱ | ı | = | LC | 11 | 5 | ۰ |
|---|---|----|---|---|---|----|---|----|---|---|---|---|---|---|---|---|----|----|---|---|
| 6 | Τ | 7 | | | | | | | | | | | | | | | | | | |











Certificate L2367

Laboratory Sample No. Lab Number Unique Number : 10551360 Test Package : FLEET

: GFL0087003 : 05895550

: WearCheck USA - 501 Madison Ave., Cary, NC 27513 Received Diagnosed

: 11 Jul 2023 Diagnostician : Wes Davis

: 12 Jul 2023

GFL Environmental - 408 - Brown City 4235 M-53

BROWN CITY, MI US 48416

Contact: WILLIAM DEOLA bdeola@gflenv.com

T: (810)238-2836

To discuss this sample report, contact Customer Service at 1-800-237-1369.

* - Denotes test methods that are outside of the ISO 17025 scope of accreditation. Statements of conformity to specifications are based on the simple acceptance decision rule (JCGM 106:2012)