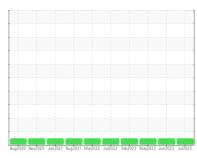


OIL ANALYSIS REPORT

Sample Rating Trend







Machine Id **426032-4029**

Component

Diesel Engine

PETRO CANADA DURON SHP 15W40 (--- LTR)

DIAGNOSIS

Recommendation

Resample at the next service interval to monitor.

All component wear rates are normal.

Contamination

There is no indication of any contamination in the oil.

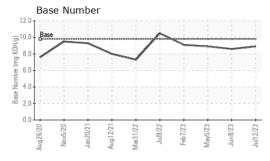
Fluid Condition

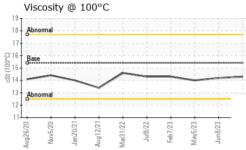
The BN result indicates that there is suitable alkalinity remaining in the oil. The condition of the oil is suitable for further service.

_TR)		Aug2020 Nov2	020 Jan2021 Aug2021 Mar2	022 Jul2022 Feb2023 May2023 Jun2	023 Jul2023	
SAMPLE INFOR	MATION	method	limit/base	current	history1	history2
Sample Number		Client Info		GFL0086614	GFL0074355	GFL0074316
Sample Date		Client Info		12 Jul 2023	08 Jun 2023	05 May 2023
Machine Age	hrs	Client Info		16062	33118	15747
Oil Age	hrs	Client Info		0	0	0
Oil Changed		Client Info		Changed	Not Changd	Not Changd
Sample Status				NORMAL	NORMAL	NORMAL
CONTAMINAT	ION	method	limit/base	current	history1	history2
Fuel		WC Method	>5	<1.0	<1.0	<1.0
Glycol		WC Method		NEG	NEG	NEG
WEAR METAL	S	method	limit/base	current	history1	history2
Iron	ppm	ASTM D5185m	>100	5	3	4
Chromium	ppm	ASTM D5185m	>20	<1	0	<1
Nickel	ppm	ASTM D5185m	>4	<1	<1	0
Titanium	ppm	ASTM D5185m		0	0	<1
Silver	ppm	ASTM D5185m	>3	0	0	0
Aluminum	ppm	ASTM D5185m	>20	1	0	0
Lead	ppm	ASTM D5185m	>40	0	0	0
Copper	ppm	ASTM D5185m	>330	<1	6	<1
Tin	ppm	ASTM D5185m	>15	0	0	<1
Vanadium	ppm	ASTM D5185m		0	0	<1
Cadmium	ppm	ASTM D5185m		0	0	0
ADDITIVES		method	limit/base	current	history1	history2
Boron	ppm	ASTM D5185m	0	3	4	8
Boron Barium	ppm ppm	ASTM D5185m ASTM D5185m		3	4	8
Barium	ppm	ASTM D5185m	0	0	2	0
Barium Molybdenum	ppm ppm	ASTM D5185m ASTM D5185m	0	0 61	2 64	0 64
Barium Molybdenum Manganese	ppm ppm	ASTM D5185m ASTM D5185m ASTM D5185m	0 60 0	0 61 <1	2 64 0	0 64 <1
Barium Molybdenum Manganese Magnesium	ppm ppm ppm ppm	ASTM D5185m ASTM D5185m ASTM D5185m ASTM D5185m	0 60 0 1010	0 61 <1 908	2 64 0 918	0 64 <1 1034
Barium Molybdenum Manganese Magnesium Calcium	ppm ppm ppm ppm	ASTM D5185m ASTM D5185m ASTM D5185m ASTM D5185m ASTM D5185m	0 60 0 1010 1070	0 61 <1 908 1075	2 64 0 918 1075	0 64 <1 1034 1178
Barium Molybdenum Manganese Magnesium Calcium Phosphorus	ppm ppm ppm ppm ppm	ASTM D5185m ASTM D5185m ASTM D5185m ASTM D5185m ASTM D5185m ASTM D5185m	0 60 0 1010 1070 1150	0 61 <1 908 1075 1011	2 64 0 918 1075 1040	0 64 <1 1034 1178 1072
Barium Molybdenum Manganese Magnesium Calcium Phosphorus Zinc	ppm ppm ppm ppm ppm ppm ppm	ASTM D5185m ASTM D5185m ASTM D5185m ASTM D5185m ASTM D5185m ASTM D5185m ASTM D5185m	0 60 0 1010 1070 1150 1270	0 61 <1 908 1075 1011 1205	2 64 0 918 1075 1040 1252	0 64 <1 1034 1178 1072 1315
Barium Molybdenum Manganese Magnesium Calcium Phosphorus Zinc Sulfur	ppm ppm ppm ppm ppm ppm ppm	ASTM D5185m ASTM D5185m ASTM D5185m ASTM D5185m ASTM D5185m ASTM D5185m ASTM D5185m ASTM D5185m	0 60 0 1010 1070 1150 1270 2060	0 61 <1 908 1075 1011 1205 3184	2 64 0 918 1075 1040 1252 3550	0 64 <1 1034 1178 1072 1315 3560
Barium Molybdenum Manganese Magnesium Calcium Phosphorus Zinc Sulfur CONTAMINAN Silicon Sodium	ppm ppm ppm ppm ppm ppm ppm ppm	ASTM D5185m ASTM D5185m ASTM D5185m ASTM D5185m ASTM D5185m ASTM D5185m ASTM D5185m ASTM D5185m ASTM D5185m	0 60 0 1010 1070 1150 1270 2060	0 61 <1 908 1075 1011 1205 3184	2 64 0 918 1075 1040 1252 3550 history1	0 64 <1 1034 1178 1072 1315 3560 history2
Barium Molybdenum Manganese Magnesium Calcium Phosphorus Zinc Sulfur CONTAMINAN Silicon	ppm ppm ppm ppm ppm ppm ppm ppm	ASTM D5185m	0 60 0 1010 1070 1150 1270 2060	0 61 <1 908 1075 1011 1205 3184 current	2 64 0 918 1075 1040 1252 3550 history1	0 64 <1 1034 1178 1072 1315 3560 history2
Barium Molybdenum Manganese Magnesium Calcium Phosphorus Zinc Sulfur CONTAMINAN Silicon Sodium	ppm	ASTM D5185m	0 60 0 1010 1070 1150 1270 2060 limit/base	0 61 <1 908 1075 1011 1205 3184 current 3	2 64 0 918 1075 1040 1252 3550 history1	0 64 <1 1034 1178 1072 1315 3560 history2 4
Barium Molybdenum Manganese Magnesium Calcium Phosphorus Zinc Sulfur CONTAMINAN Silicon Sodium Potassium	ppm	ASTM D5185m	0 60 0 1010 1070 1150 1270 2060 limit/base >25	0 61 <1 908 1075 1011 1205 3184 current 3 0	2 64 0 918 1075 1040 1252 3550 history1 3 0 2	0 64 <1 1034 1178 1072 1315 3560 history2 4 1
Barium Molybdenum Manganese Magnesium Calcium Phosphorus Zinc Sulfur CONTAMINAN Silicon Sodium Potassium INFRA-RED	ppm	ASTM D5185m MEthod ASTM D5185m ASTM D5185m ASTM D5185m ASTM D5185m ASTM D5185m ASTM D5185m	0 60 0 1010 1070 1150 1270 2060 limit/base >25 >20 limit/base	0 61 <1 908 1075 1011 1205 3184 current 3 0 2	2 64 0 918 1075 1040 1252 3550 history1 3 0 2	0 64 <1 1034 1178 1072 1315 3560 history2 4 1 <1
Barium Molybdenum Manganese Magnesium Calcium Phosphorus Zinc Sulfur CONTAMINAN Silicon Sodium Potassium INFRA-RED Soot %	ppm	ASTM D5185m method ASTM D5185m ASTM D5185m ASTM D5185m ASTM D5185m ASTM D5185m ASTM D5185m	0 60 0 1010 1070 1150 1270 2060 limit/base >25 >20 limit/base	0 61 <1 908 1075 1011 1205 3184 current 3 0 2	2 64 0 918 1075 1040 1252 3550 history1 3 0 2 history1 0.2	0 64 <1 1034 1178 1072 1315 3560 history2 4 1 <1 history2 0.3
Barium Molybdenum Manganese Magnesium Calcium Phosphorus Zinc Sulfur CONTAMINAN Silicon Sodium Potassium INFRA-RED Soot % Nitration	ppm	ASTM D5185m MEthod ASTM D5185m ASTM D5185m ASTM D5185m ASTM D5185m ASTM D5185m ASTM D5185m ASTM D5185m ASTM D5185m ASTM D5185m ASTM D5185m ASTM D76185m ASTM D76185m ASTM D76185m ASTM D76185m	0 60 0 1010 1070 1150 1270 2060 limit/base >25 >20 limit/base	0 61 <1 908 1075 1011 1205 3184 current 3 0 2 current 0.2 6.2	2 64 0 918 1075 1040 1252 3550 history1 3 0 2 history1 0.2 5.7	0 64 <1 1034 1178 1072 1315 3560 history2 4 1 <1 history2 0.3 6.8
Barium Molybdenum Manganese Magnesium Calcium Phosphorus Zinc Sulfur CONTAMINAN Silicon Sodium Potassium INFRA-RED Soot % Nitration Sulfation	ppm	ASTM D5185m MEthod ASTM D5185m ASTM D5185m ASTM D5185m ASTM D5185m ASTM D5185m ASTM D5185m ASTM D5185m ASTM D5185m ASTM D5185m ASTM D5185m ASTM D76185m ASTM D76185m ASTM D76185m ASTM D76185m	0 60 0 1010 1070 1150 1270 2060 limit/base >25 >20 limit/base >3 >20 >30	0 61 <1 908 1075 1011 1205 3184 current 3 0 2 current 0.2 6.2 18.3	2 64 0 918 1075 1040 1252 3550 history1 3 0 2 history1 0.2 5.7 18.8	0 64 <1 1034 1178 1072 1315 3560 history2 4 1 <1 history2 0.3 6.8 18.5



OIL ANALYSIS REPORT

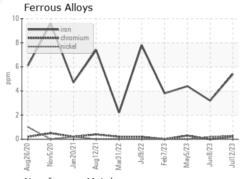


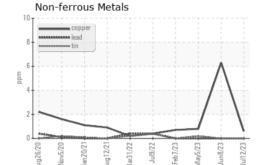


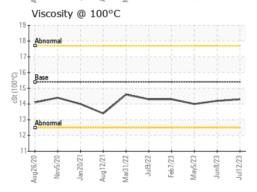
VISUAL		method	limit/base	current	history1	history2
White Metal	scalar	*Visual	NONE	NONE	NONE	NONE
Yellow Metal	scalar	*Visual	NONE	NONE	NONE	NONE
Precipitate	scalar	*Visual	NONE	NONE	NONE	NONE
Silt	scalar	*Visual	NONE	NONE	NONE	NONE
Debris	scalar	*Visual	NONE	NONE	NONE	NONE
Sand/Dirt	scalar	*Visual	NONE	NONE	NONE	NONE
Appearance	scalar	*Visual	NORML	NORML	NORML	NORML
Odor	scalar	*Visual	NORML	NORML	NORML	NORML
Emulsified Water	scalar	*Visual	>0.2	NEG	NEG	NEG
Free Water	scalar	*Visual		NEG	NEG	NEG

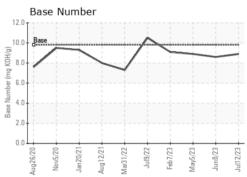
FLUID PROPE	RTIES	method				history2
Visc @ 100°C	cSt	ASTM D445	15.4	14.3	14.2	14.0

GRAPHS













Certificate L2367

Laboratory Sample No. Lab Number **Unique Number** Test Package : FLEET

: GFL0086614 : 05899648 : 10561004

To discuss this sample report, contact Customer Service at 1-800-237-1369.

: WearCheck USA - 501 Madison Ave., Cary, NC 27513 Received : 17 Jul 2023 Diagnosed : 18 Jul 2023 Diagnostician : Wes Davis

GFL Environmental - 654 - Richmond Hauling

11800 Lewis Road Chester, VA US 23831

Contact: Steven Palmore

spalmore@gflenv.com T:

* - Denotes test methods that are outside of the ISO 17025 scope of accreditation. Statements of conformity to specifications are based on the simple acceptance decision rule (JCGM 106:2012)

F: