

# **OIL ANALYSIS REPORT**

#### Sample Rating Trend

# NORMAL

## Machine Id 10645C

Component Natural Gas Engine

Fluid PETRO CANADA DURON GEO LD 15W40 (36 QTS)

### DIAGNOSIS

#### Recommendation

Resample at the next service interval to monitor.

#### Wear

All component wear rates are normal.

#### Contamination

There is no indication of any contamination in the oil.

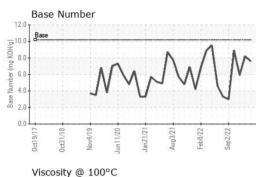
### Fluid Condition

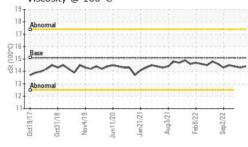
The BN result indicates that there is suitable alkalinity remaining in the oil. The condition of the oil is suitable for further service.

(36 QTS)	2017 0x2018 Nex2019 Jun2020 Jun2021 Fee2022 Sup2022								
SAMPLE INFORI	MATION	method	limit/base	current	history1	history2			
Sample Number Sample Date		Client Info Client Info		GFL0087797 17 Jul 2023	GFL0082211	GFL0073836			
Machine Age	hrs	Client Info		18721	12 May 2023 18252	26 Apr 2023 18162			
Oil Age	hrs	Client Info		559	90	2115			
Oil Changed	1113	Client Info		Not Changd	Not Changd	Changed			
Sample Status				NORMAL	NORMAL	NORMAL			
WEAR METAL	S	method	limit/base	current	history1	history2			
Iron	ppm	ASTM D5185m	>50	8	5	10			
Chromium	ppm	ASTM D5185m	>4	1	<1	2			
Nickel	ppm	ASTM D5185m	>2	0	<1	<1			
Titanium	ppm	ASTM D5185m		0	0	0			
Silver	ppm	ASTM D5185m	>3	0	0	0			
Aluminum	ppm	ASTM D5185m	>9	2	<1	2			
Lead	ppm	ASTM D5185m	>30	0	0	0			
Copper	ppm	ASTM D5185m	>35	0	<1	<1			
Tin	ppm	ASTM D5185m	>4	0	<1	0			
Vanadium	ppm	ASTM D5185m		0	0	0			
Cadmium	ppm	ASTM D5185m		0	0	0			
ADDITIVES		method	limit/base	current	history1	history2			
Boron	ppm	ASTM D5185m	50	33	37	0			
Barium	ppm	ASTM D5185m	5	0	0	0			
Molybdenum	ppm	ASTM D5185m	50	55	52	51			
Manganese	ppm	ASTM D5185m	0	<1	<1	1			
Magnesium	ppm	ASTM D5185m	560	626	589	595			
Calcium	ppm	ASTM D5185m	1510	1758	1560	1696			
Phosphorus	ppm	ASTM D5185m	780	866	780	784			
Zinc	ppm	ASTM D5185m	870	1049	956	1021			
Sulfur	ppm	ASTM D5185m	2040	3180	3040	3261			
CONTAMINAN	TS	method	limit/base	current	history1	history2			
Silicon	ppm	ASTM D5185m	>+100	8	5	0			
Sodium	ppm	ASTM D5185m		4	4	4			
Potassium	ppm	ASTM D5185m	>20	0	<1	<1			
INFRA-RED		method	limit/base	current	history1	history2			
Soot %	%	*ASTM D7844		0	0	0			
Nitration	Abs/cm	*ASTM D7624	>20	7.9	7.3	10.0			
Sulfation	Abs/.1mm	*ASTM D7415	>30	19.1	18.9	19.9			
FLUID DEGRAD	DATION	method	limit/base	current	history1	history2			
Oxidation	Abs/.1mm	*ASTM D7414	>25	16.0	16.0	16.9			
Base Number (BN)	mg KOH/g	ASTM D2896	10.2	7.6	8.2	5.9			

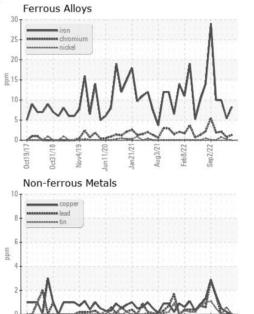


# **OIL ANALYSIS REPORT**

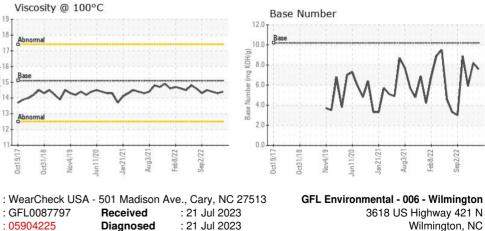




VISUAL		method	limit/base	current	history1	history2
White Metal	scalar	*Visual	NONE	NONE	NONE	NONE
Yellow Metal	scalar	*Visual	NONE	NONE	NONE	NONE
Precipitate	scalar	*Visual	NONE	NONE	NONE	NONE
Silt	scalar	*Visual	NONE	NONE	NONE	NONE
Debris	scalar	*Visual	NONE	NONE	NONE	NONE
Sand/Dirt	scalar	*Visual	NONE	NONE	NONE	NONE
Appearance	scalar	*Visual	NORML	NORML	NORML	NORML
Odor	scalar	*Visual	NORML	NORML	NORML	NORML
Emulsified Water	scalar	*Visual	>0.1	NEG	NEG	NEG
Free Water	scalar	*Visual		NEG	NEG	NEG
FLUID PROPE	RTIES	method	limit/base	current	history1	history2
Visc @ 100°C	cSt	ASTM D445	15.1	14.4	14.3	14.4
GRAPHS						



Inu





Test Package : FLEET Certificate L2367 To discuss this sample report, contact Customer Service at 1-800-237-1369. \* - Denotes test methods that are outside of the ISO 17025 scope of accreditation. Statements of conformity to specifications are based on the simple acceptance decision rule (JCGM 106:2012)

Diagnostician : Wes Davis

Oct19

B

0ct19/17

19

18

17

(0.001) 15

53 14

13 Abnom

12 11

Laboratory

Sample No.

Lab Number

Unique Number : 10565581

Page 2 of 2