

OIL ANALYSIS REPORT

Sample Rating Trend

NORMAL



Component

Diesel Engine

PETRO CANADA DURON SHP 15W40 (7 GAL)

DIAGNOSIS

Recommendation

No corrective action is recommended at this time. Resample at the next service interval to monitor.

Wear

All component wear rates are normal.

Contamination

Fuel content negligible. There is no indication of any contamination in the oil.

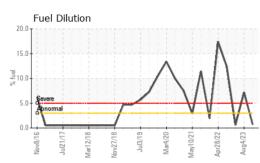
Fluid Condition

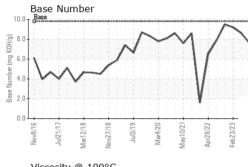
The BN result indicates that there is suitable alkalinity remaining in the oil. The condition of the oil is suitable for further service.

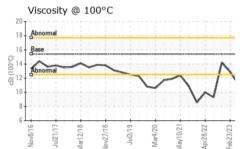
-		w2016 Jul201		2019 Mar2020 May2021 Apr2022		
SAMPLE INFORM	IATION	method	limit/base	current	history1	history2
Sample Number		Client Info		GFL0086275	GFL0086226	GFL0057596
Sample Date		Client Info		17 Aug 2023	04 Aug 2023	23 Feb 2023
Machine Age	hrs	Client Info		0	33119	32512
Oil Age	hrs	Client Info		0	33119	32706
Oil Changed		Client Info		N/A	Not Changd	Not Changd
Sample Status				NORMAL	SEVERE	NORMAL
CONTAMINATI	ON	method	limit/base	current	history1	history2
Glycol		WC Method		NEG	NEG	NEG
WEAR METALS	6	method	limit/base	current	history1	history2
Iron	ppm	ASTM D5185m	>120	22	37	13
Chromium	ppm	ASTM D5185m	>20	1	<1	<1
Nickel	ppm	ASTM D5185m	>5	0	<1	0
Titanium	ppm	ASTM D5185m	>2	<1	0	0
Silver	ppm	ASTM D5185m	>2	<1	0	0
Aluminum	ppm	ASTM D5185m	>20	2	1	<1
Lead	ppm	ASTM D5185m	>40	<1	<1	1
Copper	ppm	ASTM D5185m	>330	1	5	6
Tin	ppm	ASTM D5185m	>15	<1	<1	<1
Vanadium	ppm	ASTM D5185m		<1	<1	0
Cadmium	ppm	ASTM D5185m		0	0	0
ADDITIVES		method	limit/base	current	history1	history2
Boron	ppm	ASTM D5185m	0	19	40	114
Barium	ppm	ASTM D5185m	0	0	0	0
Molybdenum	ppm	ASTM D5185m	60	65	63	44
Manganese	ppm	ASTM D5185m	0	<1	<1	<1
Magnesium	ppm	ASTM D5185m	1010	836	778	270
Calcium	ppm	ASTM D5185m	1070	1090	1142	1995
Phosphorus	ppm	ASTM D5185m	1150	925	954	1010
Zinc	ppm	ASTM D5185m	1270	1133	1146	1271
Sulfur	ppm	ASTM D5185m	2060	3224	3428	3786
CONTAMINAN	ΓS	method	limit/base	current	history1	history2
Silicon	ppm	ASTM D5185m	>25	4	4	6
Sodium	ppm	ASTM D5185m		6	2	2
Potassium	ppm	ASTM D5185m	>20	<1	<1	2
Fuel	%	ASTM D3524	>3.0	0.7	7.2	<1.0
INFRA-RED		method	limit/base	current	history1	history2
Soot %	%	*ASTM D7844	>4	0.8	0.9	0.4
Nitration	Abs/cm	*ASTM D7624	>20	7.3	6.2	5.6
Sulfation	Abs/.1mm	*ASTM D7415		19.0	17.8	18.4
FLUID DEGRAD	ATION	method	limit/base	current	history1	history2
I LOID DEGINAD						
Oxidation	Abs/.1mm	*ASTM D7414	>25	13.4	11.5	13.1



OIL ANALYSIS REPORT

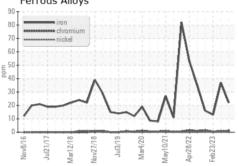


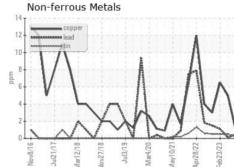


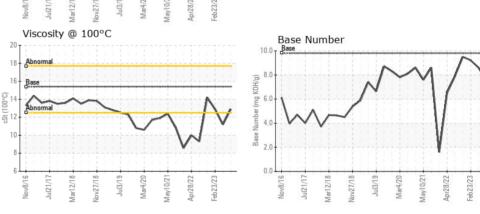


VISUAL		method	limit/base	current	history1	history2
White Metal	scalar	*Visual	NONE	NONE	NONE	NONE
Yellow Metal	scalar	*Visual	NONE	NONE	NONE	NONE
Precipitate	scalar	*Visual	NONE	NONE	NONE	NONE
Silt	scalar	*Visual	NONE	NONE	NONE	NONE
Debris	scalar	*Visual	NONE	NONE	NONE	NONE
Sand/Dirt	scalar	*Visual	NONE	NONE	NONE	NONE
Appearance	scalar	*Visual	NORML	NORML	NORML	NORML
Odor	scalar	*Visual	NORML	NORML	NORML	NORML
Emulsified Water	scalar	*Visual	>0.2	NEG	NEG	NEG
Free Water	scalar	*Visual		NEG	NEG	NEG
FLUID PROPE	RTIES	method	limit/base	current	history1	history2
Visc @ 100°C	cSt	ASTM D445	15.4	12.9	1 1.2	12.9
GRAPHS						

Ferrous Alloys







GFL Environmental - 009 - Fairburn Laboratory : WearCheck USA - 501 Madison Ave., Cary, NC 27513 Sample No. : GFL0086275 Received : 18 Aug 2023 6905 Roosevelt Hwy Lab Number : 05928034 Diagnosed : 21 Aug 2023 : 10607981 Unique Number Diagnostician : Wes Davis Test Package : FLEET (Additional Tests: PercentFuel) Certificate L2367 To discuss this sample report, contact Customer Service at 1-800-237-1369. * - Denotes test methods that are outside of the ISO 17025 scope of accreditation.

Statements of conformity to specifications are based on the simple acceptance decision rule (JCGM 106:2012)