

OIL ANALYSIS REPORT

Area Irvington Machine Id Unit 02 DB060102E

Component Natural Gas Engine

PETRO CANADA DURON MONOGRADE HD 40W (250 GAL)

DIAGNOSIS

Recommendation

We advise that you check the fuel injection system. Resample at the next service interval to monitor. (Customer Sample Comment: Top Up Amount: 6 GAL)

Wear

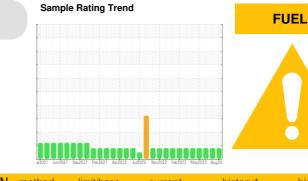
All component wear rates are normal.

Contamination

There is a moderate amount of fuel present in the oil.

Fluid Condition

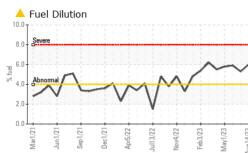
The BN result indicates that there is suitable alkalinity remaining in the oil. Fuel is present in the oil and is lowering the viscosity. The AN level is acceptable for this fluid.

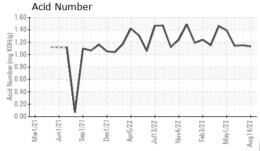


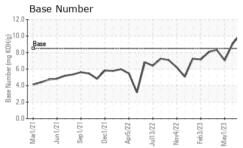
SAMPLE INFORI	MATION	method	limit/base	current	history1	history2
Sample Number		Client Info		PCA0082298	PCA0082300	PCA0082296
Sample Date		Client Info		14 Aug 2023	11 Jul 2023	09 Jun 2023
Machine Age	hrs	Client Info		24249	23881	23574
Oil Age	hrs	Client Info		15821	15453	15146
Oil Changed		Client Info		Oil Added	Oil Added	Oil Added
Sample Status				ABNORMAL	ABNORMAL	ABNORMAL
WEAR METAL	S	method	limit/base	current	history1	history2
Iron	ppm	ASTM D5185m	>50	12	12	10
Chromium	ppm	ASTM D5185m	>4	<1	<1	0
Nickel	ppm	ASTM D5185m	>2	0	0	0
Titanium	ppm	ASTM D5185m		0	<1	0
Silver	ppm	ASTM D5185m	>3	0	0	0
Aluminum	ppm	ASTM D5185m	>9	0	3	<1
Lead	ppm	ASTM D5185m	>30	9	11	11
Copper	ppm	ASTM D5185m	>35	11	11	10
Tin	ppm	ASTM D5185m	>4	2	2	2
Vanadium	ppm	ASTM D5185m		0	0	0
Cadmium	ppm	ASTM D5185m		0	0	0
ADDITIVES		method	limit/base	current	history1	history2
Boron	ppm	ASTM D5185m		17	21	19
Barium	ppm	ASTM D5185m		0	0	0
Molybdenum	ppm	ASTM D5185m		3	5	4
Manganese	ppm	ASTM D5185m		<1	<1	0
Magnesium	ppm	ASTM D5185m		729	735	747
Calcium	ppm	ASTM D5185m		1107	1174	1178
Phosphorus	ppm	ASTM D5185m		815	868	855
Zinc	ppm	ASTM D5185m		1040	1124	1121
Sulfur	ppm	ASTM D5185m		2258	2262	2450
CONTAMINAN	TS	method	limit/base	current	history1	history2
Silicon	ppm	ASTM D5185m	>+100	2	4	1
Sodium	ppm	ASTM D5185m		6	4	7
Potassium	ppm	ASTM D5185m	>20	0	2	<1
Fuel	%	ASTM D3524	>4.0	▲ 6.0	▲ 5.3	▲ 5.9
INFRA-RED		method	limit/base	current	history1	history2
Soot %	%	*ASTM D7844		0.1	0.1	0.1
Nitration	Abs/cm	*ASTM D7624	>20	6.6	7.1	6.8
Sulfation	Abs/.1mm	*ASTM D7415	>30	16.1	17.0	16.9
FLUID DEGRA	DATION	method	limit/base	current	history1	history2
Oxidation	Abs/.1mm	*ASTM D7414	>25	10.2	10.8	10.6
Acid Number (AN)	mg KOH/g	ASTM D8045		1.13	1.15	1.14
Base Number (BN)	mg KOH/g	ASTM D2896	8.5	11.88	10.24	9.07

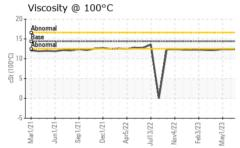


OIL ANALYSIS REPORT





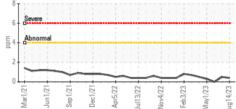


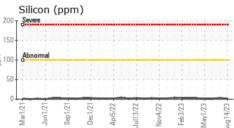


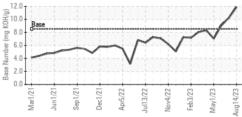
	VISUAL		method	limit/base	current	history1	history2	
	White Metal	scalar	*Visual	NONE	NONE	NONE	LIGHT	
	Yellow Metal		*Visual	NONE	NONE	NONE	NONE	
Precipitate		scalar scalar	*Visual	NONE	NONE	NONE	NONE	
Silt		scalar	*Visual	NONE	NONE	NONE	NONE	
Debris		scalar	*Visual	NONE	NONE	LIGHT	NONE	
Sand/Dirt		scalar	*Visual	NONE	NONE	NONE	NONE	
		scalar	*Visual	NORML	NORML	NORML	NORML	
Profile Parallel Para		scalar	*Visual	NORML	NORML	NORML	NORML	
Emulsified Water		scalar	*Visual	>0.1	NEG	NEG	NEG	
Free Water		scalar	*Visual	20.1	NEG	NEG	NEG	
M	FLUID PROPE	RTIES	method	limit/base	current	history1	history2	
	Visc @ 100°C		ASTM D445	14.4	12.3	12.4	12.4	
	GRAPHS							
	Iron (ppm)			6	Lead (ppm)			
23 23 23	Severe			5	0			
Feb3/23 May1/23	60			4				
A N	40 Abnormal			<u></u> a3				
	20			2				
	0	\sim		1	0		~~~	
1	Mar1/21 Jun1/21 Sep1/21	Apr5/22 Jul13/22	Nov4/22 Feb3/23 May1/23	Aug14/23	Mar1/21 Jun1/21 Sep1/21	Dec1/21 Apr5/22 Jul13/22	Nov4/22 Feb3/23 May1/23 Aug14/23	
\sim		Ap Juli	Nov Fet	Aug		~ ~	Non Fel Mar Aug	
V	Aluminum (ppm)				Chromium (ppm)		
	Sman				S			
Feb3/23	a 10 - Abnormal			und und	4 - Abnormal			
Feb 3/23 May 1/23	5				2			
	0		\sim		0			
	Mar1/21 Jun1/21 Sep1/21 Dec1/21	Apr5/22 Jul13/22	Nov4/22 Feb3/23 May1/23	Aug14/23	Mar1/21 Jun1/21 Sep1/21	Dec1/21 Apr5/22 Jul13/22	Nov4/22 Feb3/23 May1/23 Aug14/23	
	≥ ¬ ∞ □ Copper (ppm)	A UL	ž ř ž	Aug	≥ ¬ ∞ Silicon (ppm	,	M. F.	
	⁸⁰ Severe			20)	****	
	60			15	0			
	40 - Abnormal			톱 10	Abnormal			
		1111						
23	20	~~~~		5	U			
Feb3/23		2 2	/22+ /23+	/23		121	/22 /23 /23	
	Mar1/21 Jun1/21 Sep1/21 Dec1/21	Apr5/22 Jul13/22	Nov4/22 Feb3/23 May1/23	Aug14/23	Mar1/21 Jun1/21 Sep1/21	Dec1/21 Apr5/22 Jul13/22	Nov4/22 Feb3/23 May1/23 Aug14/23	
	Viscosity @ 100°C			Base Number				
	Abnormal 15 Pase Pubnormal			(0) HO X Bu HO	0 Base			
10000	10-	1		B 8.	0 - 9	\sim		
1000U	5	- V		10 6. 10 10 10		\sim	V	
	0	V		N 92 2.	0	H		
	-5				0		+ + + + +	
	Mar1/21 Jun1/21 Sep1/21 Dec1/21	Apr5/22 Jul13/22	Nov4/22 Feb3/23 May1/23	Aug14/23	Mar1/21 Jun1/21 Sep1/21	Dec1/21 Apr5/22 Jul13/22	Nov4/22 - Feb3/23 - May1/23 - Aug14/23 -	
		,				,		
Laboratory	: WearCheck USA - 5				3 M a		am LP - Omaha	
Sample No.		Received		Aug 2023		9405 E	Bennington Road	
Lab Number Unique Number		Diagnos Diagnost		Aug 2023 n Baldridge			Omaha, NE US 68122	
Test Package	: MOB 2 (Additional]					Con	tact: Zach Jones	
	contact Customer Servi						magellanlp.com	

To discuss this sample report, contact Customer Service at 1-800-237-1369. * - Denotes test methods that are outside of the ISO 17025 scope of accreditation.

Statements of conformity to specifications are based on the simple acceptance decision rule (JCGM 106:2012)







zach.jones@magellanlp.com T: F:

Certificate L2367