

## **OIL ANALYSIS REPORT**

### Sample Rating Trend





Machine Id **726056** Component **Diesel Engine** 

PETRO CANADA DURON SHP 15W40 (--- GAL)

# DIAGNOSIS

### Recommendation

Resample at the next service interval to monitor.

All component wear rates are normal.

### Contamination

There is no indication of any contamination in the

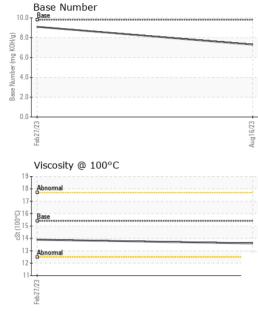
### **Fluid Condition**

The BN result indicates that there is suitable alkalinity remaining in the oil. The condition of the oil is suitable for further service.

N SHP 15W40 (	- GAL)		Feb 2023	Aug2023		
SAMPLE INFORI	MATION	method	limit/base	current	history1	history2
Sample Number		Client Info		GFL0085628	GFL0076873	
Sample Date		Client Info		16 Aug 2023	27 Feb 2023	
Machine Age	hrs	Client Info		13780	13358	
Oil Age	hrs	Client Info		422	0	
Oil Changed		Client Info		Changed	Changed	
Sample Status				NORMAL	NORMAL	
CONTAMINAT	ION	method	limit/base	current	history1	history2
Fuel		WC Method	>3.0	<1.0	<1.0	
Glycol		WC Method		NEG	NEG	
WEAR METAL	S	method	limit/base	current	history1	history2
Iron	ppm	ASTM D5185m	>120	24	8	
Chromium	ppm	ASTM D5185m	>20	<1	<1	
Nickel	ppm	ASTM D5185m	>5	5	0	
Titanium	ppm	ASTM D5185m	>2	<1	<1	
Silver	ppm	ASTM D5185m	>2	0	0	
Aluminum	ppm	ASTM D5185m	>20	3	2	
Lead	ppm	ASTM D5185m	>40	<1	<1	
Copper	ppm	ASTM D5185m	>330	3	<1	
Tin	ppm	ASTM D5185m	>15	<1	<1	
Vanadium	ppm	ASTM D5185m		<1	0	
Cadmium	ppm	ASTM D5185m		0	0	
ADDITIVES		method	limit/base	current	history1	history2
ADDITIVES Boron	ppm		limit/base	current	history1	history2
	ppm					history2
Boron		ASTM D5185m	0	6	10	
Boron Barium	ppm	ASTM D5185m ASTM D5185m	0	6 0	10	
Boron Barium Molybdenum	ppm	ASTM D5185m ASTM D5185m ASTM D5185m	0 0 60 0 1010	6 0 61	10 0 59	
Boron Barium Molybdenum Manganese	ppm ppm	ASTM D5185m ASTM D5185m ASTM D5185m ASTM D5185m	0 0 60 0	6 0 61 <1	10 0 59 <1	
Boron Barium Molybdenum Manganese Magnesium	ppm ppm ppm	ASTM D5185m ASTM D5185m ASTM D5185m ASTM D5185m ASTM D5185m	0 0 60 0 1010	6 0 61 <1 919 1186 1019	10 0 59 <1 934 1123 1002	
Boron Barium Molybdenum Manganese Magnesium Calcium Phosphorus Zinc	ppm ppm ppm ppm	ASTM D5185m ASTM D5185m ASTM D5185m ASTM D5185m ASTM D5185m ASTM D5185m ASTM D5185m ASTM D5185m	0 0 60 0 1010 1070	6 0 61 <1 919 1186	10 0 59 <1 934 1123 1002 1241	
Boron Barium Molybdenum Manganese Magnesium Calcium Phosphorus Zinc Sulfur	ppm ppm ppm ppm ppm ppm ppm	ASTM D5185m ASTM D5185m ASTM D5185m ASTM D5185m ASTM D5185m ASTM D5185m ASTM D5185m	0 0 60 0 1010 1070 1150	6 0 61 <1 919 1186 1019	10 0 59 <1 934 1123 1002	   
Boron Barium Molybdenum Manganese Magnesium Calcium Phosphorus Zinc Sulfur CONTAMINAN	ppm ppm ppm ppm ppm ppm ppm	ASTM D5185m ASTM D5185m ASTM D5185m ASTM D5185m ASTM D5185m ASTM D5185m ASTM D5185m ASTM D5185m	0 0 60 0 1010 1070 1150 1270	6 0 61 <1 919 1186 1019	10 0 59 <1 934 1123 1002 1241	  
Boron Barium Molybdenum Manganese Magnesium Calcium Phosphorus Zinc Sulfur CONTAMINAN Silicon	ppm ppm ppm ppm ppm ppm ppm	ASTM D5185m	0 0 60 0 1010 1070 1150 1270 2060	6 0 61 <1 919 1186 1019 1234 3563	10 0 59 <1 934 1123 1002 1241 3844	   
Boron Barium Molybdenum Manganese Magnesium Calcium Phosphorus Zinc Sulfur CONTAMINAN Silicon Sodium	ppm ppm ppm ppm ppm ppm ppm ppm	ASTM D5185m	0 0 60 0 1010 1070 1150 1270 2060	6 0 61 <1 919 1186 1019 1234 3563	10 0 59 <1 934 1123 1002 1241 3844 history1	     history2
Boron Barium Molybdenum Manganese Magnesium Calcium Phosphorus Zinc Sulfur CONTAMINAN Silicon	ppm ppm ppm ppm ppm ppm ppm ppm ppm ppm	ASTM D5185m	0 0 60 0 1010 1070 1150 1270 2060	6 0 61 <1 919 1186 1019 1234 3563 current	10 0 59 <1 934 1123 1002 1241 3844 history1	     history2
Boron Barium Molybdenum Manganese Magnesium Calcium Phosphorus Zinc Sulfur CONTAMINAN Silicon Sodium	ppm ppm ppm ppm ppm ppm ppm ppm ppm ppm	ASTM D5185m	0 0 60 0 1010 1070 1150 1270 2060 limit/base	6 0 61 <1 919 1186 1019 1234 3563 current 4	10 0 59 <1 934 1123 1002 1241 3844 history1 4	history2
Boron Barium Molybdenum Manganese Magnesium Calcium Phosphorus Zinc Sulfur CONTAMINAN Silicon Sodium Potassium	ppm ppm ppm ppm ppm ppm ppm ppm ppm ppm	ASTM D5185m	0 0 60 0 1010 1070 1150 1270 2060 limit/base >25	6 0 61 <1 919 1186 1019 1234 3563 current 4 11	10 0 59 <1 934 1123 1002 1241 3844 history1 4 5 <1	history2
Boron Barium Molybdenum Manganese Magnesium Calcium Phosphorus Zinc Sulfur CONTAMINAN Silicon Sodium Potassium INFRA-RED	ppm ppm ppm ppm ppm ppm ppm ppm ppm ppm	ASTM D5185m	0 0 60 0 1010 1070 1150 1270 2060 limit/base >25	6 0 61 <1 919 1186 1019 1234 3563 current 4 11 0	10 0 59 <1 934 1123 1002 1241 3844 history1 4 5 <1	history2 history2
Boron Barium Molybdenum Manganese Magnesium Calcium Phosphorus Zinc Sulfur CONTAMINAN Silicon Sodium Potassium INFRA-RED Soot %	ppm	ASTM D5185m  Method  *ASTM D5185m ASTM D5185m ASTM D5185m ASTM D5185m ASTM D5185m ASTM D5185m ASTM D5185m	0 0 60 0 1010 1070 1150 1270 2060 limit/base >25 >20	6 0 61 <1 919 1186 1019 1234 3563 current 4 11 0 current	10 0 59 <1 934 1123 1002 1241 3844 history1 4 5 <1 history1 0.5	history2 history2
Boron Barium Molybdenum Manganese Magnesium Calcium Phosphorus Zinc Sulfur CONTAMINAN Silicon Sodium Potassium INFRA-RED Soot % Nitration	ppm	ASTM D5185m  Method  *ASTM D5185m ASTM D7844  *ASTM D7624  *ASTM D76145	0 0 60 0 1010 1150 1270 2060 limit/base >25 >20 limit/base	6 0 61 <1 919 1186 1019 1234 3563  current 4 11 0  current 1 8.2	10 0 59 <1 934 1123 1002 1241 3844 history1 4 5 <1 history1 0.5 6.9	history2 history2
Boron Barium Molybdenum Manganese Magnesium Calcium Phosphorus Zinc Sulfur CONTAMINAN Silicon Sodium Potassium INFRA-RED Soot % Nitration Sulfation	ppm	ASTM D5185m  Method  *ASTM D5185m ASTM D7844  *ASTM D7624  *ASTM D76145	0 0 0 0 1010 1070 1150 1270 2060 limit/base >25 >20 limit/base >4 >20 >30	6 0 61 <1 919 1186 1019 1234 3563 current 4 11 0 current 1 8.2 19.5	10 0 59 <1 934 1123 1002 1241 3844 history1 4 5 <1 history1 0.5 6.9 18.4	history2 history2



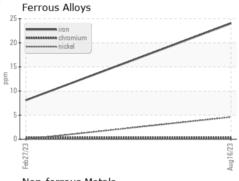
## **OIL ANALYSIS REPORT**

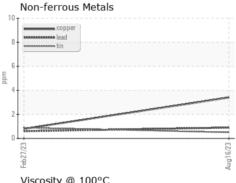


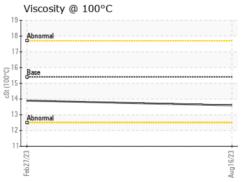
VISUAL		method	limit/base	current	history1	history2
White Metal	scalar	*Visual	NONE	NONE	NONE	
Yellow Metal	scalar	*Visual	NONE	NONE	NONE	
Precipitate	scalar	*Visual	NONE	NONE	NONE	
Silt	scalar	*Visual	NONE	NONE	NONE	
Debris	scalar	*Visual	NONE	NONE	NONE	
Sand/Dirt	scalar	*Visual	NONE	NONE	NONE	
Appearance	scalar	*Visual	NORML	NORML	NORML	
Odor	scalar	*Visual	NORML	NORML	NORML	
<b>Emulsified Water</b>	scalar	*Visual	>0.2	NEG	NEG	
Free Water	scalar	*Visual		NEG	NEG	

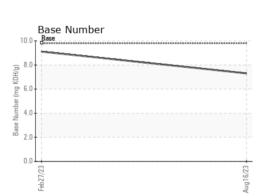
FLUID PROPI	EHILO	method			riistory i	History2
Visc @ 100°C	cSt	ASTM D445	15.4	13.6	13.9	

### **GRAPHS**











Certificate L2367

Laboratory Sample No. Lab Number Unique Number : 10616651 Test Package : FLEET

: GFL0085628 : 05931380

: WearCheck USA - 501 Madison Ave., Cary, NC 27513 Received Diagnosed

: 22 Aug 2023 : 23 Aug 2023 Diagnostician : Wes Davis

GFL Environmental - 411 - Kingsford HC

1001 E Blvd Kingsford, MI US 49802

Contact: Service Manager

To discuss this sample report, contact Customer Service at 1-800-237-1369.

\* - Denotes test methods that are outside of the ISO 17025 scope of accreditation.

Statements of conformity to specifications are based on the simple acceptance decision rule (JCGM 106:2012)

T:

F: