

## **OIL ANALYSIS REPORT**

#### Sample Rating Trend







Machine Id 3846 Component

Diesel Engine

## PETRO CANADA DURON SHP 15W40 (11 GAL)

### DIAGNOSIS

#### Recommendation

No corrective action is recommended at this time. Resample at the next service interval to monitor.

#### Wear

All component wear rates are normal.

#### Contamination

Fuel content negligible. There is no indication of any contamination in the oil.

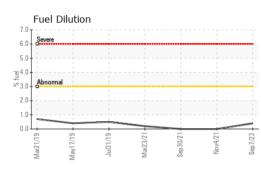
#### Fluid Condition

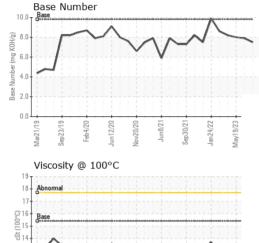
The BN result indicates that there is suitable alkalinity remaining in the oil. The condition of the oil is suitable for further service.

SAMPLE INFORI	MATION	method	limit/base	current	history1	history2
Sample Number		Client Info		GFL0092468	GFL0083624	GFL0083612
Sample Date		Client Info		07 Sep 2023	07 Jun 2023	19 May 2023
Machine Age	hrs	Client Info		12561	12183	12067
Oil Age	hrs	Client Info		378	116	11470
Oil Changed		Client Info		Not Changd	Changed	Changed
Sample Status				NORMAL	NORMAL	NORMAL
CONTAMINAT	ION	method	limit/base	current	history1	history2
Glycol		WC Method		NEG	NEG	NEG
WEAR METAL	S	method	limit/base	current	history1	history2
Iron	ppm	ASTM D5185m	>165	10	8	11
Chromium	ppm	ASTM D5185m	>5	<1	<1	2
Nickel	ppm	ASTM D5185m	>4	0	0	<1
Titanium	ppm	ASTM D5185m	>2	0	0	<1
Silver	ppm	ASTM D5185m	>2	0	0	0
Aluminum	ppm	ASTM D5185m	>20	<1	<1	2
Lead	ppm	ASTM D5185m	>150	<1	1	3
Copper	ppm	ASTM D5185m	>90	2	<1	1
Tin	ppm	ASTM D5185m	>5	<1	<1	<1
Vanadium	ppm	ASTM D5185m		0	0	<1
Cadmium	ppm	ASTM D5185m		0	0	<1
ADDITIVES		method	limit/base	current	history1	history2
Boron	ppm	ASTM D5185m	0	4	7	7
Barium	ppm	ASTM D5185m	0	0	0	0
Molybdenum	ppm	ASTM D5185m	60	55	65	59
Manganese	ppm	ASTM D5185m	0	<1	<1	<1
Magnesium	ppm	ASTM D5185m	1010	863	842	923
Calcium	ppm	ASTM D5185m	1070	978	1031	1083
Phosphorus	ppm	ASTM D5185m	1150	903	945	926
Zinc	ppm	ASTM D5185m	1270	1150	1160	1223
Sulfur	ppm	ASTM D5185m	2060	3066	3246	3261
CONTAMINAN	TS	method	limit/base	current	history1	history2
Silicon	ppm	ASTM D5185m	>35	10	8	6
Sodium	ppm	ASTM D5185m		5	2	3
Potassium	ppm	ASTM D5185m	>20	1	1	4
Fuel	%	ASTM D3524	>3.0	0.4	<1.0	<1.0
INFRA-RED		method	limit/base	current	history1	history2
Soot %	%	*ASTM D7844	>7.5	0.4	0.2	0.3
Nitration	Abs/cm	*ASTM D7624	>20	7.9	5.6	6.6
Sulfation	Abs/.1mm	*ASTM D7415	>30	18.4	17.5	18.7
FLUID DEGRA	DATION	method	limit/base	current	history1	history2
Oxidation	Abs/.1mm	*ASTM D7414	>25	13.6	12.3	13.5
Base Number (BN)	mg KOH/g	ASTM D2896		7.5	7.9	8.0
	0.0.00			-		



# **OIL ANALYSIS REPORT**





un12/20

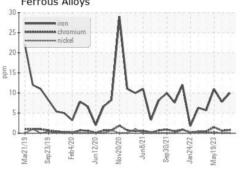
n.8/21

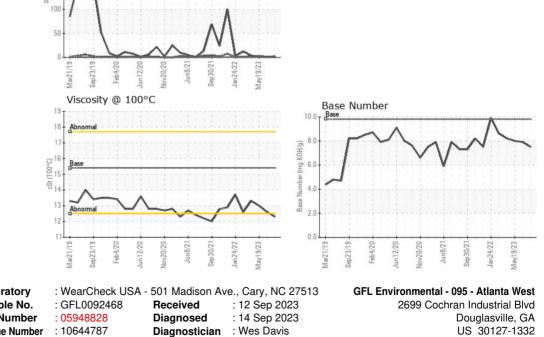
VISUAL		method	limit/base	current	history1	history2
White Metal	scalar	*Visual	NONE	NONE	NONE	NONE
Yellow Metal	scalar	*Visual	NONE	NONE	NONE	NONE
Precipitate	scalar	*Visual	NONE	NONE	NONE	NONE
Silt	scalar	*Visual	NONE	NONE	NONE	NONE
Debris	scalar	*Visual	NONE	NONE	NONE	NONE
Sand/Dirt	scalar	*Visual	NONE	NONE	NONE	NONE
Appearance	scalar	*Visual	NORML	NORML	NORML	NORML
Odor	scalar	*Visual	NORML	NORML	NORML	NORML
Emulsified Water	scalar	*Visual	>0.2	NEG	NEG	NEG
Free Water	scalar	*Visual		NEG	NEG	NEG
FLUID PROPE	RTIES	method	limit/base	current	history1	history2
Visc @ 100°C	cSt	ASTM D445	15.4	12.3	12.6	13.0
GRAPHS						

Ferrous Alloys

Non-ferrous Metals

lead





 Certificate L2367
 Test Package
 : FLEET (Additional Tests: FuelDilution, PercentFuel)

 To discuss this sample report, contact Customer Service at 1-800-237-1369.
 \*

 \* - Denotes test methods that are outside of the ISO 17025 scope of accreditation.
 Statements of conformity to specifications are based on the simple acceptance decision rule (JCGM 106:2012)

Laboratory Sample No. Lab Number Unique Number Test Package

lan24/22

May19/23

250

200



13 - Abnorma 12 -

Mar21/19

Sep 23/19 Feh 4/20

Submitted By: Darrell Welch

Contact: Darrell Welch

T: (800)207-6618

darrell.welch@gflenv.com

Page 2 of 2

F: