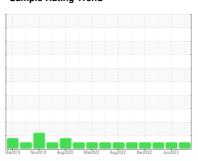


OIL ANALYSIS REPORT

Sample Rating Trend



NORMAL



729061-362013

Component

Diesel Engine

PETRO CANADA DURON SHP 15W40 (--- GAL)

DIAGNOSIS

Recommendation

Resample at the next service interval to monitor.

Wear

All component wear rates are normal.

Contamination

There is no indication of any contamination in the oil

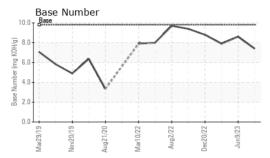
Fluid Condition

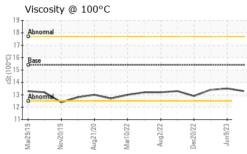
The BN result indicates that there is suitable alkalinity remaining in the oil. The condition of the oil is suitable for further service.

JAL)		War2019 No	ov2019 Aug2020 Ma	2022 Aug2022 Dec2022	Jun2023	
SAMPLE INFOR	MATION	method	limit/base	current	history1	history2
Sample Number		Client Info		GFL0067104	GFL0079325	GFL0067116
Sample Date		Client Info		02 Sep 2023	09 Jun 2023	14 Apr 2023
Machine Age	hrs	Client Info		15501	14927	14358
Oil Age	hrs	Client Info		700	700	382
Oil Changed		Client Info		Changed	Changed	Changed
Sample Status				NORMAL	NORMAL	NORMAL
CONTAMINAT	ION	method	limit/base	current	history1	history2
Fuel		WC Method	>5	<1.0	<1.0	<1.0
Glycol		WC Method		NEG	NEG	NEG
WEAR METAL	S	method	limit/base	current	history1	history2
Iron	ppm	ASTM D5185m	>100	16	24	13
Chromium	ppm	ASTM D5185m	>20	1	<1	<1
Nickel	ppm	ASTM D5185m	>4	0	<1	0
Titanium	ppm	ASTM D5185m		0	0	0
Silver	ppm	ASTM D5185m	>3	0	0	0
Aluminum	ppm	ASTM D5185m	>20	3	2	2
Lead	ppm	ASTM D5185m	>40	0	0	0
Copper	ppm	ASTM D5185m	>330	1	1	<1
Tin	ppm	ASTM D5185m	>15	0	<1	0
Vanadium	ppm	ASTM D5185m		0	0	0
Cadmium	ppm	ASTM D5185m		0	0	0
ADDITIVES		method	limit/base	current	history1	history2
Boron	ppm	ASTM D5185m	0	0	<1	2
Barium	ppm	ASTM D5185m	0	0	0	0
Molybdenum	ppm	ASTM D5185m	60	66	65	62
Manganese	ppm	ASTM D5185m	0	<1	<1	<1
Magnesium	ppm	ASTM D5185m	1010	962	927	984
Calcium	ppm	ASTM D5185m	1070	1088	1131	1115
Phosphorus	ppm	ASTM D5185m	1150	1049	1054	1039
Zinc	ppm	ASTM D5185m	1270	1283	1271	1317
Sulfur	ppm	ASTM D5185m	2060	3402	3394	3401
CONTAMINAN	ITS	method	limit/base	current	history1	history2
Silicon	ppm	ASTM D5185m	>25	8	4	5
Sodium	ppm	ASTM D5185m		5	4	13
Potassium	ppm	ASTM D5185m	>20	1	2	<1
INFRA-RED		method	limit/base	current	history1	history2
Soot %	%	*ASTM D7844	>3	0.8	0.8	0.6
Nitration	Abs/cm	*ASTM D7624	>20	10.1	9.8	8.6
Sulfation	Abs/.1mm	*ASTM D7415	>30	20.4	20.6	19.4
FLUID DEGRA	OATION	method	limit/base	current	history1	history2
Oxidation	Abs/.1mm	*ASTM D7414	>25	17.0	15.9	15.7
Base Number (BN)	mg KOH/g		9.8	7.4	8.6	7.9
, ,	0 0					



OIL ANALYSIS REPORT

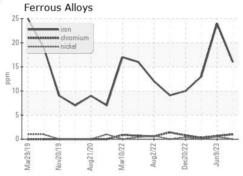


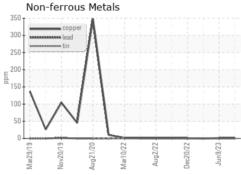


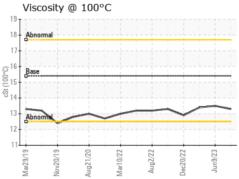
VISUAL		method	limit/base	current	history1	history2
White Metal	scalar	*Visual	NONE	NONE	NONE	NONE
Yellow Metal	scalar	*Visual	NONE	NONE	NONE	NONE
Precipitate	scalar	*Visual	NONE	NONE	NONE	NONE
Silt	scalar	*Visual	NONE	NONE	NONE	NONE
Debris	scalar	*Visual	NONE	NONE	NONE	NONE
Sand/Dirt	scalar	*Visual	NONE	NONE	NONE	NONE
Appearance	scalar	*Visual	NORML	NORML	NORML	NORML
Odor	scalar	*Visual	NORML	NORML	NORML	NORML
Emulsified Water	scalar	*Visual	>0.2	NEG	NEG	NEG
Free Water	scalar	*Visual		NEG	NEG	NEG

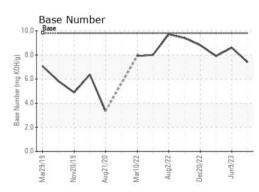
FLUID PROPE	RTIES	method				history2
Visc @ 100°C	cSt	ASTM D445	15.4	13.3	13.5	13.4

GRAPHS













Certificate L2367

Laboratory Sample No. Lab Number Test Package : FLEET

Unique Number : 10656295

: GFL0067104 : 05955082

To discuss this sample report, contact Customer Service at 1-800-237-1369.

: WearCheck USA - 501 Madison Ave., Cary, NC 27513 Received : 19 Sep 2023 Diagnosed

: 20 Sep 2023 Diagnostician : Wes Davis

GFL Environmental - 822 - Springfield Hauling

2120 West Bennett Street Springfield, MO

US 65807 Contact: Dennis Moore dennis.moore@gflenv.com T: (417)403-3641

* - Denotes test methods that are outside of the ISO 17025 scope of accreditation. Statements of conformity to specifications are based on the simple acceptance decision rule (JCGM 106:2012)