

OIL ANALYSIS REPORT

Sample Rating Trend



Area PONCA CITY Machine Id Unit 02 DB130102E

Component Natural Gas Engine

PETRO CANADA DURON MONOGRADE HD 40W (350 GAL)

DIAGNOSIS

Recommendation

Resample at the next service interval to monitor.

Wear

All component wear rates are normal.

Contamination

Fuel content negligible. There is no indication of any contamination in the oil.

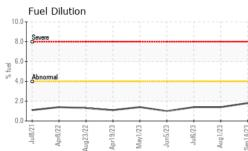
Fluid Condition

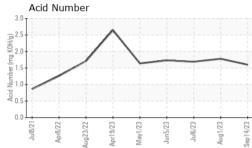
The BN result indicates that there is suitable alkalinity remaining in the oil. The AN level is acceptable for this fluid. The condition of the oil is suitable for further service.

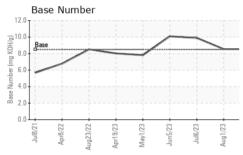
SAMPLE INFORM	MATION	method	limit/base	current	history1	history2
Sample Number		Client Info		PCA0100329	PCA0045788	PCA0045784
Sample Date		Client Info		14 Sep 2023	01 Aug 2023	06 Jul 2023
Machine Age	hrs	Client Info		20910	20473	20119
Oil Age	hrs	Client Info		20910	20473	20119
Oil Changed		Client Info		N/A	Not Changd	Not Changd
Sample Status				NORMAL	NORMAL	NORMAL
WEAR METAL	S	method	limit/base	current	history1	history2
Iron	ppm	ASTM D5185m	>50	5	<1	5
Chromium	ppm	ASTM D5185m	>4	0	0	<1
Nickel	ppm	ASTM D5185m	>2	0	<1	0
Titanium	ppm	ASTM D5185m		<1	0	0
Silver	ppm	ASTM D5185m	>3	0	<1	0
Aluminum	ppm	ASTM D5185m	>9	<1	3	3
Lead	ppm	ASTM D5185m	>30	<1	<1	0
Copper	ppm	ASTM D5185m	>35	<1	<1	<1
Tin	ppm	ASTM D5185m	>4	<1	<1	0
Vanadium	ppm	ASTM D5185m		0	0	0
Cadmium	ppm	ASTM D5185m		<1	0	0
ADDITIVES		method	limit/base	current	history1	history2
Boron	ppm	ASTM D5185m		2	2	0
Barium	ppm	ASTM D5185m		0	0	0
Molybdenum	ppm	ASTM D5185m		3	2	2
Manganese	ppm	ASTM D5185m		<1	0	<1
Magnesium	ppm	ASTM D5185m		1031	988	965
Calcium	ppm	ASTM D5185m		1151	1191	1088
Phosphorus	ppm	ASTM D5185m		1168	1240	1208
Zinc	ppm	ASTM D5185m		1408	1445	1456
Sulfur	ppm	ASTM D5185m		3794	3489	4059
CONTAMINAN	TS	method	limit/base	current	history1	history2
Silicon	ppm	ASTM D5185m	>+100	4	3	2
Sodium	ppm	ASTM D5185m		<1	0	<1
Potassium	ppm	ASTM D5185m	>20	<1	<1	1
Fuel	%	ASTM D3524	>4.0	1.8	1.4	1.4
INFRA-RED		method	limit/base	current	history1	history2
Soot %	%	*ASTM D7844		0	0.1	0.1
Nitration	Abs/cm	*ASTM D7624	>20	5.0	4.1	4.2
Sulfation	Abs/.1mm	*ASTM D7415	>30	16.4	13.3	13.7
FLUID DEGRAD	DATION	method	limit/base	current	history1	history2
Oxidation	Abs/.1mm	*ASTM D7414	>25	8.9	7.1	7.2
Acid Number (AN)	mg KOH/g	ASTM D8045		1.60	1.78	1.69
Base Number (BN)	mg KOH/g	ASTM D2896	8.5	8.54	8.54	9.89

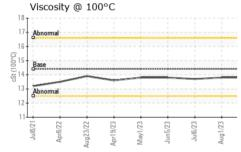


OIL ANALYSIS REPORT

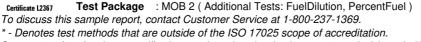








VISUAL		method	limit/base	current	history1	history2		
White Metal	scalar	*Visual	NONE	NONE	NONE	NONE		
Yellow Metal	scalar	*Visual	NONE	NONE	NONE	NONE		
Precipitate	scalar	*Visual	NONE	NONE	NONE	NONE		
Silt	scalar	*Visual	NONE	NONE	NONE	NONE		
Debris	scalar	*Visual	NONE	NONE	NONE	NONE		
Sand/Dirt	scalar	*Visual	NONE	NONE	NONE	NONE		
	scalar	*Visual	NORML	NORML	NORML	NORML		
Appearance Odor	scalar	*Visual	NORML	NORML	NORML	NORML		
Emulsified Water	scalar	*Visual	>0.1	NEG	NEG	NEG		
Free Water	scalar	*Visual	>0.1	NEG	NEG	NEG		
FLUID PROP	ERTIES	method	limit/base	current	history1	history2		
Visc @ 100°C	cSt	ASTM D445	14.4	13.8	13.8	13.7		
GRAPHS								
Iron (ppm)	,			Lead (ppm)				
Severe				50 - Severe				
Jul6/23 Aug 14/23 				40 - 30 - Abnormal				
40 Abnormal								
20 -				20				
0				0				
Jul8/21	May1/23	Jun5/23 Jul6/23 Aug1/23	Sep14/23	Jul8/21 Apr8/22 Aug23/22	Apr19/23 May1/23 Jun5/23	Jul6/23 Aug1/23 Sep14/23		
Ap	Wa Wa	Jr Au	Sep	J, Ap	Apr Ma	Ju Au		
Aluminum (ppm)			Chromium (p	opm)			
20				⁸ I				
15 - Severe			-	6 - Severe				
E 10 - Abnormal			E	4 Abnormal				
Aug1/23				2				
				2				
22 + - + 0	23	23 +1 23 + 23 +	123	22	23 -	23		
Jul8/21 Apr8/22 4ug 23/22	May1/23	Jun5/23 - Jul6/23 - Aug1/23 -	Sep14/23	Jul8/21 Apr8/22 Aug23/22	Apr19/23 May1/23 Jun5/23	Jul6/23 Aug1/23 Sep14/23		
Copper (ppm)			07	Silicon (ppm)		07		
⁸⁰ Severe	 I I		20	00 Severe				
60-			1!	50				
틆 40 - Abnormal			<u>ة</u> 10	Abnormal				
20 EZ EZ 20				50 -				
Aug1/23 -	1 2		13	21				
Au Jul8/21 Apr8/22 Aug23/22	May1/23	Jun5/23 Jul6/23 Aug1/23	Sep14/23	Jul8/21 Apr8/22 Aug23/22	Apr19/23 May1/23 Jun5/23	Jul6/23 Aug1/23 Sep14/23		
Viscosity @ 100		, ,	0	Base Numbe		~ ~ ~ ~ ~ ~ ~ ~ ~ ~ ~ ~ ~ ~ ~ ~ ~ ~ ~		
18 T	U		12	.0 ,	•			
Abnormal			Hoy Hoy	Base				
16 (2000) 14 25000000000000000000000000000000000000		· · · · · ·	Base Number (mg KOH/g) 6 9 8	3.0				
हा में Abnormal			and					
12 -			ase 2	2.0 -				
10		m m m).0 +++				
Jul8/21 Apr8/22 Aug23/22	May1/23	Jun5/23 - Jul6/23 - Aug1/23 -	Sep14/23	Jul8/21 Apr8/22 Aug23/22	Apr19/23 May1/23 Jun5/23	Jul6/23 Aug1/23 Sep14/23		
Au A	₹ ≥	r ′ ₹	Se	Aun	Aş M	See P		
Laboratory : WearCheck USA				3 Magel	lan Midstream L			
Sample No. : PCA0100329 Lab Number : 05957106	Receive Diagnos		Sep 2023 Sep 2023			th Union Street Ponca City, OK		
Unique Number : 10658319 Diagnostician : Don Baldridge US 74601								
Test Package : MOB 2 (Additional				1	Conta	act: Jake Daniel		
s sample report, contact Customer Se	rvice at 1-8	300-237-136	9.		Jacob.Daniel@I	magellanlp.com		



Statements of conformity to specifications are based on the simple acceptance decision rule (JCGM 106:2012)

Contact/Location: Jake Daniel - MAGPON

T:

F: