

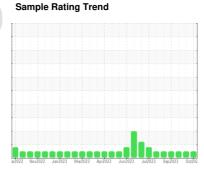
OIL ANALYSIS REPORT



MONTGOMERY **MACK 920107**

Component **Diesel Engine**

PETRO CANADA DURON SHP 15W40 (--- LTR)





DIAGNOSIS

Recommendation

Resample at the next service interval to monitor.

All component wear rates are normal.

Contamination

There is no indication of any contamination in the

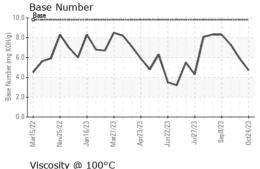
Fluid Condition

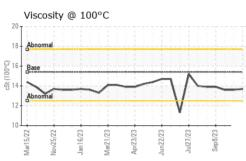
The BN result indicates that there is suitable alkalinity remaining in the oil. The condition of the oil is suitable for further service.

SAMPLE INFORI	MATIO <u>N</u>	method	limit/base	current	history1	history2
Sample Number		Client Info		GFL0092393	GFL0092380	GFL0089890
Sample Date		Client Info		24 Oct 2023	13 Oct 2023	20 Sep 2023
Machine Age	hrs	Client Info		7732	7604	7457
Oil Age	hrs	Client Info		0	574	427
Oil Changed		Client Info		Not Changd	Not Changd	Not Changd
Sample Status				NORMAL	NORMAL	NORMAL
CONTAMINAT	ION	method	limit/base	current	history1	history2
Fuel		WC Method	>3.0	<1.0	<1.0	<1.0
Glycol		WC Method		NEG	NEG	NEG
WEAR METAL	S	method	limit/base	current	history1	history2
Iron	ppm	ASTM D5185m	>120	61	43	23
Chromium	ppm	ASTM D5185m	>20	1	1	<1
Nickel	ppm	ASTM D5185m	>5	1	<1	0
Titanium	ppm	ASTM D5185m	>2	<1	<1	0
Silver	ppm	ASTM D5185m	>2	<1	<1	<1
Aluminum	ppm	ASTM D5185m	>20	3	2	0
Lead	ppm	ASTM D5185m	>40	<1	0	0
Copper	ppm	ASTM D5185m	>330	2	2	1
Tin	ppm	ASTM D5185m	>15	<1	<1	<1
Vanadium	ppm	ASTM D5185m		<1	<1	0
Cadmium	ppm	ASTM D5185m		<1	0	0
ADDITIVES		method	limit/base	current	history1	history2
ADDITIVES Boron	ppm	method ASTM D5185m	limit/base	current 0	history1	history2
	ppm					
Boron		ASTM D5185m	0	0	0	1
Boron Barium	ppm	ASTM D5185m ASTM D5185m	0	0 <1	0	1
Boron Barium Molybdenum	ppm	ASTM D5185m ASTM D5185m ASTM D5185m	0 0 60	0 <1 66	0 0 62	1 0 61 <1 1024
Boron Barium Molybdenum Manganese Magnesium Calcium	ppm ppm ppm	ASTM D5185m ASTM D5185m ASTM D5185m ASTM D5185m	0 0 60 0	0 <1 66 <1 1008 1087	0 0 62 <1 950 1040	1 0 61 <1
Boron Barium Molybdenum Manganese Magnesium	ppm ppm ppm	ASTM D5185m ASTM D5185m ASTM D5185m ASTM D5185m ASTM D5185m	0 0 60 0 1010 1070 1150	0 <1 66 <1 1008 1087 1057	0 0 62 <1 950 1040 969	1 0 61 <1 1024 1115 1040
Boron Barium Molybdenum Manganese Magnesium Calcium Phosphorus Zinc	ppm ppm ppm ppm	ASTM D5185m ASTM D5185m ASTM D5185m ASTM D5185m ASTM D5185m ASTM D5185m	0 0 60 0 1010 1070	0 <1 66 <1 1008 1087	0 0 62 <1 950 1040 969 1161	1 0 61 <1 1024 1115 1040 1294
Boron Barium Molybdenum Manganese Magnesium Calcium Phosphorus Zinc Sulfur	ppm ppm ppm ppm ppm ppm ppm	ASTM D5185m ASTM D5185m ASTM D5185m ASTM D5185m ASTM D5185m ASTM D5185m ASTM D5185m	0 0 60 0 1010 1070 1150	0 <1 66 <1 1008 1087 1057	0 0 62 <1 950 1040 969	1 0 61 <1 1024 1115 1040
Boron Barium Molybdenum Manganese Magnesium Calcium Phosphorus Zinc Sulfur CONTAMINAN	ppm ppm ppm ppm ppm ppm ppm ppm	ASTM D5185m	0 0 60 0 1010 1070 1150 1270 2060	0 <1 66 <1 1008 1087 1057 1290 2848 current	0 0 62 <1 950 1040 969 1161 2571 history1	1 0 61 <1 1024 1115 1040 1294 3552 history2
Boron Barium Molybdenum Manganese Magnesium Calcium Phosphorus Zinc Sulfur CONTAMINAN Silicon	ppm ppm ppm ppm ppm ppm ppm ppm ppm	ASTM D5185m	0 0 60 0 1010 1070 1150 1270 2060	0 <1 66 <1 1008 1087 1057 1290 2848 current	0 0 62 <1 950 1040 969 1161 2571 history1	1 0 61 <1 1024 1115 1040 1294 3552 history2
Boron Barium Molybdenum Manganese Magnesium Calcium Phosphorus Zinc Sulfur CONTAMINAN Silicon Sodium	ppm	ASTM D5185m	0 0 60 0 1010 1070 1150 1270 2060 limit/base	0 <1 66 <1 1008 1087 1057 1290 2848 current 10 7	0 0 62 <1 950 1040 969 1161 2571 history1	1 0 61 <1 1024 1115 1040 1294 3552 history2 6 4
Boron Barium Molybdenum Manganese Magnesium Calcium Phosphorus Zinc Sulfur CONTAMINAN Silicon	ppm ppm ppm ppm ppm ppm ppm ppm ppm	ASTM D5185m	0 0 60 0 1010 1070 1150 1270 2060 limit/base	0 <1 66 <1 1008 1087 1057 1290 2848 current	0 0 62 <1 950 1040 969 1161 2571 history1	1 0 61 <1 1024 1115 1040 1294 3552 history2
Boron Barium Molybdenum Manganese Magnesium Calcium Phosphorus Zinc Sulfur CONTAMINAN Silicon Sodium	ppm ppm ppm ppm ppm ppm ppm ppm ppm ppm	ASTM D5185m	0 0 60 0 1010 1070 1150 1270 2060 limit/base	0 <1 66 <1 1008 1087 1057 1290 2848 current 10 7	0 0 62 <1 950 1040 969 1161 2571 history1 9 7 0	1 0 61 <1 1024 1115 1040 1294 3552 history2 6 4
Boron Barium Molybdenum Manganese Magnesium Calcium Phosphorus Zinc Sulfur CONTAMINAN Silicon Sodium Potassium	ppm	ASTM D5185m	0 0 60 0 1010 1070 1150 1270 2060 limit/base >25	0 <1 66 <1 1008 1087 1057 1290 2848 current 10 7 3 current 1.5	0 0 62 <1 950 1040 969 1161 2571 history1 9 7	1 0 61 <1 1024 1115 1040 1294 3552 history2 6 4 <1
Boron Barium Molybdenum Manganese Magnesium Calcium Phosphorus Zinc Sulfur CONTAMINAN Silicon Sodium Potassium INFRA-RED	ppm	ASTM D5185m	0 0 0 0 1010 1070 1150 1270 2060 limit/base >25 >20 limit/base	0 <1 66 <1 1008 1087 1057 1290 2848 current 10 7 3 current	0 0 62 <1 950 1040 969 1161 2571 history1 9 7 0	1 0 61 <1 1024 1115 1040 1294 3552 history2 6 4 <1
Boron Barium Molybdenum Manganese Magnesium Calcium Phosphorus Zinc Sulfur CONTAMINAN Silicon Sodium Potassium INFRA-RED Soot %	ppm	ASTM D5185m Method *ASTM D5185m ASTM D5185m ASTM D5185m ASTM D5185m ASTM D5185m ASTM D5185m ASTM D5185m	0 0 0 0 1010 1070 1150 1270 2060 limit/base >25 >20 limit/base	0 <1 66 <1 1008 1087 1057 1290 2848 current 10 7 3 current 1.5	0 0 62 <1 950 1040 969 1161 2571 history1 9 7 0 history1 1.2	1 0 61 <1 1024 1115 1040 1294 3552 history2 6 4 <1 history2
Boron Barium Molybdenum Manganese Magnesium Calcium Phosphorus Zinc Sulfur CONTAMINAN Silicon Sodium Potassium INFRA-RED Soot % Nitration	ppm	ASTM D5185m Method *ASTM D5185m ASTM D5185m	0 0 60 0 1010 1150 1270 2060 limit/base >25 >20 limit/base	0 <1 66 <1 1008 1087 1057 1290 2848 current 10 7 3 current 1.5 11.8	0 0 62 <1 950 1040 969 1161 2571 history1 9 7 0 history1 1.2	1 0 61 <1 1024 1115 1040 1294 3552 history2 6 4 <1 history2
Boron Barium Molybdenum Manganese Magnesium Calcium Phosphorus Zinc Sulfur CONTAMINAN Silicon Sodium Potassium INFRA-RED Soot % Nitration Sulfation	ppm	ASTM D5185m Method ASTM D5185m ASTM D7844 *ASTM D7624 *ASTM D7415	0 0 0 0 1010 1070 1150 1270 2060 limit/base >25 >20 limit/base >4 >20 >30	0 <1 66 <1 1008 1087 1057 1290 2848 current 10 7 3 current 1.5 11.8 25.1	0 0 62 <1 950 1040 969 1161 2571 history1 9 7 0 history1 1.2 10.1 22.5	1 0 61 <1 1024 1115 1040 1294 3552 history2 6 4 <1 history2 0.8 9.0 20.5



OIL ANALYSIS REPORT

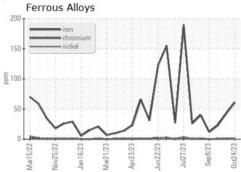


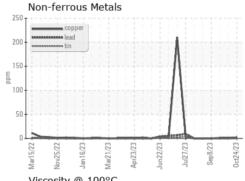


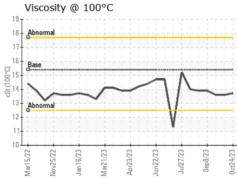
VISUAL		method	limit/base	current	history1	history2
White Metal	scalar	*Visual	NONE	NONE	NONE	NONE
Yellow Metal	scalar	*Visual	NONE	NONE	NONE	NONE
Precipitate	scalar	*Visual	NONE	NONE	NONE	NONE
Silt	scalar	*Visual	NONE	NONE	NONE	NONE
Debris	scalar	*Visual	NONE	NONE	NONE	NONE
Sand/Dirt	scalar	*Visual	NONE	NONE	NONE	NONE
Appearance	scalar	*Visual	NORML	NORML	NORML	NORML
Odor	scalar	*Visual	NORML	NORML	NORML	NORML
Emulsified Water	scalar	*Visual	>0.2	NEG	NEG	NEG
Free Water	scalar	*Visual		NEG	NEG	NEG

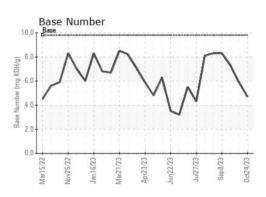
FLUID PROPE	RHES	metnoa	ilmit/base	current	nistory i	nistory2
Visc @ 100°C	cSt	ASTM D445	15.4	13.7	13.6	13.6

GRAPHS













Certificate L2367

Laboratory Sample No.

Lab Number **Unique Number** Test Package : FLEET

: GFL0092393 : 05995388

: 10723748

: WearCheck USA - 501 Madison Ave., Cary, NC 27513 Received : 01 Nov 2023 : 02 Nov 2023 Diagnosed Diagnostician : Wes Davis

GFL Environmental - 955 - Montgomery

1121 Wilbanks St Montgomery, AL US 36108 Contact: LISA REEVES

To discuss this sample report, contact Customer Service at 1-800-237-1369.

* - Denotes test methods that are outside of the ISO 17025 scope of accreditation.

Statements of conformity to specifications are based on the simple acceptance decision rule (JCGM 106:2012)

T:

F: