

OIL ANALYSIS REPORT

Sample Rating Trend

................





Diesel Engine

PETRO CANADA DURON SHP 15W40 (5 GAL)

DIAGNOSIS

Recommendation

Resample at the next service interval to monitor.

Wear

All component wear rates are normal.

Contamination

There is no indication of any contamination in the oil.

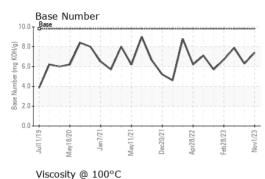
Fluid Condition

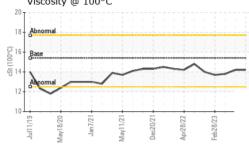
The BN result indicates that there is suitable alkalinity remaining in the oil. The condition of the oil is suitable for further service.

		ul2019 May	2020 Jan2021 May20	21 Dec2021 Apr2022 Feb20	123 Nov202	
SAMPLE INFORM	NATION	method	limit/base	current	history1	history2
Sample Number		Client Info		GFL0098091	GFL0088548	GFL0083321
Sample Date		Client Info		01 Nov 2023	22 Aug 2023	22 May 2023
Machine Age	hrs	Client Info		1815	1815	1815
Oil Age	hrs	Client Info		350	580	260
Oil Changed		Client Info		N/A	N/A	N/A
Sample Status				NORMAL	NORMAL	NORMAL
CONTAMINATI	ON	method	limit/base	current	history1	history2
Fuel		WC Method	>5	<1.0	<1.0	<1.0
Glycol		WC Method		NEG	NEG	NEG
WEAR METALS	S	method	limit/base	current	history1	history2
Iron	ppm	ASTM D5185m	>100	15	19	10
Chromium	ppm	ASTM D5185m	>20	<1	<1	0
Nickel	ppm	ASTM D5185m	>4	0	0	0
Titanium	ppm	ASTM D5185m		0	0	0
Silver	ppm	ASTM D5185m	>3	0	0	0
Aluminum	ppm	ASTM D5185m	>20	2	3	<1
Lead	ppm	ASTM D5185m	>40	0	0	0
Copper	ppm	ASTM D5185m	>330	<1	<1	<1
Tin	ppm	ASTM D5185m	>15	0	0	<1
Vanadium	ppm	ASTM D5185m		0	0	0
Cadmium	ppm	ASTM D5185m		<1	0	0
ADDITIVES		method	limit/base	current	history1	history2
Boron	ppm	ASTM D5185m	0	5	<1	7
Darium	0.00	AOTH DEADE	0	0	0	0
Barium	ppm	ASTM D5185m	0	-	Ũ	
Molybdenum	ppm	ASTM D5185m ASTM D5185m	60	66	66	61
			60	-		61 <1
Molybdenum	ppm	ASTM D5185m	60	66	66	
Molybdenum Manganese	ppm ppm	ASTM D5185m ASTM D5185m	60 0	66 0	66 <1	<1
Molybdenum Manganese Magnesium	ppm ppm ppm	ASTM D5185m ASTM D5185m ASTM D5185m ASTM D5185m ASTM D5185m	60 0 1010	66 0 975	66 <1 1003	<1 945
Molybdenum Manganese Magnesium Calcium	ppm ppm ppm	ASTM D5185m ASTM D5185m ASTM D5185m ASTM D5185m	60 0 1010 1070	66 0 975 1206	66 <1 1003 1129	<1 945 1221
Molybdenum Manganese Magnesium Calcium Phosphorus	ppm ppm ppm ppm ppm	ASTM D5185m ASTM D5185m ASTM D5185m ASTM D5185m ASTM D5185m	60 0 1010 1070 1150	66 0 975 1206 986	66 <1 1003 1129 1075	<1 945 1221 1007
Molybdenum Manganese Magnesium Calcium Phosphorus Zinc	ppm ppm ppm ppm ppm ppm ppm	ASTM D5185m ASTM D5185m ASTM D5185m ASTM D5185m ASTM D5185m ASTM D5185m	60 0 1010 1070 1150 1270	66 0 975 1206 986 1309	66 <1 1003 1129 1075 1324	<1 945 1221 1007 1290
Molybdenum Manganese Magnesium Calcium Phosphorus Zinc Sulfur	ppm ppm ppm ppm ppm ppm ppm	ASTM D5185m ASTM D5185m ASTM D5185m ASTM D5185m ASTM D5185m ASTM D5185m	60 0 1010 1070 1150 1270 2060	66 0 975 1206 986 1309 3439	66 <1 1003 1129 1075 1324 3350	<1 945 1221 1007 1290 3445
Molybdenum Manganese Magnesium Calcium Phosphorus Zinc Sulfur CONTAMINAN	ppm ppm ppm ppm ppm ppm ppm	ASTM D5185m ASTM D5185m ASTM D5185m ASTM D5185m ASTM D5185m ASTM D5185m ASTM D5185m	60 0 1010 1070 1150 1270 2060	66 0 975 1206 986 1309 3439 current	66 <1 1003 1129 1075 1324 3350 history1	<1 945 1221 1007 1290 3445 history2
Molybdenum Manganese Magnesium Calcium Phosphorus Zinc Sulfur CONTAMINAN Silicon	ppm ppm ppm ppm ppm ppm ppm TS	ASTM D5185m ASTM D5185m ASTM D5185m ASTM D5185m ASTM D5185m ASTM D5185m method ASTM D5185m	60 0 1010 1070 1150 1270 2060	66 0 975 1206 986 1309 3439 current 5	66 <1 1003 1129 1075 1324 3350 history1 6	<1 945 1221 1007 1290 3445 history2 4
Molybdenum Manganese Magnesium Calcium Phosphorus Zinc Sulfur CONTAMINAN Silicon Sodium	ppm	ASTM D5185m ASTM D5185m ASTM D5185m ASTM D5185m ASTM D5185m ASTM D5185m method ASTM D5185m	60 0 1010 1070 1150 1270 2060 limit/base >25	66 0 975 1206 986 1309 3439 current 5 0	66 <1 1003 1129 1075 1324 3350 history1 6 <1	<1 945 1221 1007 1290 3445 history2 4 2
Molybdenum Manganese Magnesium Calcium Phosphorus Zinc Sulfur CONTAMINAN Silicon Sodium Potassium	ppm	ASTM D5185m ASTM D5185m ASTM D5185m ASTM D5185m ASTM D5185m ASTM D5185m ASTM D5185m ASTM D5185m ASTM D5185m ASTM D5185m	60 0 1010 1070 1150 1270 2060 limit/base >25 >20	66 0 975 1206 986 1309 3439 current 5 0 9	66 <1 1003 1129 1075 1324 3350 history1 6 <1 11	<1 945 1221 1007 1290 3445 history2 4 2 5
Molybdenum Manganese Magnesium Calcium Phosphorus Zinc Sulfur CONTAMINAN Silicon Sodium Potassium INFRA-RED	ppm ppm ppm ppm ppm ppm ppm ppm ppm ppm	ASTM D5185m ASTM D5185m	60 0 1010 1070 1150 1270 2060 limit/base >25 >20 limit/base >3	66 0 975 1206 986 1309 3439 current 5 0 9	66 <1 1003 1129 1075 1324 3350 history1 6 <1 11 history1	<1 945 1221 1007 1290 3445 history2 4 2 5 history2
Molybdenum Manganese Magnesium Calcium Phosphorus Zinc Sulfur CONTAMINAN Silicon Sodium Potassium INFRA-RED Soot %	ppm	ASTM D5185m ASTM D5185m	60 0 1010 1070 1150 1270 2060 limit/base >25 >20 limit/base >3 >20	66 0 975 1206 986 1309 3439 current 5 0 9 current 0.3	66 <1 1003 1129 1075 1324 3350 history1 6 <1 11 11 history1 0.4	<1 945 1221 1007 1290 3445 history2 4 2 5 history2 0.2
Molybdenum Manganese Magnesium Calcium Phosphorus Zinc Sulfur CONTAMINAN Silicon Sodium Potassium INFRA-RED Soot % Nitration	ppm ppm ppm ppm ppm ppm ppm ppm ppm ppm	ASTM D5185m ASTM D7844 *ASTM D7624	60 0 1010 1070 1150 1270 2060 limit/base >25 >20 limit/base >3 >20	66 0 975 1206 986 1309 3439 <u>current</u> 5 0 9 <u>current</u> 0.3 10.6	66 <1 1003 1129 1075 1324 3350 history1 6 <1 11 1 history1 0.4 11.7	<1 945 1221 1007 1290 3445 history2 4 2 5 history2 0.2 9.5
Molybdenum Manganese Magnesium Calcium Phosphorus Zinc Sulfur CONTAMINAN Silicon Sodium Potassium INFRA-RED Soot % Nitration Sulfation	ppm ppm ppm ppm ppm ppm ppm ppm ppm ppm	ASTM D5185m ASTM D7844 *ASTM D7624	60 0 1010 1070 1150 1270 2060 imit/base >25 20 >20 >30 >30 imit/base	66 0 975 1206 986 1309 3439 <u>current</u> 5 0 9 <u>current</u> 0.3 10.6 20.7	66 <1 1003 1129 1075 1324 3350 history1 6 <1 11 history1 0.4 11.7 22.1	<1 945 1221 1007 1290 3445 history2 4 2 5 history2 0.2 9.5 20.4
Molybdenum Manganese Magnesium Calcium Phosphorus Zinc Sulfur CONTAMINAN Silicon Sodium Potassium INFRA-RED Soot % Nitration Sulfation FLUID DEGRAD	ppm ppm ppm ppm ppm ppm ppm ppm ppm ppm	ASTM D5185m ASTM D7844 *ASTM D7624 *ASTM D7415	60 0 1010 1070 1150 1270 2060 <i>limit/base</i> >25 <i>limit/base</i> >3 >20 >30 <i>limit/base</i> >30	66 0 975 1206 986 1309 3439 current 5 0 9 current 0.3 10.6 20.7 current	66 <1 1003 1129 1075 1324 3350 history1 6 <1 11 6 <1 11 0.4 11.7 22.1 history1	<1 945 1221 1007 1290 3445 history2 4 2 5 history2 0.2 9.5 20.4 history2

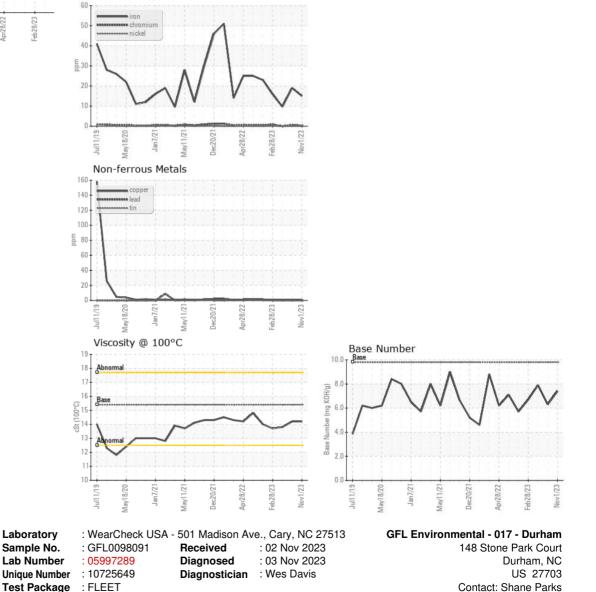


OIL ANALYSIS REPORT





			11 11 11			
VISUAL		method	limit/base	current	history1	history2
White Metal	scalar	*Visual	NONE	NONE	NONE	NONE
Yellow Metal	scalar	*Visual	NONE	NONE	NONE	NONE
Precipitate	scalar	*Visual	NONE	NONE	NONE	NONE
Silt	scalar	*Visual	NONE	NONE	NONE	NONE
Debris	scalar	*Visual	NONE	NONE	NONE	NONE
Sand/Dirt	scalar	*Visual	NONE	NONE	NONE	NONE
Appearance	scalar	*Visual	NORML	NORML	NORML	NORML
Odor	scalar	*Visual	NORML	NORML	NORML	NORML
Emulsified Water	scalar	*Visual	>0.2	NEG	NEG	NEG
Free Water	scalar	*Visual		NEG	NEG	NEG
FLUID PROPE	RTIES	method	limit/base	current	history1	history2
Visc @ 100°C	cSt	ASTM D445	15.4	14.2	14.2	13.8
GRAPHS						
Ferrous Alloys						



 Certificate L2367
 Test Package
 : FLEET

 To discuss this sample report, contact Customer Service at 1-800-237-1369.
 *

 * - Denotes test methods that are outside of the ISO 17025 scope of accreditation.
 Statements of conformity to specifications are based on the simple acceptance decision rule (JCGM 106:2012)

Submitted By: Shane Parks

shane.parks@gflenv.com

T: (919)596-1363

F: (919)598-1852

Page 2 of 2