

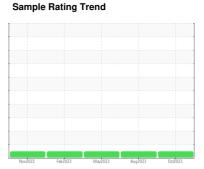
OIL ANALYSIS REPORT



426052-401388.1

Component **Diesel Engine**

PETRO CANADA DURON SHP 15W40 (--- GAL)





DIAGNOSIS

Recommendation

Resample at the next service interval to monitor.

All component wear rates are normal.

Contamination

There is no indication of any contamination in the

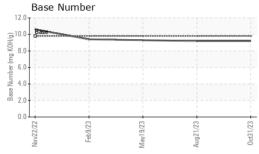
Fluid Condition

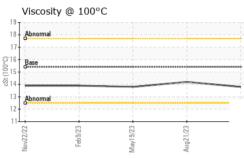
The BN result indicates that there is suitable alkalinity remaining in the oil. The condition of the oil is suitable for further service.

0.44.01.5.11.50.01						
SAMPLE INFOR	MATION	method	limit/base	current	history1	history2
Sample Number		Client Info		GFL0088081	GFL0088254	GFL0067677
Sample Date		Client Info		31 Oct 2023	21 Aug 2023	19 May 2023
Machine Age	hrs	Client Info		35221	0	0
Oil Age	hrs	Client Info		35002	0	0
Oil Changed		Client Info		Changed	N/A	N/A
Sample Status				NORMAL	NORMAL	NORMAL
CONTAMINAT	ION	method	limit/base	current	history1	history2
Fuel		WC Method	>3.0	<1.0	<1.0	<1.0
Glycol		WC Method		NEG	NEG	NEG
WEAR METAL	S	method	limit/base	current	history1	history2
Iron	ppm	ASTM D5185m	>120	2	2	14
Chromium	ppm	ASTM D5185m	>20	0	<1	<1
Nickel	ppm	ASTM D5185m	>5	0	0	0
Titanium	ppm	ASTM D5185m	>2	0	0	0
Silver	ppm	ASTM D5185m	>2	0	0	0
Aluminum	ppm	ASTM D5185m	>20	0	2	0
Lead	ppm	ASTM D5185m	>40	0	0	<1
Copper	ppm	ASTM D5185m	>330	<1	<1	5
Tin	ppm	ASTM D5185m	>15	0	0	<1
Vanadium	ppm	ASTM D5185m		0	0	0
Cadmium	ppm	ASTM D5185m		0	0	0
ADDITIVES		method	limit/base	current	history1	history2
ADDITIVES Boron	ppm	method ASTM D5185m	limit/base	current	history1	history2 <1
	ppm					
Boron		ASTM D5185m	0	<1	<1	<1
Boron Barium	ppm	ASTM D5185m ASTM D5185m	0	<1 0	<1	<1
Boron Barium Molybdenum	ppm	ASTM D5185m ASTM D5185m ASTM D5185m	0 0 60	<1 0 55	<1 0 56	<1 0 55
Boron Barium Molybdenum Manganese	ppm ppm	ASTM D5185m ASTM D5185m ASTM D5185m ASTM D5185m	0 0 60 0	<1 0 55 0	<1 0 56 <1	<1 0 55 <1
Boron Barium Molybdenum Manganese Magnesium	ppm ppm ppm	ASTM D5185m ASTM D5185m ASTM D5185m ASTM D5185m ASTM D5185m	0 0 60 0 1010	<1 0 55 0 894	<1 0 56 <1 954	<1 0 55 <1 905
Boron Barium Molybdenum Manganese Magnesium Calcium Phosphorus Zinc	ppm ppm ppm ppm	ASTM D5185m ASTM D5185m ASTM D5185m ASTM D5185m ASTM D5185m ASTM D5185m	0 0 60 0 1010 1070	<1 0 55 0 894 949	<1 0 56 <1 954 1040	<1 0 55 <1 905 1055
Boron Barium Molybdenum Manganese Magnesium Calcium Phosphorus	ppm ppm ppm ppm ppm	ASTM D5185m ASTM D5185m ASTM D5185m ASTM D5185m ASTM D5185m ASTM D5185m ASTM D5185m	0 0 60 0 1010 1070 1150	<1 0 55 0 894 949 958	<1 0 56 <1 954 1040 1030	<1 0 55 <1 905 1055 969
Boron Barium Molybdenum Manganese Magnesium Calcium Phosphorus Zinc	ppm ppm ppm ppm ppm ppm ppm	ASTM D5185m ASTM D5185m ASTM D5185m ASTM D5185m ASTM D5185m ASTM D5185m ASTM D5185m ASTM D5185m ASTM D5185m ASTM D5185m	0 0 60 0 1010 1070 1150 1270 2060	<1 0 55 0 894 949 958 1197	<1 0 56 <1 954 1040 1030 1241	<1 0 55 <1 905 1055 969 1219
Boron Barium Molybdenum Manganese Magnesium Calcium Phosphorus Zinc Sulfur	ppm ppm ppm ppm ppm ppm ppm	ASTM D5185m ASTM D5185m ASTM D5185m ASTM D5185m ASTM D5185m ASTM D5185m ASTM D5185m ASTM D5185m ASTM D5185m ASTM D5185m	0 0 60 0 1010 1070 1150 1270 2060	<1 0 55 0 894 949 958 1197 2937	<1 0 56 <1 954 1040 1030 1241 3737	<1 0 55 <1 905 1055 969 1219 3364
Boron Barium Molybdenum Manganese Magnesium Calcium Phosphorus Zinc Sulfur CONTAMINAN	ppm ppm ppm ppm ppm ppm ppm ppm	ASTM D5185m	0 0 60 0 1010 1070 1150 1270 2060 limit/base	<1 0 55 0 894 949 958 1197 2937	<1 0 56 <1 954 1040 1030 1241 3737 history1	<1 0 55 <1 905 1055 969 1219 3364 history2
Boron Barium Molybdenum Manganese Magnesium Calcium Phosphorus Zinc Sulfur CONTAMINAN Silicon	ppm	ASTM D5185m	0 0 60 0 1010 1070 1150 1270 2060 limit/base	<1 0 55 0 894 949 958 1197 2937 current	<1 0 56 <1 954 1040 1030 1241 3737 history1	<1 0 55 <1 905 1055 969 1219 3364 history2
Boron Barium Molybdenum Manganese Magnesium Calcium Phosphorus Zinc Sulfur CONTAMINAN Silicon Sodium	ppm	ASTM D5185m	0 0 60 0 1010 1070 1150 1270 2060 limit/base	<1 0 55 0 894 949 958 1197 2937 current 2	<1 0 56 <1 954 1040 1030 1241 3737 history1 4	<1 0 55 <1 905 1055 969 1219 3364 history2
Boron Barium Molybdenum Manganese Magnesium Calcium Phosphorus Zinc Sulfur CONTAMINAN Silicon Sodium Potassium	ppm	ASTM D5185m	0 0 60 0 1010 1070 1150 1270 2060 limit/base >25	<1 0 55 0 894 949 958 1197 2937 current 2 1	<1 0 56 <1 954 1040 1030 1241 3737 history1 4 <1 0	<1 0 55 <1 905 1055 969 1219 3364 history2 3 2 2
Boron Barium Molybdenum Manganese Magnesium Calcium Phosphorus Zinc Sulfur CONTAMINAN Silicon Sodium Potassium INFRA-RED	ppm	ASTM D5185m	0 0 60 0 1010 1070 1150 1270 2060 limit/base >25 >20 limit/base	<1 0 55 0 894 949 958 1197 2937 current 2 1 0	<1 0 56 <1 954 1040 1030 1241 3737 history1 4 <1 0 history1	<1 0 55 <1 905 1055 969 1219 3364 history2 3 2 2
Boron Barium Molybdenum Manganese Magnesium Calcium Phosphorus Zinc Sulfur CONTAMINAN Silicon Sodium Potassium INFRA-RED Soot %	ppm	ASTM D5185m	0 0 60 0 1010 1070 1150 1270 2060 limit/base >25 >20 limit/base	<1 0 55 0 894 949 958 1197 2937 current 2 1 0 current 0.4	<1 0 56 <1 954 1040 1030 1241 3737 history1 4 <1 0 history1 0.2	<1 0 55 <1 905 1055 969 1219 3364 history2 3 2 2 history2 2.1
Boron Barium Molybdenum Manganese Magnesium Calcium Phosphorus Zinc Sulfur CONTAMINAN Silicon Sodium Potassium INFRA-RED Soot % Nitration	ppm	ASTM D5185m Method *ASTM D5185m ASTM D5185m	0 0 60 0 1010 1070 1150 1270 2060 limit/base >25 >20 limit/base	<1 0 55 0 894 949 958 1197 2937 current 2 1 0 current 0.4 4.4	<1 0 56 <1 954 1040 1030 1241 3737 history1 4 <1 0 history1 0.2 4.3	<1 0 55 <1 905 1055 969 1219 3364 history2 3 2 2 history2 2.1 6.9
Boron Barium Molybdenum Manganese Magnesium Calcium Phosphorus Zinc Sulfur CONTAMINAN Silicon Sodium Potassium INFRA-RED Soot % Nitration Sulfation	ppm	ASTM D5185m Method *ASTM D5185m ASTM D7844 *ASTM D7624 *ASTM D7415	0 0 0 0 1010 1070 1150 1270 2060 limit/base >25 >20 limit/base >4 >20 >30	<1 0 55 0 894 949 958 1197 2937 current 2 1 0 current 0.4 4.4 17.4	<1 0 56 <1 954 1040 1030 1241 3737 history1 4 <1 0 history1 0.2 4.3 17.1	<1 0 55 <1 905 1055 969 1219 3364 history2 3 2 2 history2 2.1 6.9 20.0



OIL ANALYSIS REPORT

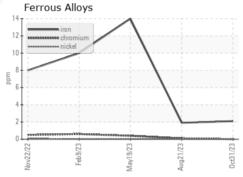


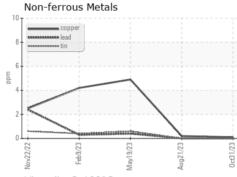


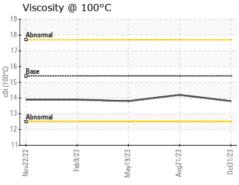
VISUAL		method	limit/base	current	history1	history2
White Metal	scalar	*Visual	NONE	NONE	NONE	NONE
Yellow Metal	scalar	*Visual	NONE	NONE	NONE	NONE
Precipitate	scalar	*Visual	NONE	NONE	NONE	NONE
Silt	scalar	*Visual	NONE	NONE	NONE	NONE
Debris	scalar	*Visual	NONE	NONE	NONE	NONE
Sand/Dirt	scalar	*Visual	NONE	NONE	NONE	NONE
Appearance	scalar	*Visual	NORML	NORML	NORML	NORML
Odor	scalar	*Visual	NORML	NORML	NORML	NORML
Emulsified Water	scalar	*Visual	>0.2	NEG	NEG	NEG
Free Water	scalar	*Visual		NEG	NEG	NEG

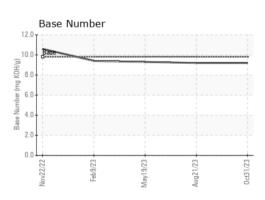
FLUID PROPERTIES		method				history2
Visc @ 100°C	cSt	ASTM D445	15.4	13.8	14.2	13.8

GRAPHS













Certificate L2367

Laboratory Sample No. Lab Number Unique Number : 10727022 Test Package : FLEET

: GFL0088081 : 05998662

To discuss this sample report, contact Customer Service at 1-800-237-1369.

: WearCheck USA - 501 Madison Ave., Cary, NC 27513 Received : 06 Nov 2023 Diagnosed

: 06 Nov 2023 Diagnostician : Wes Davis

GFL Environmental - 820 - Joplin Hauling

3700 West 7th Street Joplin, MO US 64801 Contact: James Jarrett

jjarrett@gflenv.com T: (417)310-2802

* - Denotes test methods that are outside of the ISO 17025 scope of accreditation. Statements of conformity to specifications are based on the simple acceptance decision rule (JCGM 106:2012)