

# **OIL ANALYSIS REPORT**

## Sample Rating Trend

NORMAL



# 427062-402074

Component **Diesel Engine** 

PETRO CANADA DURON SHP 15W40 (--- GAL)

# DIAGNOSIS

### Recommendation

Resample at the next service interval to monitor.

All component wear rates are normal.

### Contamination

There is no indication of any contamination in the

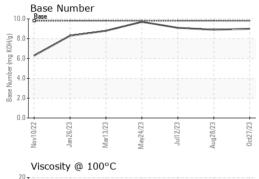
## **Fluid Condition**

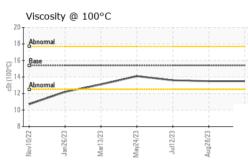
The BN result indicates that there is suitable alkalinity remaining in the oil. The condition of the oil is suitable for further service.

)N 3HP 13W40 (	- GAL)	Nov2022	Jan 2023 Mar 2023	May2023 Jul2023 Aug2023	Oct2023	
SAMPLE INFORI	MATION	method	limit/base	current	history1	history2
Sample Number		Client Info		GFL0094810	GFL0090446	GFL0086306
Sample Date		Client Info		27 Oct 2023	28 Aug 2023	12 Jul 2023
Machine Age	hrs	Client Info		29866	29707	29620
Oil Age	hrs	Client Info		658	499	0
Oil Changed		Client Info		Not Changd	N/A	N/A
Sample Status				NORMAL	NORMAL	NORMAL
CONTAMINAT	ION	method	limit/base	current	history1	history2
Fuel		WC Method	>3.0	<1.0	<1.0	<1.0
Glycol		WC Method		NEG	NEG	NEG
WEAR METAL	S	method	limit/base	current	history1	history2
Iron	ppm	ASTM D5185m	>120	0	3	2
Chromium	ppm	ASTM D5185m	>20	<1	0	<1
Nickel	ppm	ASTM D5185m	>5	0	0	0
Titanium	ppm	ASTM D5185m		0	0	0
Silver	ppm	ASTM D5185m	>2	0	0	0
Aluminum	ppm	ASTM D5185m		1	<1	1
Lead	ppm	ASTM D5185m	>40	0	0	0
Copper	ppm	ASTM D5185m	>330	0	<1	<1
Tin	ppm	ASTM D5185m	>15	0	<1	0
Vanadium	ppm	ASTM D5185m	7.0	0	0	0
Cadmium	ppm	ASTM D5185m		0	0	0
ADDITIVES		method	limit/base	current	history1	history2
Boron	ppm	ASTM D5185m	0	9	22	32
Barium	ppm	ASTM D5185m	0	0	0	<1
Molybdenum	ppm	ASTM D5185m	60	65	63	64
Manganese	ppm	ASTM D5185m	0	0	0	<1
Magnesium	ppm	ASTM D5185m	1010	976	981	943
Calcium	ppm	ASTM D5185m	1070	1067	1159	1152
Phosphorus	ppm	ASTM D5185m	1150	1062	1042	1072
Zinc	ppm	ASTM D5185m	1270	1329	1257	1283
Sulfur	ppm	ASTM D5185m	2060	3323	3788	3836
CONTAMINAN	TS	method	limit/base	current	history1	history2
Silicon	ppm	ASTM D5185m	>25	2	3	2
Sodium	ppm	ASTM D5185m		<1	4	5
Potassium	ppm	ASTM D5185m	>20	1	2	4
INFRA-RED		method	limit/base	current	history1	history2
Soot %	%	*ASTM D7844	>4	0.1	0.2	0.2
Nitration	Abs/cm	*ASTM D7624	>20	5.1	6.1	5.4
Sulfation	Abs/.1mm	*ASTM D7415	>30	17.2	16.5	17.5
FLUID DEGRADATION method limit/base current history1 history2						
Oxidation	Abs/.1mm	*ASTM D7414	>25	13.2	12.2	13.3
Base Number (BN)	mg KOH/g	ASTM D2896	9.8	9.0	8.9	9.1
Dage (DIV)	mg nong	DE000	0.0	0.0	0.0	0.1



## **OIL ANALYSIS REPORT**

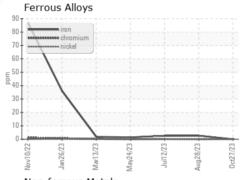


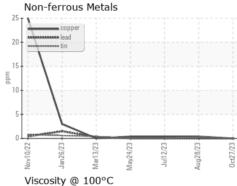


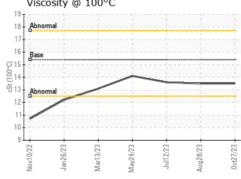
VISUAL		method	limit/base	current	history1	history2
White Metal	scalar	*Visual	NONE	NONE	NONE	NONE
Yellow Metal	scalar	*Visual	NONE	NONE	NONE	NONE
Precipitate	scalar	*Visual	NONE	NONE	NONE	NONE
Silt	scalar	*Visual	NONE	NONE	NONE	NONE
Debris	scalar	*Visual	NONE	NONE	NONE	NONE
Sand/Dirt	scalar	*Visual	NONE	NONE	NONE	NONE
Appearance	scalar	*Visual	NORML	NORML	NORML	NORML
Odor	scalar	*Visual	NORML	NORML	NORML	NORML
<b>Emulsified Water</b>	scalar	*Visual	>0.2	NEG	NEG	NEG
Free Water	scalar	*Visual		NEG	NEG	NEG

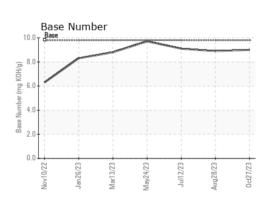
FLUID PROPI	ERTIES	method				history2
Visc @ 100°C	cSt	ASTM D445	15.4	13.5	13.5	13.6

## **GRAPHS**













Certificate L2367

Laboratory Sample No. Lab Number

: GFL0094810 : 05998804 Unique Number : 10727164 Test Package : FLEET

: WearCheck USA - 501 Madison Ave., Cary, NC 27513 Received : 06 Nov 2023 Diagnosed : 07 Nov 2023 Diagnostician : Wes Davis

GFL Environmental - 868 - Childersburg Fines Hauling (Alpine) 13737 Plant Rd

Childersburg, AL US 35044

Contact: JONATHAN WILLIAMS jonathan.williams@gflenv.com

To discuss this sample report, contact Customer Service at 1-800-237-1369. \* - Denotes test methods that are outside of the ISO 17025 scope of accreditation.

Statements of conformity to specifications are based on the simple acceptance decision rule (JCGM 106:2012)

T:

F: