

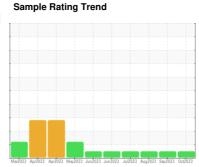
OIL ANALYSIS REPORT



ALEXANDER CITY 413057

Component **Diesel Engine**

PETRO CANADA DURON SHP 15W40 (--- GAL)





DIAGNOSIS

Recommendation

Resample at the next service interval to monitor.

Metal levels are typical for a new component breaking in.

Contamination

There is no indication of any contamination in the

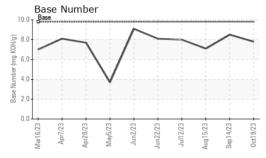
Fluid Condition

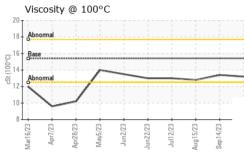
The BN result indicates that there is suitable alkalinity remaining in the oil. The condition of the oil is suitable for further service.

CAMPLE INCOM		marura Apri		023 Jun2023 Jul2023 Aug2023 Sept		history?
SAMPLE INFORI	WATION		limit/base	current	history1	history2
Sample Number		Client Info		GFL0089921	GFL0078478	GFL0081916
Sample Date		Client Info		19 Oct 2023	14 Sep 2023	15 Aug 2023
Machine Age	hrs	Client Info		48096	1282	1096
Oil Age	hrs	Client Info		48096	1282	1096
Oil Changed		Client Info		N/A	Not Changd	Not Changd
Sample Status				NORMAL	NORMAL	NORMAL
CONTAMINAT	ION	method	limit/base	current	history1	history2
Fuel		WC Method	>3.0	<1.0	<1.0	<1.0
Glycol		WC Method		NEG	NEG	NEG
WEAR METAL	S	method	limit/base	current	history1	history2
Iron	ppm	ASTM D5185m	>120	11	4	19
Chromium	ppm	ASTM D5185m	>20	<1	<1	1
Nickel	ppm	ASTM D5185m	>5	1	<1	2
Titanium	ppm	ASTM D5185m	>2	0	0	0
Silver	ppm	ASTM D5185m	>2	0	<1	1
Aluminum	ppm	ASTM D5185m	>20	4	4	13
Lead	ppm	ASTM D5185m	>40	0	0	0
Copper	ppm	ASTM D5185m	>330	9	8	40
Tin	ppm	ASTM D5185m	>15	0	<1	1
Vanadium	ppm	ASTM D5185m		0	0	0
Cadmium	ppm	ASTM D5185m		0	0	0
ADDITIVES		method	limit/base	current	history1	history2
Boron	ppm	ASTM D5185m	0	8	16	12
Barium	ppm	ASTM D5185m	0	0	0	0
Molybdenum	ppm	ASTM D5185m	60	63	64	72
Manganese	ppm	ASTM D5185m	0	0	<1	1
Magnesium	ppm	ASTM D5185m	1010	866	964	951
Calcium	ppm	ASTM D5185m	1070	1065	1167	1250
Phosphorus	ppm	ASTM D5185m	1150	959	1034	1039
Zinc	ppm	ASTM D5185m	1270	1147	1258	1265
Sulfur	ppm	ASTM D5185m	2060	2987	3722	3439
CONTAMINAN	TS	method	limit/base	current	history1	history2
Silicon	ppm	ASTM D5185m	>25	9	6	14
Sodium	ppm	ASTM D5185m		2	2	6
Potassium	ppm	ASTM D5185m	>20	9	5	28
INFRA-RED		method	limit/base	current	history1	history2
Soot %	%	*ASTM D7844	>4	0.3	0	0.4
Nitration	Abs/cm	*ASTM D7624	>20	7.4	6.9	8.2
Sulfation	Abs/.1mm	*ASTM D7415	>30	18.9	21.2	20.0
FLUID DEGRA	DATION	method	limit/base	current	history1	history2
Oxidation	Abs/.1mm	*ASTM D7414	>25	14.6	15.6	15.8
-				-		-
Base Number (BN)	mg KOH/g	ASTM D2896	9.8	7.8	8.5	7.1



OIL ANALYSIS REPORT

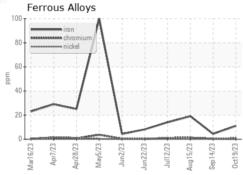


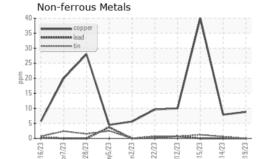


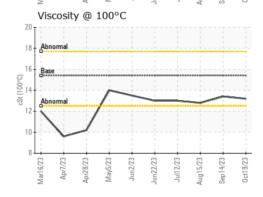
VISUAL		method	limit/base	current	history1	history2
White Metal	scalar	*Visual	NONE	NONE	NONE	NONE
Yellow Metal	scalar	*Visual	NONE	NONE	NONE	NONE
Precipitate	scalar	*Visual	NONE	NONE	NONE	NONE
Silt	scalar	*Visual	NONE	NONE	NONE	NONE
Debris	scalar	*Visual	NONE	NONE	NONE	NONE
Sand/Dirt	scalar	*Visual	NONE	NONE	NONE	NONE
Appearance	scalar	*Visual	NORML	NORML	NORML	NORML
Odor	scalar	*Visual	NORML	NORML	NORML	NORML
Emulsified Water	scalar	*Visual	>0.2	NEG	NEG	NEG
Free Water	scalar	*Visual		NEG	NEG	NEG

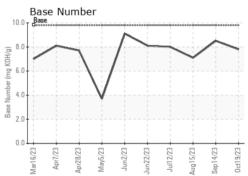
FLUID PROPERTIES		method				history2	
Visc @ 100°C	cSt	ASTM D445	15.4	13.2	13.4	12.8	

GRAPHS













Laboratory Sample No. Lab Number

Unique Number Test Package : FLEET

: GFL0089921 : 06000983 : 10729343

: WearCheck USA - 501 Madison Ave., Cary, NC 27513 Received : 07 Nov 2023 Diagnosed : 08 Nov 2023 Diagnostician : Wes Davis

GFL Environmental - 172 - Montgomery-Alexander City-Tallahassee

Multiple Sites Montgomery, AL US 36108

Contact: BRANDON HURST brandonhurst@gflenv.com T:

Certificate L2367 To discuss this sample report, contact Customer Service at 1-800-237-1369.

* - Denotes test methods that are outside of the ISO 17025 scope of accreditation. Statements of conformity to specifications are based on the simple acceptance decision rule (JCGM 106:2012)

F: