

OIL ANALYSIS REPORT

Sample Rating Trend

NORMAL



{UNASSIGNED} 2220618 (S/N U618)

Diesel Engine

PETRO CANADA DURON SHP 10W30 (16 QTS)

DIAGNOSIS Recommendation

Resample at the next service interval to monitor.

All component wear rates are normal.

Contamination

There is no indication of any contamination in the

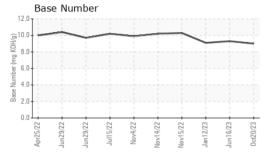
Fluid Condition

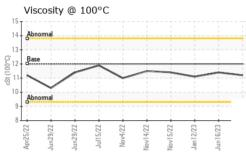
The BN result indicates that there is suitable alkalinity remaining in the oil. The condition of the oil is suitable for further service.

			UZZ JunZUZZ JulZUZZ NovZI	022 Nov2022 Nov2022 Jan2023 Jun2	023 Uct2023	
SAMPLE INFORM	1ATION	method	limit/base	current	history1	history2
Sample Number		Client Info		PCA0108147	PCA0100713	PCA0088219
Sample Date		Client Info		20 Oct 2023	16 Jun 2023	12 Jan 2023
Machine Age	hrs	Client Info		3149	2508	1267
Oil Age	hrs	Client Info		641	200	1267
Oil Changed		Client Info		N/A	Changed	N/A
Sample Status				NORMAL	NORMAL	NORMAL
CONTAMINATION	NC	method	limit/base	current	history1	history2
Fuel		WC Method	>5	<1.0	<1.0	<1.0
Glycol		WC Method		NEG	NEG	NEG
WEAR METALS	5	method	limit/base	current	history1	history2
Iron	ppm	ASTM D5185m	>100	1	4	6
Chromium	ppm	ASTM D5185m	>20	0	0	<1
Nickel	ppm	ASTM D5185m	>4	0	0	<1
Titanium	ppm	ASTM D5185m		0	0	0
Silver	ppm	ASTM D5185m	>3	0	0	0
Aluminum	ppm	ASTM D5185m	>20	<1	0	1
Lead	ppm	ASTM D5185m	>40	<1	2	2
Copper	ppm	ASTM D5185m	>330	0	<1	<1
Tin	ppm	ASTM D5185m	>15	0	<1	<1
Vanadium	ppm	ASTM D5185m		0	0	<1
Cadmium	ppm	ASTM D5185m		0	0	0
ADDITIVES		method	limit/base	current	history1	history2
Boron	ppm	ASTM D5185m	2	22	2	17
Barium	ppm	ASTM D5185m	0	0	2	4
Molybdenum	ppm	ASTM D5185m	50	60	61	64
Manganese	ppm	ASTM D5185m	0	0	<1	<1
Magnesium	ppm	ASTM D5185m	950	880	907	885
Calcium	ppm	ASTM D5185m	1050	1003	1072	1060
Phosphorus	ppm	ASTM D5185m	995	960	1041	962
Zinc	ppm	ASTM D5185m	1180	1190	1214	1199
Sulfur	ppm	ASTM D5185m	2600	3074	3380	3388
CONTAMINANT	ΓS	method	limit/base	current	history1	history2
Silicon	ppm	ASTM D5185m	>25	3	2	3
Sodium	ppm	ASTM D5185m		0	0	<1
Potassium	ppm	ASTM D5185m	>20	0	<1	<1
INFRA-RED		method	limit/base	current	history1	history2
Soot %	%	*ASTM D7844	>3	0.1	0.1	0.1
Nitration	Abs/cm	*ASTM D7624	>20	4.8	5.1	5.1
Sulfation	Abs/.1mm	*ASTM D7415	>30	17.0	17.8	17.1
FLUID DEGRAD	ATION	method	limit/base	current	history1	history2
Oxidation	Abs/.1mm	*ASTM D7414	>25	12.6	13.4	12.7
	mg KOH/g	ASTM D2896		9.0	9.3	9.1
	9 9					



OIL ANALYSIS REPORT

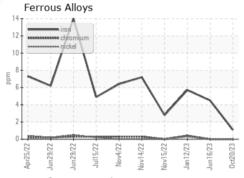


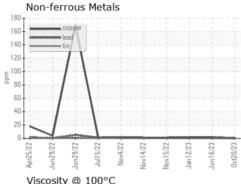


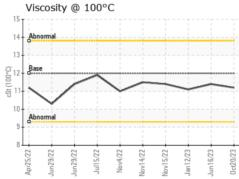
VISUAL		method	limit/base	current	history1	history2
White Metal	scalar	*Visual	NONE	NONE	NONE	NONE
Yellow Metal	scalar	*Visual	NONE	NONE	NONE	NONE
Precipitate	scalar	*Visual	NONE	NONE	NONE	NONE
Silt	scalar	*Visual	NONE	NONE	NONE	NONE
Debris	scalar	*Visual	NONE	NONE	NONE	NONE
Sand/Dirt	scalar	*Visual	NONE	NONE	NONE	NONE
Appearance	scalar	*Visual	NORML	NORML	NORML	NORML
Odor	scalar	*Visual	NORML	NORML	NORML	NORML
Emulsified Water	scalar	*Visual	>0.2	NEG	NEG	NEG
Free Water	scalar	*Visual		NEG	NEG	NEG

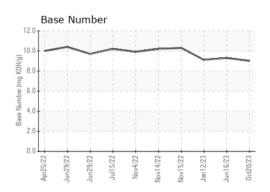
FLUID PROPE	RTIES	method				history2
Visc @ 100°C	cSt	ASTM D445	12.00	11.2	11.4	11.1

GRAPHS













Certificate L2367

Laboratory Sample No. Lab Number

: PCA0108147 : 06001396 Unique Number : 10729756 Test Package : FLEET

: WearCheck USA - 501 Madison Ave., Cary, NC 27513 Received : 08 Nov 2023 : 09 Nov 2023

Diagnosed Diagnostician : Wes Davis

To discuss this sample report, contact Customer Service at 1-800-237-1369.

* - Denotes test methods that are outside of the ISO 17025 scope of accreditation.

PERDUE FARMS - DILLON 2047 HWY 9 WEST

DILLON, SC US 29536

Contact: KEVIN HOOKS kevin.hooks@perdue.com

Submitted By: KEVIN HOOKS

T: (843)841-8069 F: (843)841-8070

Statements of conformity to specifications are based on the simple acceptance decision rule (JCGM 106:2012)