

# **OIL ANALYSIS REPORT**

**Sample Rating Trend** 



NORMAL



Machine Id 10453 Component Diesel Engine

PETRO CANADA DURON SHP 15W40 (11 GAL)

### DIAGNOSIS

#### Recommendation

Resample at the next service interval to monitor.

#### Wear

All component wear rates are normal.

#### Contamination

There is no indication of any contamination in the oil.

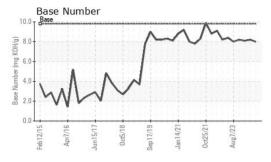
### **Fluid Condition**

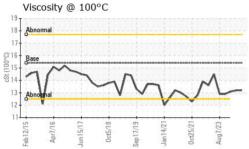
The BN result indicates that there is suitable alkalinity remaining in the oil. The condition of the oil is suitable for further service.

| 52015 Apr2016 Jun2017 Oct2018 Sept2019 Jen2021 Oct2021 Aug2023 |           |               |            |             |             |             |
|--|-----------|---------------|------------|-------------|-------------|-------------|
| SAMPLE INFOR   | MATION    | method        | limit/base | current     | history1    | history2    |
| Sample Number  |           | Client Info   |            | GFL0092489  | GFL0097909  | GFL0094309  |
| Sample Date  |           | Client Info   |            | 10 Nov 2023 | 23 Oct 2023 | 20 Sep 2023 |
| Machine Age  | hrs       | Client Info   |            | 0           | 410         | 267         |
| Oil Age  | hrs       | Client Info   |            | 0           | 410         | 267         |
| Oil Changed  | 0         | Client Info   |            | Changed     | Not Changd  | Not Changd  |
| Sample Status  |           |               |            | NORMAL      | NORMAL      | NORMAL      |
| CONTAMINAT   | ION       | method        | limit/base | current     | history1    | history2    |
| Fuel   |           | WC Method     | >3.0       | <1.0        | <1.0        | <1.0        |
| Glycol   |           | WC Method     |            | NEG         | NEG         | NEG         |
| WEAR METAL   | .S        | method        | limit/base | current     | history1    | history2    |
| Iron   | ppm       | ASTM D5185m   | >75        | 23          | 16          | 3           |
| Chromium   | ppm       | ASTM D5185m   | >5         | <1          | <1          | 0           |
| Nickel   | ppm       | ASTM D5185m   | >4         | <1          | <1          | 0           |
| Titanium   | ppm       | ASTM D5185m   | >2         | <1          | <1          | <1          |
| Silver   | ppm       | ASTM D5185m   | >2         | <1          | 0           | 0           |
| Aluminum   | ppm       | ASTM D5185m   | >15        | 2           | 3           | 0           |
| Lead   | ppm       | ASTM D5185m   | >25        | -<br><1     | <1          | <1          |
| Copper   | ppm       | ASTM D5185m   |            | 1           | <1          | <1          |
| Tin  | ppm       | ASTM D5185m   | >4         | <1          | 0           | 0           |
| Vanadium   | ppm       | ASTM D5185m   | 77         | <1          | 0           | <1          |
| Cadmium  | ppm       | ASTM D5185m   |            | <1          | <1          | <1          |
|  | ррпп      |               |            |             |             |             |
| ADDITIVES  |           | method        | limit/base | current     | history1    | history2    |
| Boron  | ppm       | ASTM D5185m   | 0          | 8           | 10          | 19          |
| Barium   | ppm       | ASTM D5185m   | 0          | <1          | 3           | 0           |
| Molybdenum   | ppm       | ASTM D5185m   | 60         | 64          | 64          | 57          |
| Manganese  | ppm       | ASTM D5185m   | 0          | <1          | 0           | <1          |
| Magnesium  | ppm       | ASTM D5185m   | 1010       | 835         | 818         | 819         |
| Calcium  | ppm       | ASTM D5185m   | 1070       | 1090        | 1072        | 1047        |
| Phosphorus   | ppm       | ASTM D5185m   | 1150       | 977         | 995         | 898         |
| Zinc   | ppm       | ASTM D5185m   | 1270       | 1146        | 1152        | 1113        |
| Sulfur   | ppm       | ASTM D5185m   | 2060       | 2855        | 3524        | 3405        |
| CONTAMINAN   | ITS       | method        | limit/base | current     | history1    | history2    |
| Silicon  | ppm       | ASTM D5185m   | >25        | 10          | 8           | 5           |
| Sodium   | ppm       | ASTM D5185m   |            | 12          | 13          | 2           |
| Potassium  | ppm       | ASTM D5185m   | >20        | 2           | 2           | <1          |
| INFRA-RED  |           | method        | limit/base | current     | history1    | history2    |
| Soot %   | %         | *ASTM D7844   | >6         | 0.5         | 0.3         | 0.1         |
| Nitration  | Abs/cm    | *ASTM D7624   | >20        | 6.3         | 5.9         | 4.1         |
| Sulfation  | Abs/.1mm  | *ASTM D7415   | >30        | 17.9        | 17.2        | 15.7        |
| FLUID DEGRADATION method limit/base current history1 history2  |           |               |            |             |             |             |
| Oxidation  | Abs/.1mm  | *ASTM D7414   | >25        | 12.5        | 12.4        | 10.8        |
| Base Number (BN)   | mg KOH/g  |               |            | 8.0         | 8.2         | 8.1         |
| Dage Harriber (DIV)  | ing Norry | AO I WI DE000 | 0.0        | 0.0         | 0.2         | 0.1         |



## **OIL ANALYSIS REPORT**

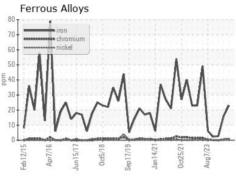


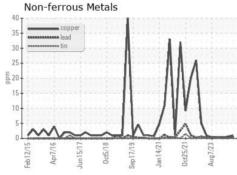


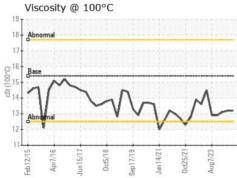
| VISUAL                  |        | method  | limit/base | current | history1 | history2 |
|-------------------------|--------|---------|------------|---------|----------|----------|
| White Metal             | scalar | *Visual | NONE       | NONE    | NONE     | NONE     |
| Yellow Metal            | scalar | *Visual | NONE       | NONE    | NONE     | NONE     |
| Precipitate             | scalar | *Visual | NONE       | NONE    | NONE     | NONE     |
| Silt                    | scalar | *Visual | NONE       | NONE    | NONE     | NONE     |
| Debris                  | scalar | *Visual | NONE       | NONE    | NONE     | NONE     |
| Sand/Dirt               | scalar | *Visual | NONE       | NONE    | NONE     | NONE     |
| Appearance              | scalar | *Visual | NORML      | NORML   | NORML    | NORML    |
| Odor                    | scalar | *Visual | NORML      | NORML   | NORML    | NORML    |
| <b>Emulsified Water</b> | scalar | *Visual | >0.2       | NEG     | NEG      | NEG      |
| Free Water              | scalar | *Visual |            | NEG     | NEG      | NEG      |

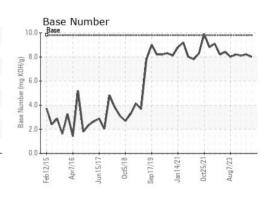
| FLUID PROPE  | RTIES | method    |      |      |      | history2 |
|--------------|-------|-----------|------|------|------|----------|
| Visc @ 100°C | cSt   | ASTM D445 | 15.4 | 13.2 | 13.2 | 13.1     |

#### **GRAPHS**













Certificate L2367

Laboratory Sample No. Lab Number **Unique Number** Test Package : FLEET

: WearCheck USA - 501 Madison Ave., Cary, NC 27513 : GFL0092489 : 06005186 : 10738948

To discuss this sample report, contact Customer Service at 1-800-237-1369.

Received : 13 Nov 2023 Diagnosed : 13 Nov 2023 Diagnostician : Wes Davis

GFL Environmental - 095 - Atlanta West 2699 Cochran Industrial Blvd

Douglasville, GA US 30127-1332 Contact: Darrell Welch darrell.welch@gflenv.com

T: (800)207-6618

\* - Denotes test methods that are outside of the ISO 17025 scope of accreditation. Statements of conformity to specifications are based on the simple acceptance decision rule (JCGM 106:2012)