

OIL ANALYSIS REPORT

Sample Rating Trend



Machine Id **10699**

Component

Diesel Engine

PETRO CANADA DURON SHP 15W40 (5 G

DIAGNOSIS

Recommendation

Resample at the next service interval to monitor.

All component wear rates are normal.

Contamination

There is no indication of any contamination in the

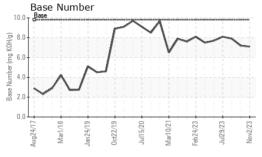
Fluid Condition

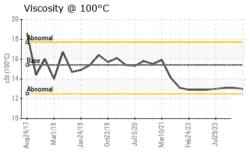
The BN result indicates that there is suitable alkalinity remaining in the oil. The condition of the oil is suitable for further service.

| (AL) | | | | | | | |
|---|----------|----------------------------|--------------|-------------|--------------|--------------|--|
| SAMPLE INFORM | MATION | method | limit/base | current | history1 | history2 | |
| Sample Number | | Client Info | | GFL0088735 | GFL0097952 | GFL0094328 | |
| Sample Date | | Client Info | | 02 Nov 2023 | 23 Oct 2023 | 14 Sep 2023 | |
| Machine Age | hrs | Client Info | | 2358 | 2232 | 1948 | |
| Oil Age | hrs | Client Info | | 423 | 447 | 163 | |
| Oil Changed | | Client Info | | Changed | Not Changd | Not Changd | |
| Sample Status | | | | NORMAL | NORMAL | NORMAL | |
| CONTAMINATION | ON | method | limit/base | current | history1 | history2 | |
| Fuel | | WC Method | >5 | <1.0 | <1.0 | <1.0 | |
| Water | | WC Method | >0.2 | NEG | NEG | NEG | |
| Glycol | | WC Method | | NEG | NEG | NEG | |
| WEAR METALS | 3 | method | limit/base | current | history1 | history2 | |
| Iron | ppm | ASTM D5185m | >100 | 17 | 20 | 11 | |
| Chromium | ppm | ASTM D5185m | >20 | <1 | <1 | <1 | |
| Nickel | ppm | ASTM D5185m | >4 | 0 | <1 | 0 | |
| Titanium | ppm | ASTM D5185m | | <1 | <1 | <1 | |
| Silver | ppm | ASTM D5185m | >3 | 0 | 0 | 0 | |
| Aluminum | ppm | ASTM D5185m | | 2 | 3 | 2 | |
| Lead | ppm | ASTM D5185m | >40 | 2 | 2 | <1 | |
| Copper | ppm | ASTM D5185m | | 2 | 2 | 1 | |
| Tin | ppm | ASTM D5185m | >15 | <1 | <1 | <1 | |
| Vanadium | ppm | ASTM D5185m | | <1 | 0 | <1 | |
| Cadmium | ppm | ASTM D5185m | | 0 | <1 | 0 | |
| ADDITIVES | | method | limit/base | current | history1 | history2 | |
| Boron | ppm | | 0 | 7 | 10 | 11 | |
| Barium | ppm | ASTM D5185m | | 0 | 3 | 0 | |
| Molybdenum | ppm | ASTM D5185m | 60 | 61 | 76 | 63 | |
| Manganese | ppm | ASTM D5185m | | <1 | <1 | <1 | |
| Magnesium | ppm | ASTM D5185m | 1010 | 816 1139 | 915 | 893 | |
| Calcium Phosphorus | ppm | ASTM D5185m ASTM D5185m | 1070 1150 | 912 | 1306 1197 | 1280 1020 | |
| Zinc | ppm | ASTM D5185m | 1270 | 1172 | 1348 | 1277 | |
| Sulfur | ppm | ASTM D5185m | 2060 | 2720 | 4118 | 3771 | |
| CONTAMINAN | ΓS | method | limit/base | current | history1 | history2 | |
| Silicon | ppm | ASTM D5185m | >25 | 6 | 7 | 5 | |
| Sodium | ppm | ASTM D5185m | | 2 | 2 | 4 | |
| Potassium | ppm | ASTM D5185m | >20 | <1 | 2 | 2 | |
| INFRA-RED | | method | limit/base | current | history1 | history2 | |
| Soot % | % | *ASTM D7844 | >3 | 1 | 0.9 | 0.6 | |
| Nitration | Abs/cm | *ASTM D7624 | >20 | 10.8 | 10.3 | 7.9 | |
| Sulfation | Abs/.1mm | *ASTM D7415 | >30 | 20.5 | 19.8 | 18.3 | |
| FLUID DEGRADATION method limit/base current history1 history2 | | | | | | | |
| Oxidation | Abs/.1mm | *ASTM D7414 | >25 | 17.8 | 17.0 | 14.4 | |
| Base Number (BN) | mg KOH/g | ASTM D2896 | 9.8 | 7.1 | 7.2 | 7.9 | |
| | | | | | | | |



OIL ANALYSIS REPORT

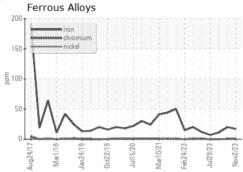


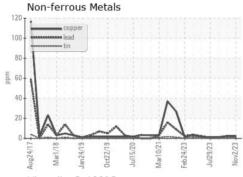


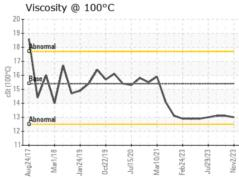
| VISUAL | | method | limit/base | current | history1 | history2 |
|-------------------------|--------|---------|------------|---------|----------|----------|
| White Metal | scalar | *Visual | NONE | NONE | NONE | NONE |
| Yellow Metal | scalar | *Visual | NONE | NONE | NONE | NONE |
| Precipitate | scalar | *Visual | NONE | NONE | NONE | NONE |
| Silt | scalar | *Visual | NONE | NONE | NONE | NONE |
| Debris | scalar | *Visual | NONE | NONE | NONE | NONE |
| Sand/Dirt | scalar | *Visual | NONE | NONE | NONE | NONE |
| Appearance | scalar | *Visual | NORML | NORML | NORML | NORML |
| Odor | scalar | *Visual | NORML | NORML | NORML | NORML |
| Emulsified Water | scalar | *Visual | >0.2 | NEG | NEG | NEG |
| Free Water | scalar | *Visual | | NEG | NEG | NEG |

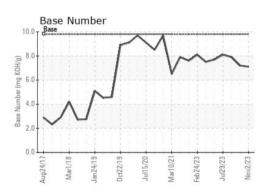
| FLUID PROPE | RHES | method | | | history1 | history2 |
|--------------|------|-----------|------|------|----------|----------|
| Visc @ 100°C | cSt | ASTM D445 | 15.4 | 13.0 | 13.1 | 13.1 |

GRAPHS













Certificate L2367

Laboratory Sample No. Lab Number Unique Number : 10752127

: GFL0088735 : 06012983 Test Package : FLEET

: WearCheck USA - 501 Madison Ave., Cary, NC 27513 Received : 20 Nov 2023 Diagnosed

: 21 Nov 2023 Diagnostician : Wes Davis

GFL Environmental - 010 - Stockbridge

1280 Rum Creek Parkway Stockbridge, GA US 30281

Contact: JOSHUA TINKER joshuatinker@gflenv.com

To discuss this sample report, contact Customer Service at 1-800-237-1369.

* - Denotes test methods that are outside of the ISO 17025 scope of accreditation.

Statements of conformity to specifications are based on the simple acceptance decision rule (JCGM 106:2012)

T:

F: