

OIL ANALYSIS REPORT

Area (89818X) Walgreens - Tractor [Walgreens - Tractor] 136A68030

Diesel Engine

PETRO CANADA DURON SHP 10W30 (11 GAL)

DIAGNOSIS

Recommendation

Resample at the next service interval to monitor.

Wear

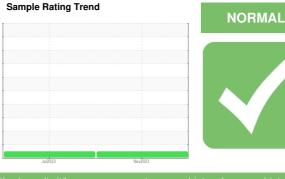
All component wear rates are normal.

Contamination

There is no indication of any contamination in the oil.

Fluid Condition

The BN result indicates that there is suitable alkalinity remaining in the oil. The condition of the oil is suitable for further service.



| SAMPLE INFORM | NATION | method | limit/base | current | history1 | history2 |
|---------------|---------------|-------------|------------|-------------|-------------|----------|
| Sample Number | | Client Info | | PCA0110543 | PCA0093501 | |
| Sample Date | | Client Info | | 13 Nov 2023 | 05 Jul 2023 | |
| Machine Age | mls | Client Info | | 218032 | 201822 | |
| Oil Age | mls | Client Info | | 16210 | 201822 | |
| Oil Changed | | Client Info | | Changed | Changed | |
| Sample Status | | | | NORMAL | NORMAL | |
| CONTAMINATI | ON | method | limit/base | current | history1 | history2 |
| Fuel | | WC Method | >5 | <1.0 | <1.0 | |
| Water | | WC Method | >0.2 | NEG | NEG | |
| Glycol | | WC Method | | NEG | NEG | |
| WEAR METALS | S | method | limit/base | current | history1 | history2 |
| Iron | ppm | ASTM D5185m | >80 | 35 | 18 | |
| Chromium | ppm | ASTM D5185m | >5 | 1 | <1 | |
| Nickel | ppm | ASTM D5185m | >2 | <1 | <1 | |
| Titanium | ppm | ASTM D5185m | | 12 | 4 | |
| Silver | ppm | ASTM D5185m | >3 | <1 | 0 | |
| Aluminum | ppm | ASTM D5185m | >30 | 5 | 1 | |
| Lead | ppm | ASTM D5185m | >30 | 0 | 0 | |
| Copper | ppm | ASTM D5185m | >150 | 3 | <1 | |
| Tin | ppm | ASTM D5185m | >5 | <1 | <1 | |
| Vanadium | ppm | ASTM D5185m | | <1 | 0 | |
| Cadmium | ppm | ASTM D5185m | | 0 | 0 | |
| ADDITIVES | | method | limit/base | current | history1 | history2 |
| Boron | ppm | ASTM D5185m | 2 | 9 | 15 | |
| Barium | ppm | ASTM D5185m | 0 | 0 | 0 | |
| Molybdenum | ppm | ASTM D5185m | 50 | 45 | 53 | |
| Manganese | ppm | ASTM D5185m | 0 | <1 | <1 | |
| Magnesium | ppm | ASTM D5185m | 950 | 765 | 794 | |
| Calcium | ppm | ASTM D5185m | 1050 | 1144 | 1182 | |
| Phosphorus | ppm | ASTM D5185m | 995 | 962 | 1009 | |
| Zinc | ppm | ASTM D5185m | 1180 | 1133 | 1195 | |
| Sulfur | ppm | ASTM D5185m | 2600 | 2871 | 3449 | |
| CONTAMINAN | TS | method | limit/base | current | history1 | history2 |
| Silicon | ppm | ASTM D5185m | >20 | 7 | 3 | |
| Sodium | ppm | ASTM D5185m | | 4 | 0 | |
| Potassium | ppm | ASTM D5185m | >20 | 6 | 2 | |
| INFRA-RED | | method | limit/base | current | history1 | history2 |
| Soot % | % | *ASTM D7844 | >3 | 0.8 | 0.3 | |
| Nitration | Abs/cm | *ASTM D7624 | >20 | 12.5 | 6.8 | |
| Sulfation | Abs/.1mm | *ASTM D7415 | >30 | 24.7 | 18.1 | |
| FLUID DEGRAD | ATION | method | limit/base | current | history1 | history2 |
| Oxidation | Abs/.1mm | *ASTM D7414 | >25 | 22.1 | 13.6 | |

5.1

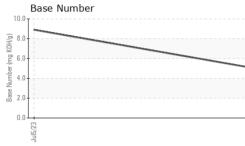
Base Number (BN) mg KOH/g ASTM D2896

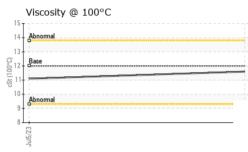
8.9

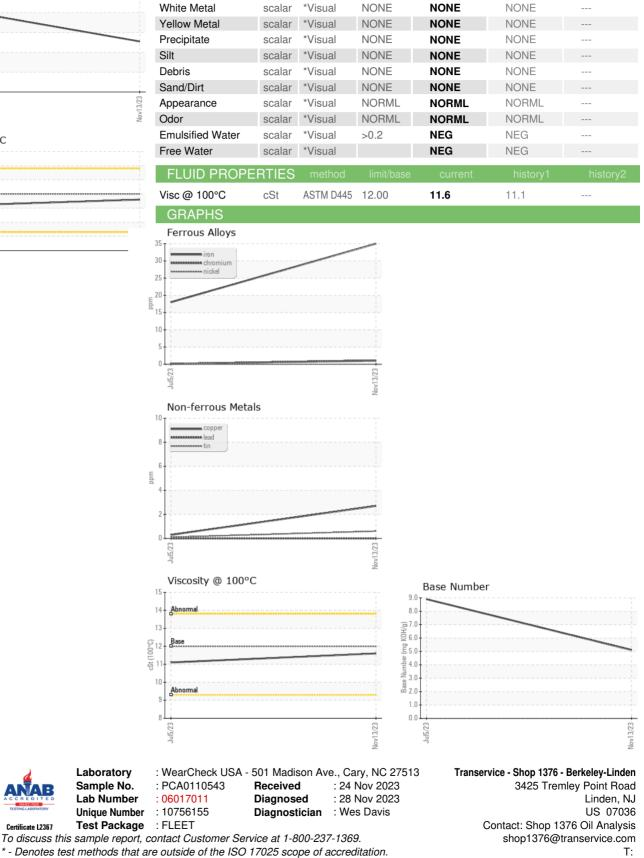


OIL ANALYSIS REPORT

VISUAL







* - Denotes test methods that are outside of the ISO 17025 scope of accreditation.

Statements of conformity to specifications are based on the simple acceptance decision rule (JCGM 106:2012)

Certificate L2367

F: