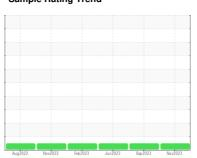


# **OIL ANALYSIS REPORT**

### Sample Rating Trend









# DIAGNOSIS

### Recommendation

Resample at the next service interval to monitor.

#### Wear

All component wear rates are normal.

### Contamination

There is no indication of any contamination in the oil

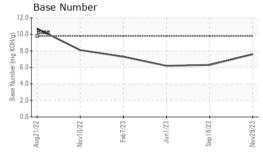
### **Fluid Condition**

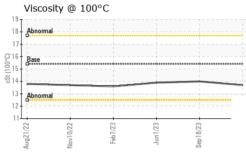
The BN result indicates that there is suitable alkalinity remaining in the oil. The condition of the oil is suitable for further service.

		Aug2022	Nov2022 Feb2023	Jun2023 Sep2023	Nov2023	
SAMPLE INFORI	MATION	method	limit/base	current	history1	history2
Sample Number		Client Info		GFL0097690	GFL0087260	GFL0072948
Sample Date		Client Info		29 Nov 2023	18 Sep 2023	01 Jun 2023
Machine Age	hrs	Client Info		13597	13013	12091
Oil Age	hrs	Client Info		566	650	880
Oil Changed		Client Info		Changed	Changed	Changed
Sample Status				NORMAL	NORMAL	NORMAL
CONTAMINAT	ION	method	limit/base	current	history1	history2
Fuel		WC Method	>3.0	<1.0	<1.0	<1.0
Water		WC Method	>0.2	NEG	NEG	NEG
Glycol		WC Method		NEG	NEG	NEG
WEAR METAL	S	method	limit/base	current	history1	history2
Iron	ppm	ASTM D5185m	>90	9	15	13
Chromium	ppm	ASTM D5185m	>20	<1	0	<1
Nickel	ppm	ASTM D5185m	>2	<1	0	0
Titanium	ppm	ASTM D5185m	>2	<1	0	<1
Silver	ppm	ASTM D5185m	>2	0	0	0
Aluminum	ppm	ASTM D5185m	>20	2	<1	2
Lead	ppm	ASTM D5185m	>40	<1	<1	0
Copper	ppm	ASTM D5185m	>330	1	1	<1
Tin	ppm	ASTM D5185m	>15	<1	<1	<1
Vanadium	ppm	ASTM D5185m		<1	0	<1
Cadmium	ppm	ASTM D5185m		0	0	<1
ADDITIVES		method	limit/base	current	history1	history2
Boron	ppm	ASTM D5185m	0	2	1	3
Barium	ppm	ASTM D5185m	0	0	0	0
Molybdenum	ppm	ASTM D5185m	60	59	62	61
Manganese	ppm	ASTM D5185m	0	<1	0	<1
Magnesium	ppm	ASTM D5185m	1010	963	1011	1001
Calcium	ppm	ASTM D5185m	1070	1074	1160	1147
Phosphorus	ppm	ASTM D5185m	1150	1042	1073	1069
Zinc	ppm	ASTM D5185m	1270	1282	1393	1331
Sulfur	ppm	ASTM D5185m	2060	2770	3123	3585
CONTAMINAN	TS	method	limit/base	current	history1	history2
Silicon	ppm	ASTM D5185m	>25	5	4	4
Sodium	ppm	ASTM D5185m		4	8	6
Potassium	ppm	ASTM D5185m	>20	2	<1	2
INFRA-RED		method	limit/base	current	history1	history2
Soot %	%	*ASTM D7844	>6	0.2	0.3	0.4
Nitration	Abs/cm	*ASTM D7624	>20	8.0	9.6	9.1
Sulfation	Abs/.1mm	*ASTM D7415	>30	19.1	20.7	22.0
FLUID DEGRAI	DATION	method	limit/base	current	history1	history2
Oxidation	Abs/.1mm	*ASTM D7414	>25	15.8	17.7	19.6
Caldation				. 5.5		
Base Number (BN)	mg KOH/g	ASTM D2896	9.8	7.6	6.3	6.2



## **OIL ANALYSIS REPORT**

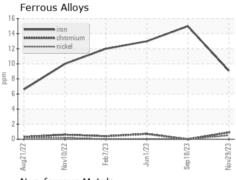


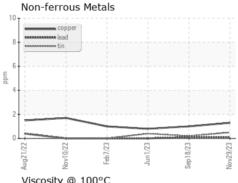


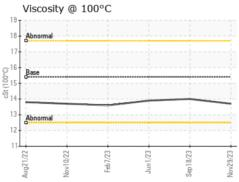
VISUAL		method	limit/base			history2
White Metal	scalar	*Visual	NONE	NONE	NONE	NONE
Yellow Metal	scalar	*Visual	NONE	NONE	NONE	NONE
Precipitate	scalar	*Visual	NONE	NONE	NONE	NONE
Silt	scalar	*Visual	NONE	NONE	NONE	NONE
Debris	scalar	*Visual	NONE	NONE	NONE	NONE
Sand/Dirt	scalar	*Visual	NONE	NONE	NONE	NONE
Appearance	scalar	*Visual	NORML	NORML	NORML	NORML
Odor	scalar	*Visual	NORML	NORML	NORML	NORML
<b>Emulsified Water</b>	scalar	*Visual	>0.2	NEG	NEG	NEG
Free Water	scalar	*Visual		NEG	NEG	NEG

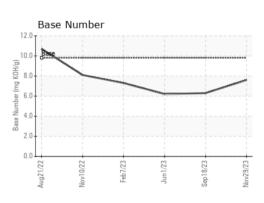
FLUID PROP	EKIIES	method	ilmivbase		nistory i	nistoryz
Visc @ 100°C	cSt	ASTM D445	15.4	13.7	14.0	13.9

### **GRAPHS**











Certificate L2367

Laboratory Sample No. Lab Number **Unique Number** Test Package : FLEET

: GFL0097690 : 06025986 : 10775777

To discuss this sample report, contact Customer Service at 1-800-237-1369.

: WearCheck USA - 501 Madison Ave., Cary, NC 27513 Received Diagnosed

: 06 Dec 2023 : 07 Dec 2023 Diagnostician : Wes Davis

GFL Environmental - 405 - Arbor Hills

7400 Napier Rd NORTHVILLE, MI US 48168

Contact: John Nahal

jnahal@gflenv.com T:

\* - Denotes test methods that are outside of the ISO 17025 scope of accreditation. Statements of conformity to specifications are based on the simple acceptance decision rule (JCGM 106:2012)

F: