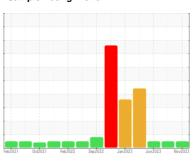


OIL ANALYSIS REPORT

Sample Rating Trend



NORMAL



Machine Id 1926737

Component

Rear Differential

PETRO CANADA TRAXON SYNTHETIC 75W90 (--- QTS)

DIAGNOSIS

Recommendation

Resample at the next service interval to monitor.

Wear

All component wear rates are normal.

Contamination

There is no indication of any contamination in the oil

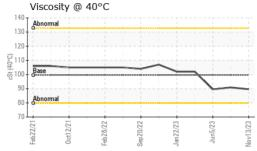
Fluid Condition

The condition of the oil is acceptable for the time in service.

		Feb2021	UCIZUZ1 Fe02UZZ	Sep2022 Jan2023 Jun2023	Nov2023	
SAMPLE INFOR	MATION	method	limit/base	current	history1	history2
Sample Number		Client Info		PCA0112389	PCA0101084	PCA0099923
Sample Date		Client Info		13 Nov 2023	29 Aug 2023	05 Jun 2023
Machine Age	mls	Client Info		371882	353177	333131
Oil Age	mls	Client Info		371882	353177	333131
Oil Changed		Client Info		Not Changd	Not Changd	Not Changd
Sample Status				NORMAL	NORMAL	NORMAL
CONTAMINAT	ION	method	limit/base	current	history1	history2
Water		WC Method	>.2	NEG	NEG	NEG
WEAR METAL	S	method	limit/base	current	history1	history2
Iron	ppm	ASTM D5185m	>500	204	173	160
Chromium	ppm	ASTM D5185m	>10	2	1	1
Nickel	ppm	ASTM D5185m	>10	11	10	9
Titanium	ppm	ASTM D5185m	-	<1	0	<1
Silver	ppm	ASTM D5185m		0	0	0
Aluminum	ppm	ASTM D5185m	>25	2	2	1
Lead	ppm	ASTM D5185m	>25	0	0	0
		ASTM D5185m	>100	3	2	2
Copper	ppm					
Tin	ppm	ASTM D5185m	>10	0	0	0
Vanadium	ppm	ASTM D5185m		<1	<1	0
Cadmium	ppm	ASTM D5185m		<1	0	0
ADDITIVES		method	limit/base	current	history1	history2
Boron	ppm	ASTM D5185m	328	334	293	368
Barium	ppm	ASTM D5185m	1	0	0	0
Molybdenum	ppm	ASTM D5185m		<1	<1	<1
Manganese	ppm	ASTM D5185m		5	4	4
Magnesium	ppm	ASTM D5185m	1	3	0	<1
Calcium	ppm	ASTM D5185m	7	8	0	5
Phosphorus	ppm	ASTM D5185m	1145	1235	1259	1351
Zinc	ppm	ASTM D5185m	3	0	0	17
Sulfur	ppm	ASTM D5185m	17909	24704	23304	26270
CONTAMINAN	TS	method	limit/base	current	history1	history2
Silicon	ppm	ASTM D5185m	>75	16	11	12
Sodium	ppm	ASTM D5185m		<1	2	2
Potassium	ppm	ASTM D5185m		2	0	<1
VISUAL		method	limit/base	current	history1	history2
White Metal	scalar	*Visual	NONE	NONE	NONE	NONE
Yellow Metal	scalar	*Visual	NONE	NONE	NONE	NONE
Precipitate	scalar	*Visual	NONE	NONE	NONE	NONE
Silt	scalar	*Visual	NONE	LIGHT	LIGHT	NONE
Debris	scalar	*Visual	NONE	NONE	NONE	NONE
Sand/Dirt	scalar	*Visual	NONE	NONE	NONE	NONE
Appearance	scalar	*Visual	NORML	NORML	NORML	NORML
Odor	scalar	*Visual	NORML	NORML	NORML	NORML
Emulsified Water	scalar	*Visual	>.2	NEG	NEG	NEG
Free Water	scalar	*Visual		NEG	NEG	NEG

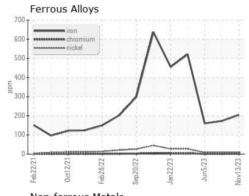


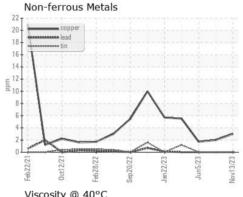
OIL ANALYSIS REPORT

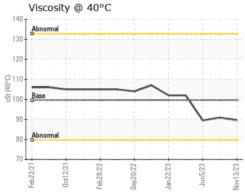


FLUID PROP	ERTIES	method	limit/base	current	history1	history2
Visc @ 40°C	cSt	ASTM D445	99.6	89.6	90.9	89.5
SAMPLE IMAGES		method	limit/base	current	history1	history2
Color				no image	no image	no image
Bottom				no image	no image	no image

GRAPHS











Certificate L2367

Report Id: PERGEODE [WUSCAR] 06037127 (Generated: 12/22/2023 08:59:12) Rev: 1

Laboratory Sample No. Lab Number Unique Number : 10792356

: 06037127

To discuss this sample report, contact Customer Service at 1-800-237-1369.

: PCA0112389 Test Package : FLEET

: WearCheck USA - 501 Madison Ave., Cary, NC 27513 Recieved : 15 Dec 2023 Diagnosed : 20 Dec 2023 Diagnostician : Jonathan Hester

PERDUE FARMS - GEORGETOWN

20621 SAVANAH RD GEORGETOWN, DE

US 19947

Contact: ROBERT LOCKWOOD

Robert.Lockwood@Perdue.com T:

* - Denotes test methods that are outside of the ISO 17025 scope of accreditation. Statements of conformity to specifications are based on the simple acceptance decision rule (JCGM 106:2012)

Submitted By: ?

F: