

OIL ANALYSIS REPORT

Sample Rating Trend







Component

Machine Id **4652M Diesel Engine**

PETRO CANADA DURON SHP 15W40 (--- GAL)

DIAGNOSIS

Recommendation

Resample at the next service interval to monitor.

All component wear rates are normal.

Contamination

There is no indication of any contamination in the

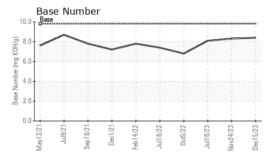
Fluid Condition

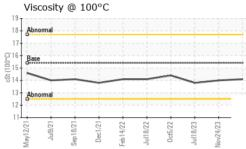
The BN result indicates that there is suitable alkalinity remaining in the oil. The condition of the oil is suitable for further service.

CAMPI E INFORM		May2021 Jul20		022 Jul2022 Oct2022 Jul2023 Nova		histor O
SAMPLE INFORM	IA HUN		limit/base	current	history1	history2
Sample Number		Client Info		GFL0105692	GFL0089156	GFL0086645
Sample Date		Client Info		15 Dec 2023	24 Nov 2023	18 Jul 2023
Machine Age	hrs	Client Info		17025	16864	15907
Oil Age	hrs	Client Info		16864	2600	13580
Oil Changed		Client Info		Changed	Changed	Changed
Sample Status				NORMAL	NORMAL	NORMAL
CONTAMINATION	ON	method	limit/base	current	history1	history2
Fuel		WC Method	>3.0	<1.0	<1.0	<1.0
Water		WC Method	>0.2	NEG	NEG	NEG
Glycol		WC Method		NEG	NEG	NEG
WEAR METALS	3	method	limit/base	current	history1	history2
Iron	ppm	ASTM D5185m	>90	20	14	17
Chromium	ppm	ASTM D5185m	>20	1	<1	1
Nickel	ppm	ASTM D5185m	>2	<1	2	0
Titanium	ppm	ASTM D5185m	>2	0	0	0
Silver	ppm	ASTM D5185m	>2	<1	<1	<1
Aluminum	ppm	ASTM D5185m	>20	2	2	2
Lead	ppm	ASTM D5185m	>40	0	0	0
Copper	ppm	ASTM D5185m	>330	<1	2	<1
Tin	ppm	ASTM D5185m	>15	<1	<1	0
Vanadium	ppm	ASTM D5185m		0	0	0
Cadmium	ppm	ASTM D5185m		0	0	<1
ADDITIVES		method	limit/base	current	history1	history2
Boron	ppm	ASTM D5185m	0	2	4	4
Barium	ppm	ASTM D5185m	0	0	0	0
Molybdenum	ppm	ASTM D5185m	60	61	55	55
Manganese	ppm	ASTM D5185m	0	<1	<1	<1
Magnesium	ppm	ASTM D5185m	1010	971	909	903
Calcium	ppm	ASTM D5185m	1070	1070	1046	1003
Phosphorus	ppm	ASTM D5185m	1150	1096	1092	956
Zinc	ppm	ASTM D5185m	1270	1307	1251	1225
Sulfur	ppm	ASTM D5185m	2060	3084	2999	3380
CONTAMINANT	ΓS	method	limit/base	current	history1	history2
Silicon	ppm	ASTM D5185m	>25	3	3	3
Sodium	ppm	ASTM D5185m		4	4	5
Potassium	ppm	ASTM D5185m	>20	2	2	3
INFRA-RED		method	limit/base	current	history1	history2
Soot %	%	*ASTM D7844	>6	0.6	0.5	0.4
Nitration	Abs/cm	*ASTM D7624	>20	7.9	7.2	6.9
Sulfation	Abs/.1mm	*ASTM D7415	>30	19.8	19.7	19.7
FLUID DEGRAD	ATION	method	limit/base	current	history1	history2
I LOID DEGITION						
Oxidation	Abs/.1mm	*ASTM D7414	>25	15.7	15.0	15.2
	Abs/.1mm mg KOH/g	*ASTM D7414 ASTM D2896	>25 9.8	15.7 8.4	15.0 8.3	15.2 8.1



OIL ANALYSIS REPORT

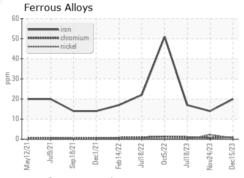


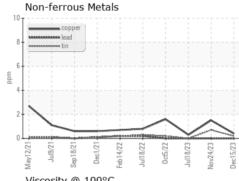


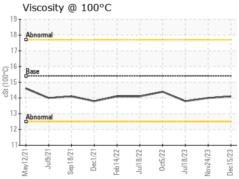
VISUAL		method	limit/base	current	history1	history2
White Metal	scalar	*Visual	NONE	NONE	NONE	NONE
Yellow Metal	scalar	*Visual	NONE	NONE	NONE	NONE
Precipitate	scalar	*Visual	NONE	NONE	NONE	NONE
Silt	scalar	*Visual	NONE	NONE	NONE	NONE
Debris	scalar	*Visual	NONE	NONE	NONE	NONE
Sand/Dirt	scalar	*Visual	NONE	NONE	NONE	NONE
Appearance	scalar	*Visual	NORML	NORML	NORML	NORML
Odor	scalar	*Visual	NORML	NORML	NORML	NORML
Emulsified Water	scalar	*Visual	>0.2	NEG	NEG	NEG
Free Water	scalar	*Visual		NEG	NEG	NEG

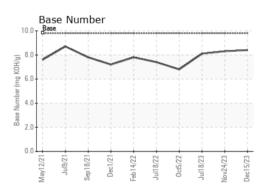
FLUID PROPE	ERTIES	method				history2
Visc @ 100°C	cSt	ASTM D445	15.4	14.1	14.0	13.8

GRAPHS













Certificate L2367

Laboratory Sample No. Lab Number **Unique Number**

: 06039103 : 10794332 Test Package : FLEET

: WearCheck USA - 501 Madison Ave., Cary, NC 27513 : GFL0105692 Recieved : 19 Dec 2023 : 20 Dec 2023 Diagnosed

Diagnostician : Wes Davis

GFL Environmental - 415 - Michigan East

6200 Elmridge Sterling Heights, MI US 48313 Contact: Frank Wolak

fwolak@gflenv.com T: (586)825-9514

To discuss this sample report, contact Customer Service at 1-800-237-1369. * - Denotes test methods that are outside of the ISO 17025 scope of accreditation.

Statements of conformity to specifications are based on the simple acceptance decision rule (JCGM 106:2012)