

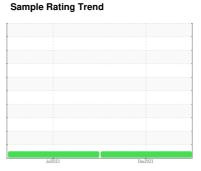
OIL ANALYSIS REPORT

{UNASSIGNED}

Autocar

Component **Diesel Engine**

PETRO CANADA DURON SHP 15W40 (--- GAL)





DIAGNOSIS

Recommendation

Resample at the next service interval to monitor. Please specify the component make and model with your next sample.

All component wear rates are normal.

Contamination

There is no indication of any contamination in the oil.

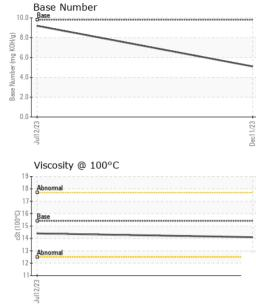
Fluid Condition

The BN result indicates that there is suitable alkalinity remaining in the oil. The condition of the oil is suitable for further service.

GAL)			Jul2023	Dec2023		
SAMPLE INFOR	MATION	method	limit/base	current	history1	history2
Sample Number		Client Info		GFL0103597	GFL0085310	
Sample Date		Client Info		11 Dec 2023	12 Jul 2023	
Machine Age	hrs	Client Info		0	0	
Oil Age	hrs	Client Info		595	0	
Oil Changed		Client Info		N/A	N/A	
Sample Status				NORMAL	NORMAL	
CONTAMINAT	ION	method	limit/base	current	history1	history2
Fuel		WC Method	>5	<1.0	<1.0	
Water		WC Method	>0.2	NEG	NEG	
Glycol		WC Method		NEG	NEG	
WEAR METAL	S	method	limit/base	current	history1	history2
Iron	ppm	ASTM D5185m	>100	32	6	
Chromium	ppm	ASTM D5185m	>20	1	<1	
Nickel	ppm	ASTM D5185m	>4	<1	0	
Titanium	ppm	ASTM D5185m		<1	0	
Silver	ppm	ASTM D5185m	>3	0	0	
Aluminum	ppm	ASTM D5185m	>20	8	3	
Lead	ppm	ASTM D5185m	>40	1	0	
Copper	ppm	ASTM D5185m	>330	7	<1	
Tin	ppm	ASTM D5185m	>15	0	0	
Vanadium	ppm	ASTM D5185m		<1	0	
Cadmium	ppm	ASTM D5185m		0	0	
ADDITIVES		method	limit/base	current	history1	history2
Boron	ppm	ASTM D5185m	0	4	3	
Barium	ppm	ASTM D5185m	0	0	0	
Molybdenum	ppm	ASTM D5185m	60	59	60	
Manganese	ppm	ASTM D5185m	0	<1	<1	
Magnesium	ppm	ASTM D5185m	1010	938	889	
Calcium	ppm	ASTM D5185m	1070	1055	1075	
Phosphorus	ppm	ASTM D5185m	1150	898	1012	
Zinc	ppm	ASTM D5185m	1270	1237	1215	
Sulfur	ppm	ASTM D5185m	2060	2874	3207	
CONTAMINAN	ITS	method	limit/base	current	history1	history2
Silicon	ppm	ASTM D5185m	>25	6	3	
Sodium	ppm	ASTM D5185m		5	0	
Potassium	ppm	ASTM D5185m	>20	2	1	
INFRA-RED		method	limit/base	current	history1	history2
Soot %	%	*ASTM D7844	>3	1.6	0.3	
Nitration	Abs/cm	*ASTM D7624	>20	11.8	6.2	
Sulfation	Abs/.1mm	*ASTM D7415	>30	24.6	18.4	
FLUID DEGRA	OATION	method	limit/base	current	history1	history2
Oxidation	Abs/.1mm	*ASTM D7414	>25	21.5	14.2	
Base Number (BN)	mg KOH/g	ASTM D2896	9.8	5.1	9.2	



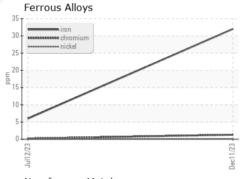
OIL ANALYSIS REPORT

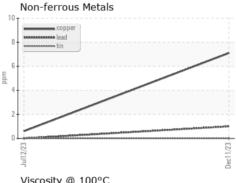


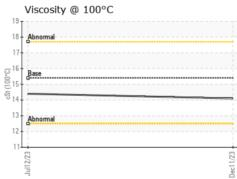
VISUAL		method	limit/base	current	history1	history2
White Metal	scalar	*Visual	NONE	NONE	NONE	
Yellow Metal	scalar	*Visual	NONE	NONE	NONE	
Precipitate	scalar	*Visual	NONE	NONE	NONE	
Silt	scalar	*Visual	NONE	NONE	NONE	
Debris	scalar	*Visual	NONE	NONE	NONE	
Sand/Dirt	scalar	*Visual	NONE	NONE	NONE	
Appearance	scalar	*Visual	NORML	NORML	NORML	
Odor	scalar	*Visual	NORML	NORML	NORML	
Emulsified Water	scalar	*Visual	>0.2	NEG	NEG	
Free Water	scalar	*Visual		NEG	NEG	

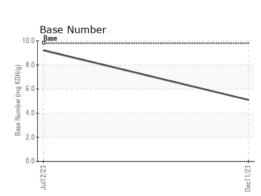
FLUID PROPE	ERITES	method	limit/base		history1	history2
Visc @ 100°C	cSt	ASTM D445	15.4	14.1	14.4	

GRAPHS











Certificate L2367

Laboratory Sample No. Lab Number Unique Number : 10795187

Test Package : FLEET

: GFL0103597 : 06039958

: WearCheck USA - 501 Madison Ave., Cary, NC 27513 Recieved : 19 Dec 2023 Diagnosed

: 20 Dec 2023 Diagnostician : Wes Davis

GFL Environmental - 958 - Tri County HC Morton

1090 W. Jefferson St. Morton, IL US 61550

Contact: Bryan Link blink@gflenv.com

T: F:

To discuss this sample report, contact Customer Service at 1-800-237-1369.

* - Denotes test methods that are outside of the ISO 17025 scope of accreditation. Statements of conformity to specifications are based on the simple acceptance decision rule (JCGM 106:2012)