

OIL ANALYSIS REPORT

Sample Rating Trend

NORMAL



Machine Id 222034 Component Diesel Engine Fluid

PETRO CANADA DURON SHP 15W40 (--- GAL)

DIAGNOSIS

Recommendation

Resample at the next service interval to monitor.

Wear

All component wear rates are normal.

Contamination

There is no indication of any contamination in the oil

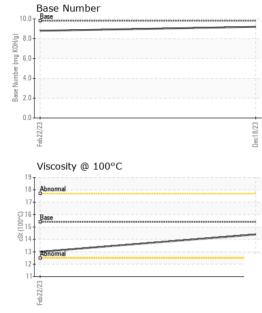
Fluid Condition

The BN result indicates that there is suitable alkalinity remaining in the oil. The condition of the oil is suitable for further service.

14 3111 13 W 1 0 (- GAL)		Feb 2023	Dec2023		
SAMPLE INFOR	MATION	method	limit/base	current	history1	history2
Sample Number		Client Info		GFL0105707	GFL0073841	
Sample Date		Client Info		18 Dec 2023	22 Feb 2023	
Machine Age	hrs	Client Info		14946	14944	
Oil Age	hrs	Client Info		0	14944	
Oil Changed		Client Info		Not Changd	Changed	
Sample Status				NORMAL	NORMAL	
CONTAMINAT	ION	method	limit/base	current	history1	history2
Fuel		WC Method	>5	<1.0	<1.0	
Water		WC Method	>0.2	NEG	NEG	
Glycol		WC Method		NEG	NEG	
WEAR METAL	.S	method	limit/base	current	history1	history2
Iron	ppm	ASTM D5185m	>80	4	18	
Chromium	ppm	ASTM D5185m	>5	<1	1	
Nickel	ppm	ASTM D5185m	>2	<1	0	
Titanium	ppm	ASTM D5185m		0	0	
Silver	ppm	ASTM D5185m	>3	0	0	
Aluminum	ppm	ASTM D5185m	>30	2	2	
Lead	ppm	ASTM D5185m	>30	0	<1	
Copper	ppm	ASTM D5185m	>150	12	<1	
Tin	ppm	ASTM D5185m	>5	0	<1	
Vanadium	ppm	ASTM D5185m		0	0	
Cadmium	ppm	ASTM D5185m		0	0	
ADDITIVES		method	limit/base	current	history1	history2
Boron	ppm	ASTM D5185m	0	18	3	
Barium	ppm	ASTM D5185m	0	0	<1	
Molybdenum	ppm	ASTM D5185m	60	62	56	
Manganese	ppm	ASTM D5185m	0	0	<1	
Magnesium	ppm	ASTM D5185m	1010	887	791	
Calcium	ppm	ASTM D5185m	1070	985	1002	
Phosphorus	ppm	ASTM D5185m	1150	858	902	
Zinc	ppm	ASTM D5185m	1270	1124	1101	
Sulfur	ppm	ASTM D5185m	2060	2718	2974	
CONTAMINAN	ITS	method	limit/base	current	history1	history2
Silicon	ppm	ASTM D5185m	>20	9	3	
Sodium	ppm	ASTM D5185m		0	3	
Potassium	ppm	ASTM D5185m	>20	1	2	
INFRA-RED		method	limit/base	current	history1	history2
Soot %	%	*ASTM D7844	>3	0.1	1	
Nitration	Abs/cm	*ASTM D7624	>20	4.5	10.5	
Sulfation	Abs/.1mm	*ASTM D7415	>30	17.8	21.3	
FLUID DEGRAI	NOITAC	method	limit/base	current	history1	history2
Oxidation	Abs/.1mm	*ASTM D7414	>25	13.3	19.3	
Base Number (BN)	mg KOH/g	ASTM D2896	9.8	9.2	8.8	
. ,						

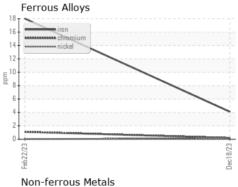


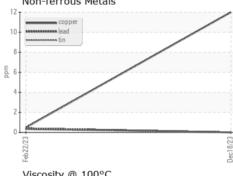
OIL ANALYSIS REPORT

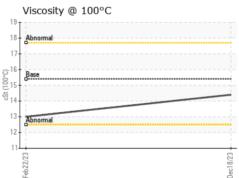


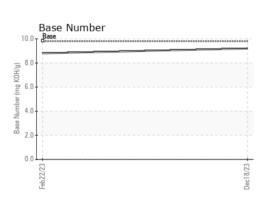
VISUAL		method	limit/base	current	history1	history2
White Metal	scalar	*Visual	NONE	NONE	NONE	
Yellow Metal	scalar	*Visual	NONE	NONE	NONE	
Precipitate	scalar	*Visual	NONE	NONE	NONE	
Silt	scalar	*Visual	NONE	NONE	NONE	
Debris	scalar	*Visual	NONE	NONE	NONE	
Sand/Dirt	scalar	*Visual	NONE	NONE	NONE	
Appearance	scalar	*Visual	NORML	NORML	NORML	
Odor	scalar	*Visual	NORML	NORML	NORML	
Emulsified Water	scalar	*Visual	>0.2	NEG	NEG	
Free Water	scalar	*Visual		NEG	NEG	

FLUID PROPE	ERITES	method	ilmit/base	current	nistory i	nistory2
Visc @ 100°C	cSt	ASTM D445	15.4	14.4	13.0	













Laboratory Sample No. Lab Number Unique Number : 10795456

: WearCheck USA - 501 Madison Ave., Cary, NC 27513 : GFL0105707 : 06040227

Recieved Diagnosed

: 20 Dec 2023 : 21 Dec 2023 Diagnostician : Sean Felton

Test Package : FLEET (Additional Tests: FT-IR(Diff)) To discuss this sample report, contact Customer Service at 1-800-237-1369.

* - Denotes test methods that are outside of the ISO 17025 scope of accreditation. Statements of conformity to specifications are based on the simple acceptance decision rule (JCGM 106:2012)

GFL Environmental - 415 - Michigan East

6200 Elmridge Sterling Heights, MI US 48313 Contact: Frank Wolak fwolak@gflenv.com T: (586)825-9514