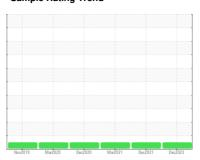


OIL ANALYSIS REPORT

Sample Rating Trend



NORMAL



Blue Bird 2279

Component

Diesel Engine

Diesel Engine

PETRO CANADA DURON SHP 10W30 (--- GAL)

DIAGNOSIS

Recommendation

Resample at the next service interval to monitor.

Wear

All component wear rates are normal.

Contamination

There is no indication of any contamination in the oil

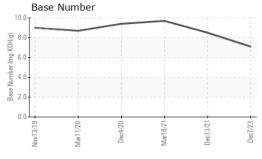
Fluid Condition

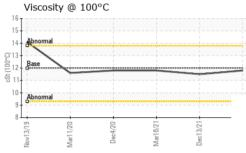
The BN result indicates that there is suitable alkalinity remaining in the oil. The condition of the oil is suitable for further service.

GAL)		Nov2019	Mar2020 Dec2020	Mar2021 Dec2021	Dec2023	
SAMPLE INFOF	RMATION	method	limit/base	current	history1	history2
Sample Number		Client Info		PCA0091618	PCA0045372	PCA0013064
Sample Date		Client Info		07 Dec 2023	13 Dec 2021	18 Mar 2021
Machine Age	mls	Client Info		135358	124375	120157
Oil Age	mls	Client Info		10983	4218	1498
Oil Changed		Client Info		Changed	Changed	Not Changd
Sample Status				NORMAL	NORMAL	NORMAL
CONTAMINAT	TION	method	limit/base	current	history1	history2
Fuel		WC Method	>3.0	<1.0	<1.0	<1.0
Water		WC Method	>0.2	NEG	NEG	NEG
Glycol		WC Method		NEG	NEG	NEG
WEAR METAL	_S	method	limit/base	current	history1	history2
Iron	ppm	ASTM D5185m	>130	32	26	8
Chromium	ppm	ASTM D5185m	>10	1	1	<1
Nickel	ppm	ASTM D5185m	>4	0	1	0
Titanium	ppm	ASTM D5185m	>2	0	0	0
Silver	ppm	ASTM D5185m	>2	0	<1	<1
Aluminum	ppm	ASTM D5185m	>20	5	5	0
Lead	ppm	ASTM D5185m	>20	<1	1	0
Copper	ppm	ASTM D5185m	>125	2	3	<1
Tin	ppm	ASTM D5185m	>4	0	<1	0
Antimony	ppm	ASTM D5185m				0
Vanadium	ppm	ASTM D5185m		0	0	0
Cadmium	ppm	ASTM D5185m		0	0	0
ADDITIVES		method	limit/base	current	history1	history2
Boron	ppm	ASTM D5185m	2	5	3	3
Barium	ppm	ASTM D5185m	0	0	0	0
Molybdenum	ppm	ASTM D5185m	50	71	71	61
Manganese	ppm	ASTM D5185m	0	0	<1	<1
Magnesium	ppm	ASTM D5185m	950	1100	1209	942
Calcium	ppm	ASTM D5185m	1050	1225	1335	1035
Phosphorus	ppm	ASTM D5185m	995	995	1224	1013
Zinc	ppm	ASTM D5185m	1180	1438	1473	1143
Sulfur	ppm	ASTM D5185m	2600	3229	3214	2704
CONTAMINAN	NTS	method	limit/base	current	history1	history2
Silicon	ppm	ASTM D5185m	>25	5	3	1
Sodium	ppm	ASTM D5185m		<1	3	1
Potassium	ppm	ASTM D5185m	>20	1	0	<1
INFRA-RED		method	limit/base	current	history1	history2
Soot %	%	*ASTM D7844	>6	0.5	0.4	0.1
Nitration	Abs/cm	*ASTM D7624	>20	11.5	10.7	6.8
Sulfation	Abs/.1mm	*ASTM D7415	>30	21.9	21.3	19.1
FLUID DEGRA	DATION	method	limit/base	current	history1	history2
Oxidation	Abs/.1mm	*ASTM D7414	>25	19.7	19.1	14.9
Base Number (BN)	mg KOH/g	ASTM D2896		7.1	8.5	9.7
Eddo Harribor (BIV)	mg nong	. 10 1111 DE000			0.0	0.7



OIL ANALYSIS REPORT

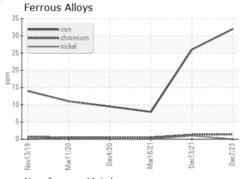


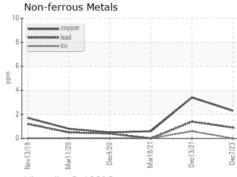


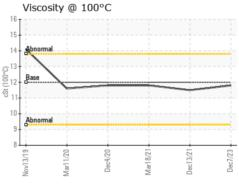
VISUAL		method	limit/base	current	history1	history2
White Metal	scalar	*Visual	NONE	NONE	NONE	NONE
Yellow Metal	scalar	*Visual	NONE	NONE	NONE	NONE
Precipitate	scalar	*Visual	NONE	NONE	NONE	NONE
Silt	scalar	*Visual	NONE	NONE	NONE	NONE
Debris	scalar	*Visual	NONE	NONE	NONE	NONE
Sand/Dirt	scalar	*Visual	NONE	NONE	NONE	NONE
Appearance	scalar	*Visual	NORML	NORML	NORML	NORML
Odor	scalar	*Visual	NORML	NORML	NORML	NORML
Emulsified Water	scalar	*Visual	>0.2	NEG	NEG	NEG
Free Water	scalar	*Visual		NEG	NEG	NEG

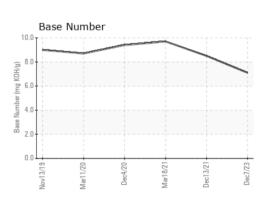
FLUID PROPE	RHES	method	ilmit/base		nistory i	nistory2
Visc @ 100°C	cSt	ASTM D445	12.00	11.8	11.5	11.8

GRAPHS













Laboratory Sample No. Lab Number

Unique Number : 10795506

: PCA0091618 : 06040277

: WearCheck USA - 501 Madison Ave., Cary, NC 27513 Recieved

: 20 Dec 2023 Diagnosed

: 21 Dec 2023

Diagnostician : Sean Felton Test Package : FLEET (Additional Tests: FT-IR(Diff))

To discuss this sample report, contact Customer Service at 1-800-237-1369.

* - Denotes test methods that are outside of the ISO 17025 scope of accreditation. Statements of conformity to specifications are based on the simple acceptance decision rule (JCGM 106:2012)

ICSB370 - Alton 4525 North Alby Road

Godfrey, IL US 62035 Contact: Chad Ingold

c.ingold@illinois-central.com T: (618)466-5400