

OIL ANALYSIS REPORT

Sample Rating Trend



Ford 4051

Gasoline Engine

PETRO CANADA DURON SHP 10W30 (--- GAL)

DIAGNOSIS

Recommendation

Resample at the next service interval to monitor.

Wear

Metal levels are typical for a components first oil change.

Contamination

There is no indication of any contamination in the oil.

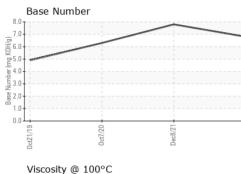
Fluid Condition

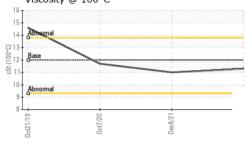
The BN result indicates that there is suitable alkalinity remaining in the oil. The condition of the oil is suitable for further service.

GAL)		Oct201	9 Oct2020	Dec2021 D	ec2023	
SAMPLE INFOR	MATION	method	limit/base	current	history1	history2
Sample Number Sample Date		Client Info Client Info		PCA0091754 08 Dec 2023	PCA0045488 08 Dec 2021	PCA0015346 07 Oct 2020
Machine Age	mls	Client Info		73128	48047	46320
Oil Age	mls	Client Info		25081	1727	4050
Oil Changed		Client Info		Changed	Changed	Changed
Sample Status				NORMAL	NORMAL	NORMAL
CONTAMINAT	ION	method	limit/base	current	history1	history2
Fuel		WC Method	>4.0	<1.0	<1.0	<1.0
Water		WC Method	>0.2	NEG	NEG	NEG
Glycol		WC Method		NEG	NEG	NEG
WEAR METAL	S	method	limit/base	current	history1	history2
Iron	ppm	ASTM D5185m	>150	6	9	10
Chromium	ppm	ASTM D5185m	>20	<1	<1	<1
Nickel	ppm	ASTM D5185m	>5	0	1	1
Titanium	ppm	ASTM D5185m		0	<1	<1
Silver	ppm	ASTM D5185m	>2	0	0	0
Aluminum	ppm	ASTM D5185m	>40	2	2	4
Lead	ppm	ASTM D5185m	>50	<1	<1	0
Copper	ppm	ASTM D5185m	>155	9	13	14
Tin	ppm	ASTM D5185m	>10	0	<1	0
Antimony	ppm	ASTM D5185m			<1	0
Vanadium	ppm	ASTM D5185m		<1	0	0
Cadmium	ppm	ASTM D5185m		0	0	0
ADDITIVES		method	limit/base	current	history1	history2
Boron	ppm	ASTM D5185m	2	0	2	1
Barium	ppm	ASTM D5185m	0	0	0	0
Molybdenum	ppm	ASTM D5185m	50	55	54	52
Manganese	ppm	ASTM D5185m	0	2	3	3
Magnesium	ppm	ASTM D5185m	950	843	901	881
Calcium	ppm	ASTM D5185m	1050	914	1004	954
Phosphorus	ppm	ASTM D5185m	995	786	903	877
Zinc	ppm	ASTM D5185m	1180	1051	1110	1025
Sulfur	ppm	ASTM D5185m	2600	2522	2418	2172
CONTAMINAN	ITS	method	limit/base	current	history1	history2
Silicon	ppm	ASTM D5185m	>30	5	8	7
Sodium	ppm	ASTM D5185m	>400	1	3	4
Potassium	ppm	ASTM D5185m	>20	<1	2	0
INFRA-RED		method	limit/base	current	history1	history2
Soot %	%	*ASTM D7844		0.1	0	0
Nitration	Abs/cm	*ASTM D7624	>20	12.9	11.3	14.2
Sulfation	Abs/.1mm	*ASTM D7415	>30	25.1	21.6	25.6
FLUID DEGRAI		method	limit/base	current	history1	history2
Oxidation	Abs/.1mm	*ASTM D7414	>25	22.6	18.3	23.6
Base Number (BN)	mg KOH/g	ASTM D2896		6.8	7.8	6.3
5:48:37) Rev: 1					Submitted	Bv: Chad Ingold



OIL ANALYSIS REPORT





VISUAL		method	limit/base	current	history1	history2
White Metal	scalar	*Visual	NONE	NONE	NONE	NONE
Yellow Metal	scalar	*Visual	NONE	NONE	NONE	NONE
Precipitate	scalar	*Visual	NONE	NONE	NONE	NONE
Silt	scalar	*Visual	NONE	NONE	NONE	NONE
Debris	scalar	*Visual	NONE	NONE	NONE	NONE
Sand/Dirt	scalar	*Visual	NONE	NONE	NONE	NONE
Appearance	scalar	*Visual	NORML	NORML	NORML	NORML
Odor	scalar	*Visual	NORML	NORML	NORML	NORML
Emulsified Water	scalar	*Visual	>0.2	NEG	NEG	NEG
Free Water	scalar	*Visual		NEG	NEG	NEG
FLUID PROPER	RTIES	method	limit/base	current	history1	history2
Visc @ 100°C	cSt	ASTM D445	12.00	11.3	11.0	11.7
GRAPHS						
Ferrous Alloys						
iron						
12 - nickel						
10						
8-						
6						
4						
2 -		and the Real and an and the Real and the Rea				
0		2	1 ,23			
0ct21/19 0ct7/20		Dec8/21	Dec8/23			
Non-ferrous Metals	5					
30 copper						
25 - Internet lead						
20						
15						
10-						
5						
0						
0ct21/19 0ct7/20		Dec8/21	Dec8/23			
02//1200 Viscosity @ 100°C			Dec8/23 -	Base Number		
Viscosity @ 100°C			Dec8/23	Base Number		
Viscosity @ 100°C			8.0 7.0	I		
Viscosity @ 100°C			8.0 7.0	I		
Viscosity @ 100°C			8.0 7.0	I		
Viscosity @ 100°C			Dec8/23	I		

ase 2.0 1.0 0.0

0ct21/19

Dec8/23.

: 20 Dec 2023

: 21 Dec 2023



Unique Number : 10795529 Diagnostician : Angela Borella Test Package : FLEET (Additional Tests: FT-IR(Diff)) Certificate L2367 To discuss this sample report, contact Customer Service at 1-800-237-1369. * - Denotes test methods that are outside of the ISO 17025 scope of accreditation. Statements of conformity to specifications are based on the simple acceptance decision rule (JCGM 106:2012)

0ct7/20 .

Dec8/21-

: WearCheck USA - 501 Madison Ave., Cary, NC 27513

Recieved

Diagnosed

8

Laboratory


Sample No.

Lab Number

0ct21/19

: PCA0091754

: 06040300



Dec8/21-

0ct7/20.

Jec8/23