

OIL ANALYSIS REPORT

Base Number (BN) mg KOH/g ASTM D2896 9.8

Machine Ic 929080-205304

Component **Diesel Engine**

Fluid PETRO CANADA DURON SHP 15W40 (--- GAL)

DIAGNOSIS

Recommendation

Resample at the next service interval to monitor.

Wear

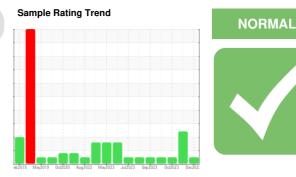
All component wear rates are normal.

Contamination

There is no indication of any contamination in the oil.

Fluid Condition

The BN result indicates that there is suitable alkalinity remaining in the oil. The condition of the oil is suitable for further service.



SAMPLE INFOR	MATION	method	limit/base	current	history1	history2
Sample Number		Client Info		GFL0090320	GFL0090275	GFL0090189
Sample Date		Client Info		20 Dec 2023	31 Oct 2023	13 Oct 2023
Machine Age	hrs	Client Info		12298	11961	11851
Oil Age	hrs	Client Info		150	600	600
Oil Changed		Client Info		Not Changd	Changed	Changed
Sample Status				NORMAL	ABNORMAL	NORMAL
CONTAMINAT	ION	method	limit/base	current	history1	history2
Fuel		WC Method	>5	<1.0	<1.0	<1.0
Water		WC Method	>0.2	NEG	NEG	NEG
Glycol		WC Method		NEG	NEG	NEG
WEAR METAL	S	method	limit/base	current	history1	history2
Iron	ppm	ASTM D5185m	>100	1	17	13
Chromium	ppm	ASTM D5185m	>20	0	2	1
Nickel	ppm	ASTM D5185m	>4	0	<1	0
Titanium	ppm	ASTM D5185m		0	0	0
Silver	ppm	ASTM D5185m	>3	0	<1	0
Aluminum	ppm	ASTM D5185m	>20	<1	2	3
Lead	ppm	ASTM D5185m	>40	0	3	2
Copper	ppm	ASTM D5185m		<1	3	2
Tin	ppm	ASTM D5185m	>15	0	<1	<1
Vanadium	ppm	ASTM D5185m		<1	0	0
Cadmium	ppm	ASTM D5185m		0	<1	0
ADDITIVES		method	limit/base	current	history1	history2
Boron	ppm	ASTM D5185m	0	<1	<1	1
Barium	ppm	ASTM D5185m		0	4	0
Molybdenum	ppm	ASTM D5185m	60	56	74	65
Manganese	ppm	ASTM D5185m		0	<1	0
Magnesium	ppm	ASTM D5185m	1010	929	913	857
Calcium	ppm	ASTM D5185m	1070	977	1050	959
Phosphorus	ppm	ASTM D5185m	1150	1051	968	1019
Zinc Sulfur	ppm	ASTM D5185m ASTM D5185m	1270 2060	1225 3094	1226 3115	1120 2527
	ppm					
CONTAMINAN	-	method	limit/base	current	history1	history2
Silicon	ppm	ASTM D5185m	>25	18	14	11 89
Sodium Potassium	ppm ppm	ASTM D5185m ASTM D5185m	>20	22 6	▲ 124▲ 23	14
INFRA-RED	ppm		limit/base			history2
	01	method		current	history1	, ,
Soot %	%	*ASTM D7844	>3	0.1	0.4	0.3
Nitration	Abs/cm	*ASTM D7624		4.9	10.0	8.9
Sulfation	Abs/.1mm	*ASTM D7415		18.0	22.4	20.9
FLUID DEGRA	DATION	method	limit/base	current	history1	history2
Oxidation	Abs/.1mm	*ASTM D7414		13.5	18.9	17.0

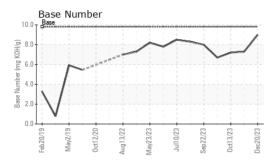
7.3

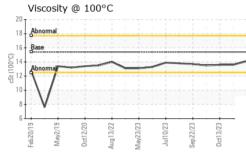
9.0

7.2

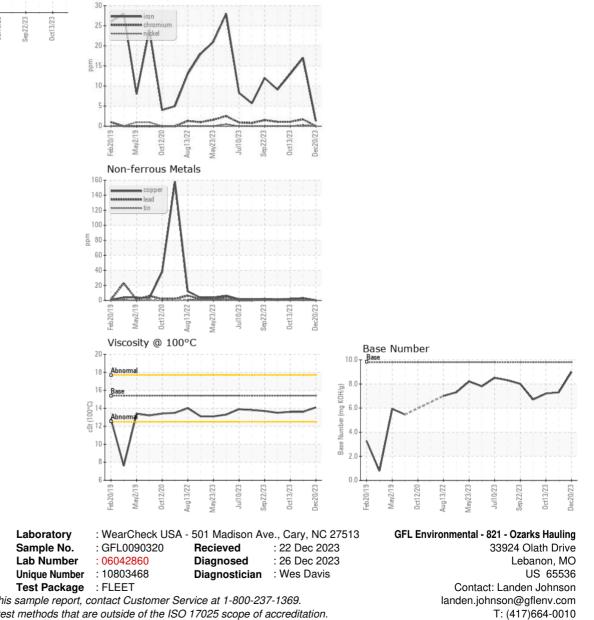


OIL ANALYSIS REPORT





VISUAL		method	limit/base	current	history1	history2
White Metal	scalar	*Visual	NONE	NONE	NONE	NONE
Yellow Metal	scalar	*Visual	NONE	NONE	NONE	NONE
Precipitate	scalar	*Visual	NONE	NONE	NONE	NONE
Silt	scalar	*Visual	NONE	NONE	NONE	NONE
Debris	scalar	*Visual	NONE	NONE	NONE	NONE
Sand/Dirt	scalar	*Visual	NONE	NONE	NONE	NONE
Appearance	scalar	*Visual	NORML	NORML	NORML	NORML
Odor	scalar	*Visual	NORML	NORML	NORML	NORML
Emulsified Water	scalar	*Visual	>0.2	NEG	NEG	NEG
Free Water	scalar	*Visual		NEG	NEG	NEG
FLUID PROPE	RTIES	method	limit/base	current	history1	history2
Visc @ 100°C	cSt	ASTM D445	15.4	14.1	13.6	13.6
GRAPHS						
Ferrous Alloys						





Certificate L2367 To discuss this sample report, contact Customer Service at 1-800-237-1369. * - Denotes test methods that are outside of the ISO 17025 scope of accreditation. Statements of conformity to specifications are based on the simple acceptance decision rule (JCGM 106:2012)

Submitted By: GFL821, GFL824 and GFL829 - Landen Johnson

F: