

# **OIL ANALYSIS REPORT**

#### Sample Rating Trend





# Component

**Diesel Engine** Fluid

## PETRO CANADA DURON SHP 15W40 (--- GA

## DIAGNOSIS

#### Recommendation

Resample at the next service interval to monitor.

#### Wear

All component wear rates are normal.

#### Contamination

There is no indication of any contamination in the oil.

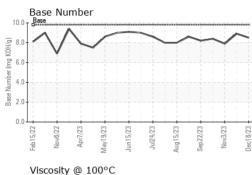
### Fluid Condition

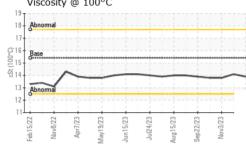
The BN result indicates that there is suitable alkalinity remaining in the oil. The condition of the oil is suitable for further service.

iAL)		eb2022 Nov202	2 Apr2023 May2023 Jun2	023 Jul2023 Aug2023 Sep2023 No	v2023 Dec202	
SAMPLE INFORI	MATION	method	limit/base	current	history1	history2
Sample Number Sample Date Machine Age	hrs	Client Info Client Info Client Info		GFL0090938 18 Dec 2023 6455	GFL0098851 09 Nov 2023 6202	GFL0098836 03 Nov 2023 6138
Oil Age Oil Changed Sample Status	hrs	Client Info Client Info		253 Changed NORMAL	62 Changed NORMAL	0 Changed NORMAL
CONTAMINAT	ION	method	limit/base	current	history1	history2
Fuel Water Glycol		WC Method WC Method WC Method	>5 >0.2	<1.0 NEG NEG	<1.0 NEG NEG	<1.0 NEG NEG
WEAR METAL	S	method	limit/base	current	history1	history2
Iron Chromium Nickel Titanium	ppm ppm ppm	ASTM D5185m ASTM D5185m ASTM D5185m ASTM D5185m	>100 >20 >4	7 <1 <1 0	4 <1 0 <1	27 <1 0 0
Silver Aluminum Lead	ppm ppm ppm ppm	ASTM D5185m ASTM D5185m ASTM D5185m ASTM D5185m	>3 >20 >40	<1 3 0	0 1 0	0 4 0
Copper Tin Vanadium	ppm ppm ppm	ASTM D5185m ASTM D5185m ASTM D5185m	>330 >15	<1 0 0	<1 0 0	<1 <1 0
Cadmium	ppm	ASTM D5185m		0	0	0
ADDITIVES		method	limit/base	current	history1	history2
Boron Barium Molybdenum	ppm ppm ppm	ASTM D5185m ASTM D5185m ASTM D5185m	0 0 60	7 <1 57	3 <1 57	5 0 63
Manganese Magnesium Calcium	ppm ppm ppm	ASTM D5185m ASTM D5185m ASTM D5185m	0 1010 1070	<1 938 1026	0 889 990	<1 974 1035
Phosphorus Zinc Sulfur	ppm ppm ppm	ASTM D5185m ASTM D5185m ASTM D5185m	1150 1270 2060	1104 1282 3154	980 1174 3250	1088 1319 3050
CONTAMINAN	TS	method	limit/base	current	history1	history2
Silicon Sodium Potassium	ppm ppm	ASTM D5185m ASTM D5185m ASTM D5185m	>25 >20	4 4 2	2 <1 3	6 3 3
INFRA-RED	ppm	method	>20 limit/base		history1	history2
Soot % Nitration Sulfation	% Abs/cm Abs/.1mm	*ASTM D7844 *ASTM D7624 *ASTM D7615	>3 >20 >30	0.4 6.5 18.3	0.2 5.1 17.7	1 8.0 20.0
FLUID DEGRA			limit/base		history1	history2
Oxidation Base Number (BN)	Abs/.1mm mg KOH/g	*ASTM D7414 ASTM D2896	>25 9.8	13.9 8.5	13.1 8.9	14.7 7.9

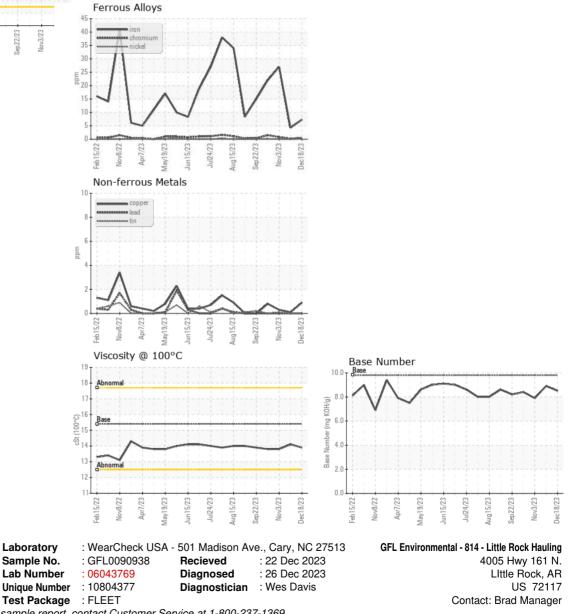


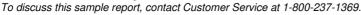
# **OIL ANALYSIS REPORT**





VISUAL		method	limit/base	current	history1	history2
White Metal	scalar	*Visual	NONE	NONE	NONE	NONE
Yellow Metal	scalar	*Visual	NONE	NONE	NONE	NONE
Precipitate	scalar	*Visual	NONE	NONE	NONE	NONE
Silt	scalar	*Visual	NONE	NONE	NONE	NONE
Debris	scalar	*Visual	NONE	NONE	NONE	NONE
Sand/Dirt	scalar	*Visual	NONE	NONE	NONE	NONE
Appearance	scalar	*Visual	NORML	NORML	NORML	NORML
Odor	scalar	*Visual	NORML	NORML	NORML	NORML
Emulsified Water	scalar	*Visual	>0.2	NEG	NEG	NEG
Free Water	scalar	*Visual		NEG	NEG	NEG
FLUID PROPE	RTIES	method	limit/base	current	history1	history2
Visc @ 100°C	cSt	ASTM D445	15.4	13.9	14.1	13.8
GRAPHS						





\* - Denotes test methods that are outside of the ISO 17025 scope of accreditation.

Statements of conformity to specifications are based on the simple acceptance decision rule (JCGM 106:2012)

Certificate L2367