

OIL ANALYSIS REPORT

Sample Rating Trend

NORMAL

Area **Process Cheese [98666552]** Machine Id **BLENDER 2** Component

Gearbox Fluid GEAR OIL ISO 320 (--- GAL)

DIAGNOSIS

Recommendation

Resample at the next service interval to monitor.

Wear

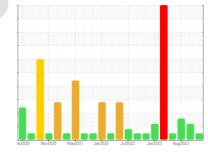
All component wear rates are normal.

Contamination

There is no indication of any contamination in the oil. The amount and size of particulates present in the system are acceptable.

Fluid Condition

The AN level is acceptable for this fluid. The condition of the oil is suitable for further service.





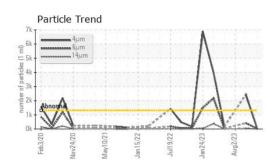
SAMPLE INFOR	MATION	method	limit/base	current	history1	history2
Sample Number		Client Info		PCA0114267	PCA0101664	PCA0100117
Sample Date		Client Info		19 Dec 2023	20 Sep 2023	02 Aug 2023
Machine Age	hrs	Client Info		0	0	0
Oil Age	hrs	Client Info		0	0	0
Oil Changed		Client Info		Filtered	Filtered	Filtered
Sample Status				NORMAL	ATTENTION	ABNORMAL
CONTAMINAT	ION	method	limit/base	current	history1	history2
Water		WC Method	>0.2	NEG	NEG	NEG
WEAR METAL	S	method	limit/base	current	history1	history2
Iron	ppm	ASTM D5185m	>200	0	0	0
Chromium	ppm	ASTM D5185m	>15	<1	0	<1
Nickel	ppm	ASTM D5185m	>15	0	0	0
Titanium	ppm	ASTM D5185m		0	0	<1
Silver	ppm	ASTM D5185m		0	0	0
Aluminum	ppm	ASTM D5185m	>25	2	0	0
Lead	ppm	ASTM D5185m	>100	0	0	<1
Copper	ppm	ASTM D5185m	>200	0	0	<1
Tin	ppm	ASTM D5185m	>25	0	0	<1
Vanadium	ppm	ASTM D5185m		0	0	<1
Cadmium	ppm	ASTM D5185m		0	0	<1
ADDITIVES		method	limit/base	current	history1	history2
Boron	ppm	ASTM D5185m	50	0	0	0
Barium	ppm	ASTM D5185m	15	0	0	0
Molybdenum	ppm	ASTM D5185m	15	0	0	0
Manganese	ppm	ASTM D5185m		0	0	<1
Magnesium	ppm	ASTM D5185m	50	<1	0	6
Calcium	ppm	ASTM D5185m	50	<1	0	0
Phosphorus	ppm	ASTM D5185m	350	481	464	383
Zinc	ppm	ASTM D5185m	100	0	0	13
Sulfur	ppm	ASTM D5185m	12500	1305	945	983
CONTAMINAN	ITS	method	limit/base	current	history1	history2
Silicon	ppm	ASTM D5185m	>50	1	2	1
Sodium	ppm	ASTM D5185m		0	0	<1
Potassium	ppm	ASTM D5185m	>20	<1	<1	2
FLUID CLEANI	LINESS	method	limit/base	current	history1	history2
Particles >4µm		ASTM D7647	>1300	137	2 419	
Particles >6µm		ASTM D7647		41	4 15	
Particles >14µm		ASTM D7647	>80	5	29	
Particles >21µm		ASTM D7647		2	8	
Particles >38µm		ASTM D7647	>4	0	1	
Particles >71µm		ASTM D7647		0	0	
Oil Cleanliness		ISO 4406 (c)	>17/15/13	14/13/10	▲ 18/16/12	
FLUID DEGRA			limit/base	current	history1	history2
Acid Number (AN)	mg KOH/g	ASTM D8045	0.85	0.32	0.28	0.32
10.02.26) Dov: 1			<u></u>	ntact/Location	Sanviaa Managa	

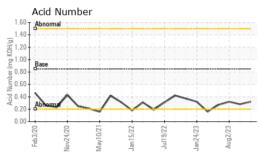
Report Id: KRASPRMO [WUSCAR] 06046618 (Generated: 12/29/2023 09:03:36) Rev: 1

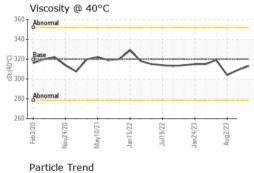
Contact/Location: Service Manager - KRASPRMO

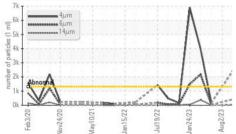


OIL ANALYSIS REPORT

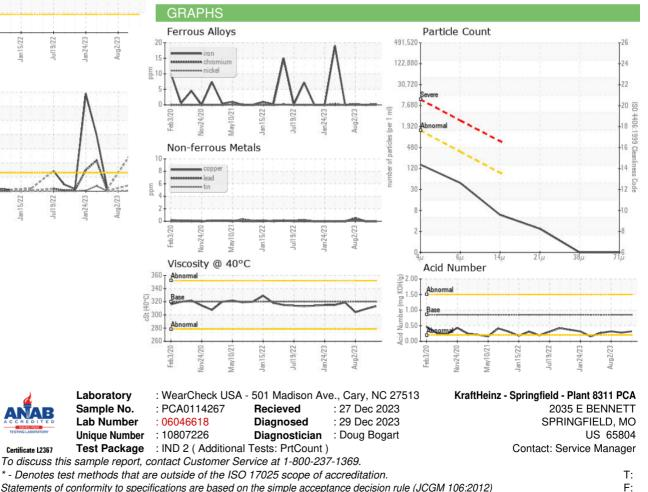








VISUAL		method	limit/base	current	history1	history2
White Metal	scalar	*Visual	NONE	NONE	NONE	NONE
Yellow Metal	scalar	*Visual	NONE	NONE	NONE	NONE
Precipitate	scalar	*Visual	NONE	NONE	NONE	NONE
Silt	scalar	*Visual	NONE	NONE	NONE	NONE
Debris	scalar	*Visual	NONE	NONE	NONE	NONE
Sand/Dirt	scalar	*Visual	NONE	NONE	NONE	NONE
Appearance	scalar	*Visual	NORML	NORML	NORML	NORML
Odor	scalar	*Visual	NORML	NORML	NORML	NORML
Emulsified Water	scalar	*Visual	>0.2	NEG	NEG	0.2%
Free Water	scalar	*Visual		NEG	NEG	▲ 5.0
FLUID PROPE	RTIES	method	limit/base	current	history1	history2
Visc @ 40°C	cSt	ASTM D445	320	313	309	304
SAMPLE IMAG	ES	method	limit/base	current	history1	history2
Color				•		
Bottom				(\bigcirc)	(\bigcirc)	



Statements of conformity to specifications are based on the simple acceptance decision rule (JCGM 106:2012)

110

Page 2 of 2