

### **OIL ANALYSIS REPORT**

Sample Rating Trend

NORMAL

# Machine Id

Component Diesel Engine

#### Fluid

PETRO CANADA DURON SHP 15W40 (--- GAL)

#### DIAGNOSIS

#### Recommendation

Resample at the next service interval to monitor.

#### Wear

All component wear rates are normal.

#### Contamination

There is no indication of any contamination in the oil.

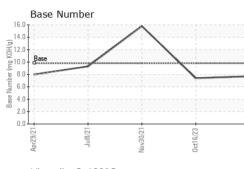
#### Fluid Condition

The BN result indicates that there is suitable alkalinity remaining in the oil. The condition of the oil is suitable for further service.

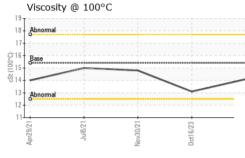
SAMPLE INFORM	MATION	method	limit/base	current	history1	history2
Sample Number		Client Info		GFL0105789	GFL0093157	GFL0036174
Sample Date		Client Info		27 Dec 2023	16 Oct 2023	30 Nov 2021
Machine Age	hrs	Client Info		16591	16155	14394
Oil Age	hrs	Client Info		16155	14394	13720
Oil Changed		Client Info		N/A	Changed	Changed
Sample Status				NORMAL	NORMAL	SEVERE
CONTAMINATI	ON	method	limit/base	current	history1	history2
Fuel		WC Method	>5	<1.0	<1.0	<1.0
Water		WC Method	>0.2	NEG	NEG	NEG
Glycol		WC Method		NEG	NEG	• 0.10
WEAR METAL	S	method	limit/base	current	history1	history2
Iron	ppm	ASTM D5185m	>100	6	49	27
Chromium	ppm	ASTM D5185m	>20	<1	2	2
Nickel	ppm	ASTM D5185m	>4	<1	<1	<1
Titanium	ppm	ASTM D5185m		0	0	<1
Silver	ppm	ASTM D5185m	>3	0	0	0
Aluminum	ppm	ASTM D5185m	>20	<1	8	<b>4</b> 9
Lead	ppm	ASTM D5185m	>40	0	0	1
Copper	ppm	ASTM D5185m	>330	1	3	12
Tin	ppm	ASTM D5185m	>15	<1	<1	<1
Antimony	ppm	ASTM D5185m				0
Vanadium	ppm	ASTM D5185m		0	0	0
Cadmium	ppm	ASTM D5185m		0	0	0
ADDITIVES		method	limit/base	current	history1	history2
Boron	ppm	ASTM D5185m	0	0	2	62
Barium	ppm	ASTM D5185m	0	0	0	0
Molybdenum	ppm	ASTM D5185m	60	54	62	125
Manganese	ppm	ASTM D5185m	0	0	<1	<1
Magnesium	ppm	ASTM D5185m	1010	870	938	954
Calcium	ppm	ASTM D5185m	1070	1051	1072	1097
Phosphorus	ppm	ASTM D5185m	1150	951	983	1090
Zinc	ppm	ASTM D5185m	1270	1135	1243	1181
Sulfur	ppm	ASTM D5185m	2060	2697	3311	2556
CONTAMINAN	TS	method	limit/base	current	history1	history2
Silicon	ppm	ASTM D5185m	>25	3	9	<b>4</b> 35
Sodium	ppm	ASTM D5185m		2	4	<b>1</b> 929
Potassium	ppm	ASTM D5185m	>20	0	5	<b>5</b> 4
INFRA-RED		method	limit/base	current	history1	history2
Soot %	%	*ASTM D7844	>3	0.4	1.2	0.5
Nitration	Abs/cm	*ASTM D7624	>20	6.9	9.1	12
Sulfation	Abs/.1mm	*ASTM D7415	>30	19.2	20.3	21.5
FLUID DEGRAD	<b>ATION</b>	method	limit/base	current	history1	history2
Oxidation	Abs/.1mm	*ASTM D7414	>25	15.2	15.0	15.8
Base Number (BN)	mg KOH/g	ASTM D2896	9.8	7.7	7.4	15.8
. , ,						



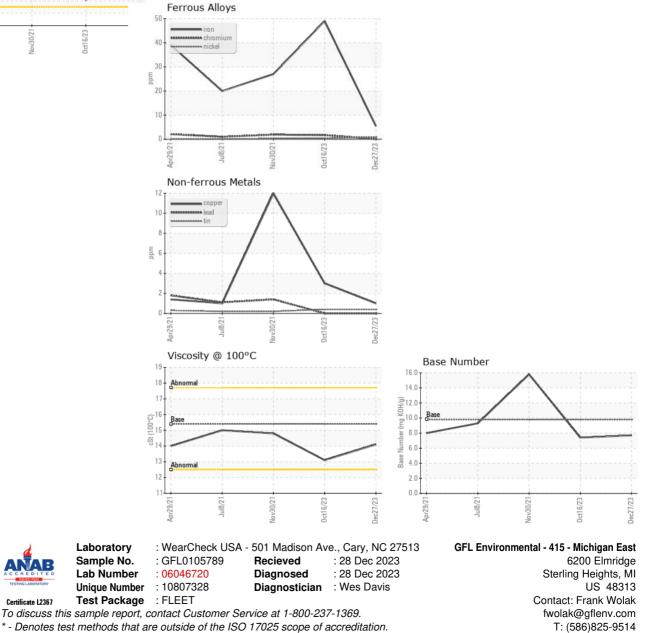
## **OIL ANALYSIS REPORT**



Dec27/23



VISUAL		method	limit/base	current	history1	history2
White Metal	scalar	*Visual	NONE	NONE	NONE	NONE
Yellow Metal	scalar	*Visual	NONE	NONE	NONE	NONE
Precipitate	scalar	*Visual	NONE	NONE	NONE	NONE
Silt	scalar	*Visual	NONE	NONE	NONE	NONE
Debris	scalar	*Visual	NONE	NONE	NONE	NONE
Sand/Dirt	scalar	*Visual	NONE	NONE	NONE	NONE
Appearance	scalar	*Visual	NORML	NORML	NORML	NORML
Odor	scalar	*Visual	NORML	NORML	NORML	NORML
Emulsified Water	scalar	*Visual	>0.2	NEG	NEG	NEG
Free Water	scalar	*Visual		NEG	NEG	NEG
FLUID PROPE	RTIES	method	limit/base	current	history1	history2
Visc @ 100°C	cSt	ASTM D445	15.4	14.1	13.1	14.8
GRAPHS						



Statements of conformity to specifications are based on the simple acceptance decision rule (JCGM 106:2012)

Report Id: GFL415 [WUSCAR] 06046720 (Generated: 12/28/2023 15:34:44) Rev: 1

Submitted By: Frank Wolak

F:

Page 2 of 2