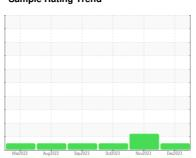


# **OIL ANALYSIS REPORT**

## **Sample Rating Trend**









# DIAGNOSIS

### Recommendation

Resample at the next service interval to monitor.

#### Wear

All component wear rates are normal.

### Contamination

There is no indication of any contamination in the oil

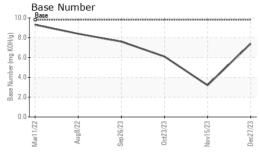
## **Fluid Condition**

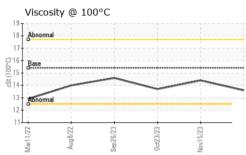
The BN result indicates that there is suitable alkalinity remaining in the oil. The condition of the oil is suitable for further service.

N SHP 15W40 (3	6 Q1S)	Mar2022	Aug <sup>2</sup> 022 Sep <sup>2</sup> 023	0ct2023 Nov2023	Dec2023	
SAMPLE INFOR	MATION	method	limit/base	current	history1	history2
Sample Number		Client Info		GFL0104314	GFL0059245	GFL0059135
Sample Date		Client Info		27 Dec 2023	15 Nov 2023	23 Oct 2023
Machine Age	hrs	Client Info		21327	21061	20937
Oil Age	hrs	Client Info		21203	21061	20937
Oil Changed		Client Info		N/A	Not Changd	Changed
Sample Status				NORMAL	ABNORMAL	NORMAL
CONTAMINAT	ION	method	limit/base	current	history1	history2
Fuel		WC Method	>3.0	<1.0	<1.0	<1.0
Water		WC Method	>0.2	NEG	NEG	NEG
Glycol		WC Method		NEG	NEG	NEG
WEAR METAL	.S	method	limit/base	current	history1	history2
Iron	ppm	ASTM D5185m	>90	13	87	14
Chromium	ppm	ASTM D5185m	>20	<1	4	<1
Nickel	ppm	ASTM D5185m	>2	<1	<1	<1
Titanium	ppm	ASTM D5185m	>2	<1	0	<1
Silver	ppm	ASTM D5185m	>2	0	<1	0
Aluminum	ppm	ASTM D5185m	>20	<1	8	8
Lead	ppm	ASTM D5185m	>40	0	2	1
Copper	ppm	ASTM D5185m	>330	3	4	1
Tin	ppm	ASTM D5185m	>15	<1	2	<1
Vanadium	ppm	ASTM D5185m		0	0	0
Cadmium	ppm	ASTM D5185m		0	0	0
ADDITIVES		method	limit/base	current	history1	history2
Boron	ppm	ASTM D5185m	0	2	5	3
Barium	ppm	ASTM D5185m	0	0	0	0
Molybdenum	ppm	ASTM D5185m	60	59	63	58
Manganese	ppm	ASTM D5185m	0	<1	1	<1
Magnesium	ppm	ASTM D5185m	1010	964	957	899
Calcium	ppm	ASTM D5185m	1070	1105	1110	1058
Phosphorus	ppm	ASTM D5185m	1150	983	1045	921
Zinc	ppm	ASTM D5185m	1270	1232	1310	1199
Sulfur	ppm	ASTM D5185m	2060	2872	2604	2320
CONTAMINAN	ITS	method	limit/base	current	history1	history2
Silicon	ppm	ASTM D5185m	>25	4	14	12
Sodium	ppm	ASTM D5185m		3	11	63
Potassium	ppm	ASTM D5185m	>20	2	<1	2
INFRA-RED		method	limit/base	current	history1	history2
Soot %	%	*ASTM D7844	>6	0.5	1.6	0.6
Nitration	Abs/cm	*ASTM D7624	>20	8.1	16.8	9.4
Sulfation	Abs/.1mm	*ASTM D7415	>30	19.5	30.1	21.9
FLUID DEGRA	DATION	method	limit/base	current	history1	history2
Oxidation	Abs/.1mm	*ASTM D7414	>25	15.6	31.5	18.8



## **OIL ANALYSIS REPORT**

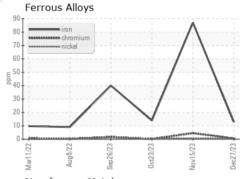


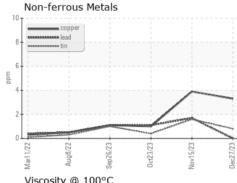


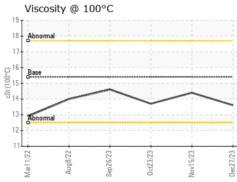
VISUAL		method	limit/base	current	history1	history2
White Metal	scalar	*Visual	NONE	NONE	NONE	NONE
Yellow Metal	scalar	*Visual	NONE	NONE	NONE	NONE
Precipitate	scalar	*Visual	NONE	NONE	NONE	NONE
Silt	scalar	*Visual	NONE	NONE	NONE	NONE
Debris	scalar	*Visual	NONE	NONE	NONE	NONE
Sand/Dirt	scalar	*Visual	NONE	NONE	NONE	NONE
Appearance	scalar	*Visual	NORML	NORML	NORML	NORML
Odor	scalar	*Visual	NORML	NORML	NORML	NORML
<b>Emulsified Water</b>	scalar	*Visual	>0.2	NEG	NEG	NEG
Free Water	scalar	*Visual		NEG	NEG	NEG

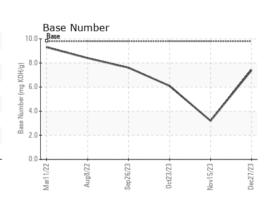
FLUID PROPE	ERTIES	method				history2
Visc @ 100°C	cSt	ASTM D445	15.4	13.6	14.4	13.7

## **GRAPHS**













Certificate L2367

Laboratory Sample No. Lab Number **Unique Number** Test Package : FLEET

: GFL0104314 : 06048142 : 10808750

: WearCheck USA - 501 Madison Ave., Cary, NC 27513 Recieved : 29 Dec 2023 Diagnosed : 02 Jan 2024

Diagnostician : Wes Davis

GFL Environmental - 410 - Michigan West

39000 Van Born Rd Wayne, MI US 48184

Contact: Belal Dgheish bdgheish@gflenv.com T: (734)714-2340

To discuss this sample report, contact Customer Service at 1-800-237-1369.

\* - Denotes test methods that are outside of the ISO 17025 scope of accreditation. Statements of conformity to specifications are based on the simple acceptance decision rule (JCGM 106:2012)