

OIL ANALYSIS REPORT

Sample Rating Trend



Machine Id 3880

Component **Diesel Engine**

Fluic

PETRO CANADA DURON SHP 15W40 (10 GA

DIAGNOSIS

Recommendation

Resample at the next service interval to monitor.

Wear

All component wear rates are normal.

Contamination

There is no indication of any contamination in the oil.

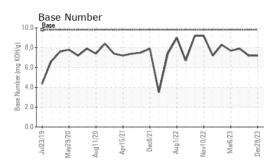
Fluid Condition

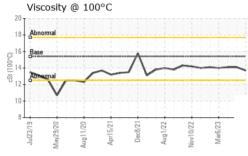
The BN result indicates that there is suitable alkalinity remaining in the oil. The condition of the oil is suitable for further service.

AL)		12019 May20	0 Aug2020 Apr2021	Dec2021 Aug2022 Nov2022 Ma	2023 Doc20;	
SAMPLE INFORM	NATION	method	limit/base	current	history1	history2
Sample Number Sample Date		Client Info Client Info		GFL0098529 28 Dec 2023	GFL0087790 04 Aug 2023	GFL0087799 06 Jul 2023
Machine Age Oil Age	hrs hrs	Client Info Client Info		14300 0	13754 610	13520 585
Oil Changed	1115	Client Info		0 Changed	Changed	Changed
Sample Status				NORMAL	NORMAL	NORMAL
CONTAMINATI	ON	method	limit/base	current	history1	history2
Fuel		WC Method	>3.0	<1.0	<1.0	<1.0
Water		WC Method	>0.2	NEG	NEG	NEG
Glycol		WC Method		NEG	NEG	NEG
WEAR METALS	S .	method	limit/base	current	history1	history2
Iron	ppm	ASTM D5185m	>120	4	4	8
Chromium	ppm	ASTM D5185m	>20	<1	0	<1
Nickel	ppm	ASTM D5185m	>5	0	<1	0
Titanium	ppm	ASTM D5185m	>2	0	0	0
Silver	ppm	ASTM D5185m	>2	0	<1	0
Aluminum	ppm	ASTM D5185m	>20	4	1	4
Lead	ppm	ASTM D5185m	>40	1	<1	<1
Copper	ppm	ASTM D5185m	>330	<1	<1	1
Tin	ppm	ASTM D5185m	>15	<1	<1	<1
Vanadium	ppm	ASTM D5185m		0	0	0
Cadmium	ppm	ASTM D5185m		0	0	0
ADDITIVES		method	limit/base	current	history1	history2
Boron	ppm	ASTM D5185m	0	2	2	3
Berein	1º 1º · · · ·					
	ppm	ASTM D5185m	0	0	0	0
Barium		ASTM D5185m	60	0 57	0 61	0 63
Barium Molybdenum	ppm		60			
Barium Molybdenum Manganese	ppm ppm	ASTM D5185m	60	57	61	63
Barium Molybdenum Manganese Magnesium Calcium	ppm ppm ppm	ASTM D5185m ASTM D5185m	60 0	57 <1	61 <1	63 <1
Barium Molybdenum Manganese Magnesium Calcium Phosphorus	ppm ppm ppm ppm ppm ppm	ASTM D5185m ASTM D5185m ASTM D5185m ASTM D5185m ASTM D5185m	60 0 1010 1070 1150	57 <1 939 1038 1005	61 <1 879 1107 1003	63 <1 970 1180 1026
Barium Molybdenum Manganese Magnesium Calcium Phosphorus	ppm ppm ppm ppm ppm	ASTM D5185m ASTM D5185m ASTM D5185m ASTM D5185m	60 0 1010 1070 1150	57 <1 939 1038	61 <1 879 1107	63 <1 970 1180
Barium Molybdenum Manganese Magnesium Calcium Phosphorus Zinc Sulfur	ppm ppm ppm ppm ppm ppm ppm	ASTM D5185m ASTM D5185m ASTM D5185m ASTM D5185m ASTM D5185m ASTM D5185m	60 0 1010 1070 1150 1270	57 <1 939 1038 1005	61 <1 879 1107 1003	63 <1 970 1180 1026
Barium Molybdenum Manganese Magnesium Calcium Phosphorus Zinc	ppm ppm ppm ppm ppm ppm ppm ppm	ASTM D5185m ASTM D5185m ASTM D5185m ASTM D5185m ASTM D5185m ASTM D5185m	60 0 1010 1070 1150 1270	57 <1 939 1038 1005 1251	61 <1 879 1107 1003 1189	63 <1 970 1180 1026 1357
Barium Molybdenum Manganese Magnesium Calcium Phosphorus Zinc Sulfur CONTAMINAN Silicon	ppm ppm ppm ppm ppm ppm ppm ppm	ASTM D5185m ASTM D5185m ASTM D5185m ASTM D5185m ASTM D5185m ASTM D5185m ASTM D5185m	60 0 1010 1070 1150 1270 2060	57 <1 939 1038 1005 1251 2660	61 <1 879 1107 1003 1189 3057	63 <1 970 1180 1026 1357 3451
Barium Molybdenum Manganese Magnesium Calcium Phosphorus Zinc Sulfur CONTAMINAN ^T Silicon Sodium	ppm ppm ppm ppm ppm ppm ppm ppm	ASTM D5185m ASTM D5185m ASTM D5185m ASTM D5185m ASTM D5185m ASTM D5185m method ASTM D5185m	60 0 1010 1070 1150 1270 2060 limit/base	57 <1 939 1038 1005 1251 2660 current	61 <1 879 1107 1003 1189 3057 history1	63 <1 970 1180 1026 1357 3451 history2
Barium Molybdenum Manganese Magnesium Calcium Phosphorus Zinc Sulfur CONTAMINAN ^T Silicon Sodium	ppm	ASTM D5185m ASTM D5185m ASTM D5185m ASTM D5185m ASTM D5185m ASTM D5185m method ASTM D5185m	60 0 1010 1070 1150 1270 2060 limit/base	57 <1 939 1038 1005 1251 2660 current 4	61 <1 879 1107 1003 1189 3057 history1 3	63 <1 970 1180 1026 1357 3451 history2 4
Barium Molybdenum Manganese Magnesium Calcium Phosphorus Zinc Sulfur CONTAMINAN ^T Silicon Sodium	ppm	ASTM D5185m ASTM D5185m ASTM D5185m ASTM D5185m ASTM D5185m ASTM D5185m method ASTM D5185m	60 0 1010 1070 1150 1270 2060 limit/base >25	57 <1 939 1038 1005 1251 2660 current 4 3 <1 current	61 <1 879 1107 1003 1189 3057 history1 3 0 2 history1	63 <1 970 1180 1026 1357 3451 history2 4 3 2 history2
Barium Molybdenum Manganese Magnesium Calcium Phosphorus Zinc Sulfur CONTAMINAN Silicon Sodium Potassium INFRA-RED Soot %	ppm	ASTM D5185m ASTM D5185m	60 0 1010 1070 1150 1270 2060 imit/base >25 >20 imit/base >4	57 <1 939 1038 1005 1251 2660 current 4 3 <1	61 <1 879 1107 1003 1189 3057 history1 3 0 2 history1 0.2	63 <1 970 1180 1026 1357 3451 history2 4 3 2 history2 0.6
Barium Molybdenum Manganese Magnesium Calcium Phosphorus Zinc Sulfur CONTAMINAN Silicon Sodium Potassium INFRA-RED Soot %	ppm ppm ppm ppm ppm ppm ppm ppm ppm ppm	ASTM D5185m ASTM D5185m	60 0 1010 1070 1150 1270 2060 imit/base >25 >20 imit/base >4	57 <1 939 1038 1005 1251 2660 current 4 3 <1 current	61 <1 879 1107 1003 1189 3057 history1 3 0 2 history1	63 <1 970 1180 1026 1357 3451 history2 4 3 2 history2 0.6 8.7
Barium Molybdenum Manganese Magnesium Calcium Phosphorus Zinc Sulfur CONTAMINAN Silicon Sodium Potassium	ppm	ASTM D5185m ASTM D5185m	60 0 1010 1070 1150 1270 2060 imit/base >25 >20 imit/base >4	57 <1 939 1038 1005 1251 2660 current 4 3 <1 current 0.4	61 <1 879 1107 1003 1189 3057 history1 3 0 2 history1 0.2	63 <1 970 1180 1026 1357 3451 history2 4 3 2 history2 0.6
Barium Molybdenum Manganese Magnesium Calcium Phosphorus Zinc Sulfur CONTAMINAN Silicon Sodium Potassium INFRA-RED Soot % Nitration	ppm ppm ppm ppm ppm ppm ppm ppm ppm ppm	ASTM D5185m ASTM D7844 *ASTM D7624	60 0 1010 1070 1150 1270 2060 limit/base >25 >20 limit/base >4 >20	57 <1 939 1038 1005 1251 2660 current 4 3 <1 current 0.4 8.6	61 <1 879 1107 1003 1189 3057 history1 3 0 2 history1 0.2 7.4	63 <1 970 1180 1026 1357 3451 history2 4 3 2 history2 0.6 8.7
Barium Molybdenum Manganese Magnesium Calcium Phosphorus Zinc Sulfur CONTAMINAN Silicon Sodium Potassium INFRA-RED Soot % Nitration Sulfation	ppm ppm ppm ppm ppm ppm ppm ppm ppm ppm	ASTM D5185m ASTM D7844 *ASTM D7624	60 0 1010 1070 1150 1270 2060 imit/base >25 >20 imit/base >4 >20 >30	57 <1 939 1038 1005 1251 2660 current 4 3 <1 current 0.4 8.6 20.1	61 <1 879 1107 1003 1189 3057 history1 3 0 2 history1 0.2 7.4 19.7	63 <1 970 1180 1026 1357 3451 history2 4 3 2 history2 0.6 8.7 21.0



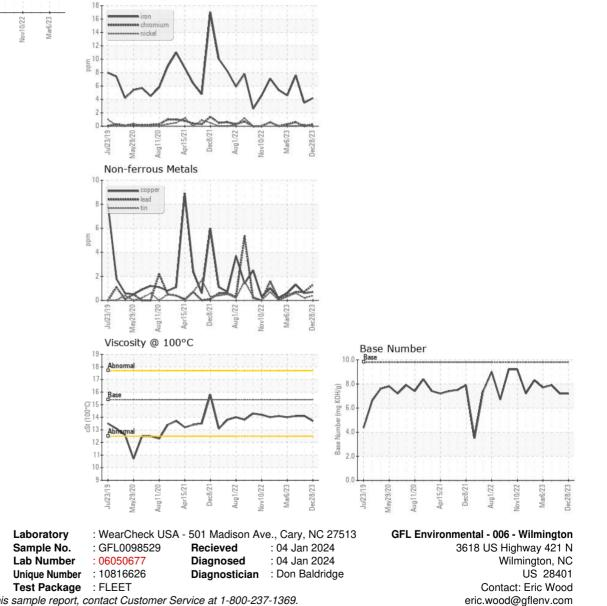
OIL ANALYSIS REPORT





VISUAL		method	limit/base	current	history1	history2
White Metal	scalar	*Visual	NONE	NONE	NONE	NONE
Yellow Metal	scalar	*Visual	NONE	NONE	NONE	NONE
Precipitate	scalar	*Visual	NONE	NONE	NONE	NONE
Silt	scalar	*Visual	NONE	NONE	NONE	NONE
Debris	scalar	*Visual	NONE	NONE	NONE	NONE
Sand/Dirt	scalar	*Visual	NONE	NONE	NONE	NONE
Appearance	scalar	*Visual	NORML	NORML	NORML	NORML
Odor	scalar	*Visual	NORML	NORML	NORML	NORML
Emulsified Water	scalar	*Visual	>0.2	NEG	NEG	NEG
Free Water	scalar	*Visual		NEG	NEG	NEG
FLUID PROPE	RTIES	method	limit/base	current	history1	history2
Visc @ 100°C	cSt	ASTM D445	15.4	13.7	14.1	14.1
GRAPHS						

Ferrous Alloys



To discuss this sample report, contact Customer Service at 1-800-237-1369. * - Denotes test methods that are outside of the ISO 17025 scope of accreditation.

Statements of conformity to specifications are based on the simple acceptance decision rule (JCGM 106:2012)

Page 2 of 2

T: (717)723-1956

F: (910)762-6880

Certificate L2367