

OIL ANALYSIS REPORT

Area (C0353712) Machine Id 411032 Component

Diesel Engine

PETRO CANADA DURON SHP 15W40 (11 GAL)

DIAGNOSIS

Recommendation

Resample at the next service interval to monitor.

Wear

All component wear rates are normal.

Contamination

There is no indication of any contamination in the oil.

Fluid Condition

The BN result indicates that there is suitable alkalinity remaining in the oil. The condition of the oil is suitable for further service.

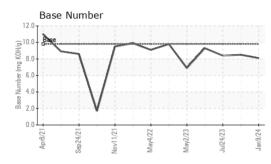
GAL)		Apr2021	Sep2021 Nov2021	May2022 May2023 Jul2023	Jan 2024	
SAMPLE INFOF	RMATION	method	limit/base	current	history1	history2
Sample Number		Client Info		GFL0103409	GFL0092454	GFL0083648
Sample Date		Client Info		09 Jan 2024	23 Oct 2023	24 Jul 2023
Machine Age	hrs	Client Info		6845	6370	5585
Oil Age	hrs	Client Info		454	536	5329
Oil Changed		Client Info		Changed	Not Changd	Changed
Sample Status				NORMAL	NORMAL	NORMAL
CONTAMINA	ΓΙΟΝ	method	limit/base	current	history1	history2
Fuel		WC Method	>3.0	<1.0	<1.0	<1.0
Water		WC Method	>0.2	NEG	NEG	NEG
Glycol		WC Method		NEG	NEG	NEG
WEAR METAI	_S	method	limit/base	current	history1	history2
Iron	ppm	ASTM D5185m	>90	13	11	11
Chromium	ppm	ASTM D5185m	>20	<1	<1	<1
Nickel	ppm	ASTM D5185m	>2	0	<1	0
Titanium	ppm	ASTM D5185m	>2	0	<1	0
Silver	ppm	ASTM D5185m	>2	0	0	0
Aluminum	ppm	ASTM D5185m	>20	2	2	4
Lead	ppm	ASTM D5185m	>40	0	<1	0
Copper	ppm	ASTM D5185m	>330	<1	<1	<1
Tin	ppm	ASTM D5185m	>15	0	0	0
Vanadium	ppm	ASTM D5185m		<1	0	0
Cadmium	ppm	ASTM D5185m		0	<1	0
ADDITIVES		method	limit/base	current	history1	history2
Boron	ppm	ASTM D5185m	0	7	4	5
Barium	ppm	ASTM D5185m	0	0	3	2
Molybdenum	ppm	ASTM D5185m	60	61	65	68
Manganese	ppm	ASTM D5185m	0	<1	0	<1
Magnesium	ppm	ASTM D5185m	1010	874	872	1031
Calcium	ppm	ASTM D5185m	1070	1016	1045	1151
Phosphorus	ppm	ASTM D5185m	1150	959	923	1089
Zinc	ppm	ASTM D5185m	1270	1141	1187	1340
Sulfur	ppm	ASTM D5185m	2060	2805	3284	3858
CONTAMINA	NTS	method	limit/base	current	history1	history2
Silicon	ppm	ASTM D5185m	>25	3	4	3
Sodium	ppm	ASTM D5185m		3	2	4
Potassium	ppm	ASTM D5185m	>20	3	7	9
INFRA-RED		method	limit/base	current	history1	history2
Soot %	%	*ASTM D7844	>6	2.2	1.6	1.5
Nitration	Abs/cm	*ASTM D7624	>20	9.3	8.4	8.7
Sulfation	Abs/.1mm	*ASTM D7415	>30	22.0	20.4	20.5
FLUID DEGRA	DATION	method	limit/base	current	history1	history2
Oxidation	Abs/.1mm	*ASTM D7414	>25	14.5	13.8	14.1
Base Number (BN)	mg KOH/g	ASTM D2896	9.8	8.1	8.5	8.4

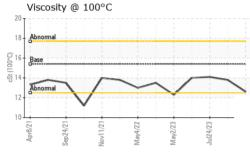
Sample Rating Trend

NORMAL



OIL ANALYSIS REPORT

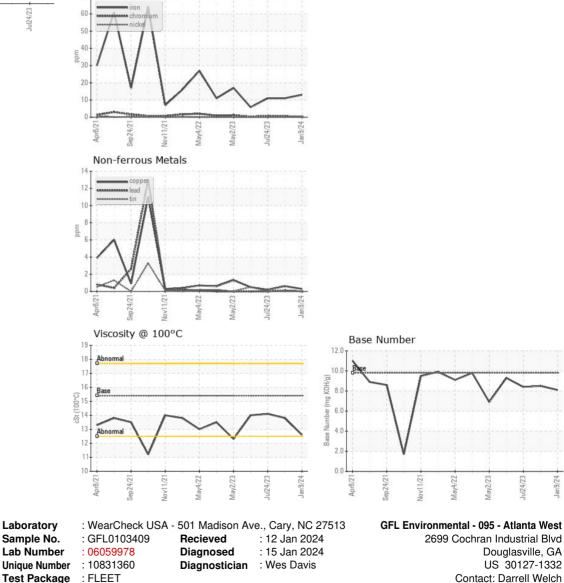




VISUAL		method	limit/base	current	history1	history2
White Metal	scalar	*Visual	NONE	NONE	NONE	NONE
Yellow Metal	scalar	*Visual	NONE	NONE	NONE	NONE
Precipitate	scalar	*Visual	NONE	NONE	NONE	NONE
Silt	scalar	*Visual	NONE	NONE	NONE	NONE
Debris	scalar	*Visual	NONE	NONE	NONE	NONE
Sand/Dirt	scalar	*Visual	NONE	NONE	NONE	NONE
Appearance	scalar	*Visual	NORML	NORML	NORML	NORML
Odor	scalar	*Visual	NORML	NORML	NORML	NORML
Emulsified Water	scalar	*Visual	>0.2	NEG	NEG	NEG
Free Water	scalar	*Visual		NEG	NEG	NEG
FLUID PROPE	RTIES	method	limit/base	current	history1	history2
Visc @ 100°C	cSt	ASTM D445	15.4	12.6	13.8	14.1
GRAPHS						

Ferrous Alloys

70





Certificate L2367 To discuss this sample report, contact Customer Service at 1-800-237-1369. * - Denotes test methods that are outside of the ISO 17025 scope of accreditation. Statements of conformity to specifications are based on the simple acceptance decision rule (JCGM 106:2012)

Submitted By: Darrell Welch

darrell.welch@gflenv.com

T: (800)207-6618

Page 2 of 2

lan9/24

F: