

## **OIL ANALYSIS REPORT**

Sample Rating Trend





Component Diesel Engine

Machine Id 4634M

PETRO CANADA DURON SHP 15W40 (--- GAL)

DIAGNOSIS	SAMPLE INFOR	MATION	method	limit/base	current	history1	history2
A Recommendation	Sample Number		Client Info		GFL0108814	GFL0105736	GFL0101438
The oil change at the time of sampling has been	Sample Date		Client Info		15 Jan 2024	19 Dec 2023	29 Nov 2023
noted. Resample at the next service interval to	Machine Age	hrs	Client Info		20530	20347	20201
monitor. No other corrective action is recommended	Oil Age	hrs	Client Info		20347	19401	20020
at this time.	Oil Changed		Client Info		Changed	Changed	Not Changd
<b>Wear</b> All component wear rates are normal.	Sample Status				MARGINAL	NORMAL	NORMAL
Contamination	CONTAMINAT	TION	method	limit/base	current	history1	history2
ight fuel dilution occurring. No other contaminants	Water		WC Method	>0.2	NEG	NEG	NEG
were detected in the oil.	Glycol		WC Method		NEG	NEG	NEG
Fluid Condition The BN result indicates that there is suitable	WEAR METAL	S	method	limit/base	current	history1	history2
Ikalinity remaining in the oil. The condition of the	Iron	ppm	ASTM D5185m	>90	63	48	44
il is suitable for further service.	Chromium	ppm	ASTM D5185m	>20	3	2	1
	Nickel	ppm	ASTM D5185m	>2	<1	<1	<1
	Titanium	ppm	ASTM D5185m	>2	<1	0	<1
	Silver	ppm	ASTM D5185m		0	0	<1
	Aluminum	ppm	ASTM D5185m	>20	6	5	5
	Lead	ppm	ASTM D5185m	>40	0	<1	0
	Copper	ppm	ASTM D5185m	>330	2	3	2
	Tin	ppm	ASTM D5185m		<1	0	<1
	Vanadium	ppm	ASTM D5185m		<1	<1	0
	Cadmium	ppm	ASTM D5185m		0	0	0
	ADDITIVES		method	limit/base	current	history1	history2
	Boron	ppm	ASTM D5185m	0	0	<1	0
	Barium	ppm	ASTM D5185m	0	<1	0	0
			AO INI DOTODITI	0		0	0
	Molybdenum		ASTM D5185m		53		57
	Molybdenum Manganese	ppm		60		55 <1	
	Manganese	ppm ppm	ASTM D5185m	60 0	53	55 <1	57
		ppm	ASTM D5185m ASTM D5185m	60 0 1010	53 <1	55	57 0
	Manganese Magnesium Calcium	ppm ppm ppm	ASTM D5185m ASTM D5185m ASTM D5185m	60 0 1010 1070	53 <1 858	55 <1 803	57 0 803
	Manganese Magnesium	ppm ppm ppm ppm	ASTM D5185m ASTM D5185m ASTM D5185m ASTM D5185m	60 0 1010 1070 1150	53 <1 858 946	55 <1 803 932	57 0 803 1007
	Manganese Magnesium Calcium Phosphorus	ppm ppm ppm ppm ppm	ASTM D5185m ASTM D5185m ASTM D5185m ASTM D5185m ASTM D5185m	60 0 1010 1070 1150 1270	53 <1 858 946 919	55 <1 803 932 810	57 0 803 1007 862
	Manganese Magnesium Calcium Phosphorus Zinc	ppm ppm ppm ppm ppm ppm ppm	ASTM D5185m ASTM D5185m ASTM D5185m ASTM D5185m ASTM D5185m	60 0 1010 1070 1150 1270	53 <1 858 946 919 1166 2701	55 <1 803 932 810 1033	57 0 803 1007 862 1090
	Manganese Magnesium Calcium Phosphorus Zinc Sulfur	ppm ppm ppm ppm ppm ppm ppm	ASTM D5185m ASTM D5185m ASTM D5185m ASTM D5185m ASTM D5185m ASTM D5185m	60 0 1010 1070 1150 1270 2060 limit/base	53 <1 858 946 919 1166 2701	55 <1 803 932 810 1033 2514	57 0 803 1007 862 1090 2888
	Manganese Magnesium Calcium Phosphorus Zinc Sulfur CONTAMINAN	ppm ppm ppm ppm ppm ppm ppm	ASTM D5185m ASTM D5185m ASTM D5185m ASTM D5185m ASTM D5185m ASTM D5185m	60 0 1010 1070 1150 1270 2060 limit/base	53 <1 858 946 919 1166 2701 current	55 <1 803 932 810 1033 2514 history1	57 0 803 1007 862 1090 2888 history2
	Manganese Magnesium Calcium Phosphorus Zinc Sulfur CONTAMINAN Silicon	ppm ppm ppm ppm ppm ppm ppm ppm	ASTM D5185m ASTM D5185m ASTM D5185m ASTM D5185m ASTM D5185m ASTM D5185m Method ASTM D5185m	60 0 1010 1070 1150 1270 2060 limit/base >25	53 <1 858 946 919 1166 2701 current 5	55 <1 803 932 810 1033 2514 history1 5	57 0 803 1007 862 1090 2888 history2 3
	Manganese Magnesium Calcium Phosphorus Zinc Sulfur CONTAMINAN Silicon Sodium	ppm ppm ppm ppm ppm ppm ppm ppm yts	ASTM D5185m ASTM D5185m ASTM D5185m ASTM D5185m ASTM D5185m ASTM D5185m ASTM D5185m ASTM D5185m	60 0 1010 1070 1150 1270 2060 limit/base >25 >20	53 <1 858 946 919 1166 2701 current 5 7	55 <1 803 932 810 1033 2514 history1 5 5	57 0 803 1007 862 1090 2888 history2 3 <1
	Manganese Magnesium Calcium Phosphorus Zinc Sulfur CONTAMINAN Silicon Sodium Potassium	ppm ppm ppm ppm ppm ppm ppm ppm ppm yTS	ASTM D5185m ASTM D5185m ASTM D5185m ASTM D5185m ASTM D5185m ASTM D5185m ASTM D5185m ASTM D5185m ASTM D5185m	60 0 1010 1070 1150 1270 2060 limit/base >25 >20	53 <1 858 946 919 1166 2701 current 5 7 9 9 ▲ 2.0	55 <1 803 932 810 1033 2514 history1 5 5 5 6	57 0 803 1007 862 1090 2888 history2 3 <1 9
	Manganese Magnesium Calcium Phosphorus Zinc Sulfur CONTAMINAN Silicon Sodium Potassium Fuel	ppm ppm ppm ppm ppm ppm ppm ppm ppm yTS	ASTM D5185m ASTM D5185m ASTM D5185m ASTM D5185m ASTM D5185m ASTM D5185m ASTM D5185m ASTM D5185m ASTM D5185m ASTM D5185m	60 0 1010 1070 1150 1270 2060 limit/base >25 >20 >3.0 limit/base	53 <1 858 946 919 1166 2701 current 5 7 9 ▲ 2.0	55 <1 803 932 810 1033 2514 history1 5 5 5 6 <1.0	57 0 803 1007 862 1090 2888 history2 3 <1 9 <1.0
	Manganese Magnesium Calcium Phosphorus Zinc Sulfur CONTAMINAN Silicon Sodium Potassium Fuel INFRA-RED	ppm ppm ppm ppm ppm ppm ppm vTTS ppm ppm ppm ppm %	ASTM D5185m ASTM D3524 method	60 0 1010 1070 1150 1270 2060 limit/base >20 >3.0 limit/base >6	53 <1 858 946 919 1166 2701 current 5 7 9 2.0 current 1.3	55 <1 803 932 810 1033 2514 history1 5 5 6 <1.0 history1 1	57 0 803 1007 862 1090 2888 history2 3 <1 9 <1.0 history2
	Manganese Magnesium Calcium Phosphorus Zinc Sulfur CONTAMINAN Silicon Sodium Potassium Fuel INFRA-RED Soot %	ppm ppm ppm ppm ppm ppm ppm vTTS ppm ppm ppm ppm %	ASTM D5185m ASTM D5185m	60 0 1010 1070 1150 1270 2060 limit/base >20 >3.0 limit/base >6 >20	53 <1 858 946 919 1166 2701 current 5 7 9 ▲ 2.0 current	55 <1 803 932 810 1033 2514 history1 5 5 6 <1.0 history1	57 0 803 1007 862 1090 2888 history2 3 <1 9 <1.0 history2 1
	Manganese Magnesium Calcium Phosphorus Zinc Sulfur CONTAMINAN Silicon Sodium Potassium Fuel INFRA-RED Soot % Nitration	ppm ppm ppm ppm ppm ppm ppm ppm vTTS ppm ppm ppm ppm %	ASTM D5185m ASTM D5844 *ASTM D7844	60 0 1010 1070 1150 1270 2060 limit/base >20 >3.0 limit/base >6 >20	53 <1 858 946 919 1166 2701 current 5 7 9 ▲ 2.0 current 1.3 12.6 23.3	55 <1 803 932 810 1033 2514 history1 5 5 5 6 <1.0 history1 1 1 1.1	57 0 803 1007 862 1090 2888 history2 3 <1 9 <1.0 history2 1 1 10.9
	Manganese Magnesium Calcium Phosphorus Zinc Sulfur CONTAMINAN Silicon Sodium Potassium Fuel INFRA-RED Soot % Nitration Sulfation	ppm ppm ppm ppm ppm ppm ppm ppm vTS ppm ppm ppm % % Abs/cm Abs/cm Abs/1mm	ASTM D5185m ASTM D5844 *ASTM D7844	60 0 1010 1070 1150 1270 2060 limit/base >25 >20 >3.0 limit/base >20 >30 limit/base	53 <1 858 946 919 1166 2701 current 5 7 9 ▲ 2.0 current 1.3 12.6 23.3	55 <1 803 932 810 1033 2514 history1 5 5 6 <1.0 history1 1 1.1.1 21.4	57 0 803 1007 862 1090 2888 history2 3 <1 9 <1.0 history2 1 10.9 20.5

Base Number (BN) mg KOH/g ASTM D2896 9.8

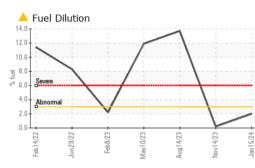
6.7

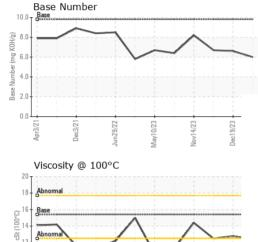
6.6

6.0



## **OIL ANALYSIS REPORT**

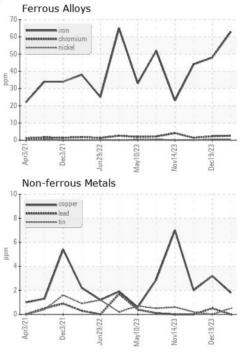


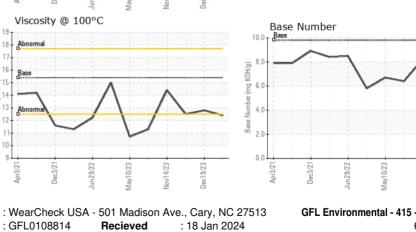


/lav10/23


Vov14/23

VISUAL		method	limit/base	current	history1	history2
White Metal	scalar	*Visual	NONE	NONE	NONE	NONE
Yellow Metal	scalar	*Visual	NONE	NONE	NONE	NONE
Precipitate	scalar	*Visual	NONE	NONE	NONE	NONE
Silt	scalar	*Visual	NONE	NONE	NONE	NONE
Debris	scalar	*Visual	NONE	NONE	NONE	NONE
Sand/Dirt	scalar	*Visual	NONE	NONE	NONE	NONE
Appearance	scalar	*Visual	NORML	NORML	NORML	NORML
Odor	scalar	*Visual	NORML	NORML	NORML	NORML
Emulsified Water	scalar	*Visual	>0.2	NEG	NEG	NEG
Free Water	scalar	*Visual		NEG	NEG	NEG
FLUID PROPE	RTIES	method	limit/base	current	history1	history2
Visc @ 100°C	cSt	ASTM D445	15.4	12.4	12.8	12.5
GRAPHS						





: 23 Jan 2024



Nov14/23

Dec19/23



10

8. Aor3/21

Dec3/21

Test Package : FLEET ( Additional Tests: FuelDilution, PercentFuel ) Certificate L2367 To discuss this sample report, contact Customer Service at 1-800-237-1369. \* - Denotes test methods that are outside of the ISO 17025 scope of accreditation. Statements of conformity to specifications are based on the simple acceptance decision rule (JCGM 106:2012)

Diagnosed

Diagnostician : Wes Davis

Laboratory

Sample No.

Lab Number

Unique Number

Dec19/23

19

18 17

16

11 10

9.

: 06064861

: 10836243