

## **OIL ANALYSIS REPORT**

### KEMP QUARRIES / BCS - GRAV **OHT121** Component

**Diesel Engine** 

PETRO CANADA DURON SHP 15W40 (--- GAL

#### DIAGNOSIS

#### Recommendation

Oil and filter change at the time of sampling has been noted. Resample at the next service interval to monitor. (Customer Sample Comment: Pm-1)

#### Wear

All component wear rates are normal.

#### Contamination

Fuel content negligible. There is no indication of any contamination in the oil.

#### Fluid Condition

The oil viscosity is lower than normal. The BN result indicates that there is suitable alkalinity remaining in the oil. Confirm oil type.

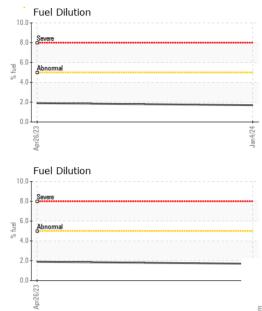
	/					500311	
VETTE [67	476]						
AL)			Apr2023	Jan2024			
SAMPLE INFOR	MATION	method	limit/base	current	history1	history2	
Sample Number		Client Info		PCA0069775	PCA0086005		
Sample Date		Client Info		04 Jan 2024	26 Apr 2023		
Machine Age	hrs	Client Info		59361	59361		
Dil Age	hrs	Client Info		59361	59361		
Dil Changed		Client Info		Changed	N/A		
Sample Status				ATTENTION	ATTENTION		
CONTAMINAT	ION	method	limit/base	current	history1	history2	
Water		WC Method	>0.2	NEG	NEG		
Glycol		WC Method		NEG	NEG		
WEAR METAL	.S	method	limit/base	current	history1	history2	
ron	ppm	ASTM D5185m	>100	14	6		
Chromium	ppm	ASTM D5185m	>20	<1	<1		
Nickel	ppm	ASTM D5185m	>4	0	<1		
Fitanium	ppm	ASTM D5185m		0	<1		
Silver	ppm	ASTM D5185m	>3	0	0		
Aluminum	ppm	ASTM D5185m	>20	2	3		
ead	ppm	ASTM D5185m	>40	1	<1		
Copper	ppm	ASTM D5185m	>330	6	6		
Гin	ppm	ASTM D5185m	>15	<1	0		
Vanadium	ppm	ASTM D5185m		0	0		
Cadmium	ppm	ASTM D5185m		0	0		
ADDITIVES		method	limit/base	current	history1	history2	
Boron	ppm	ASTM D5185m	0	21	300		
Barium	ppm	ASTM D5185m	0	0	0		
Molybdenum	ppm	ASTM D5185m	60	39	100		
Manganese	ppm	ASTM D5185m	0	<1	<1		
Magnesium	ppm	ASTM D5185m	1010	591	542		
Calcium	ppm	ASTM D5185m	1070	1839	1803		
Phosphorus	ppm	ASTM D5185m	1150	905	736		
Zinc	ppm	ASTM D5185m	1270	1158	908		
Sulfur	ppm	ASTM D5185m	2060	3160	2846		
CONTAMINAN	ITS	method	limit/base	current	history1	history2	
Silicon	ppm	ASTM D5185m	>25	4	7		
	ppm	ASTM D5185m		2	<1		
Sodium	1-1-						
	ppm	ASTM D5185m	>20	1	1		
Potassium		ASTM D5185m ASTM D3524	>20 >5	1 1.7	1 1.9		
Potassium	ppm			1.7			
Potassium Fuel INFRA-RED	ppm	ASTM D3524	>5	1.7	1.9		
Potassium Fuel INFRA-RED Soot %	ppm %	ASTM D3524 method	>5 limit/base	1.7 current	1.9 history1	 history2	
Potassium Fuel INFRA-RED Soot % Nitration	ppm %	ASTM D3524 method *ASTM D7844	>5 limit/base >3	1.7 current 0.4	1.9 history1 0.1	 history2 	
Potassium Fuel INFRA-RED Goot % Vitration	ppm % % Abs/cm Abs/.1mm	ASTM D3524 method *ASTM D7844 *ASTM D7624 *ASTM D7415	>5 limit/base >3 >20	1.7 current 0.4 5.6	1.9 history1 0.1 5.6	 history2 	
Soot % Nitration Sulfation	ppm % % Abs/cm Abs/.1mm	ASTM D3524 method *ASTM D7844 *ASTM D7624 *ASTM D7415	>5 limit/base >3 >20 >30	1.7 current 0.4 5.6 16.8	1.9 history1 0.1 5.6 19.0	 history2  	


Sample Rating Trend

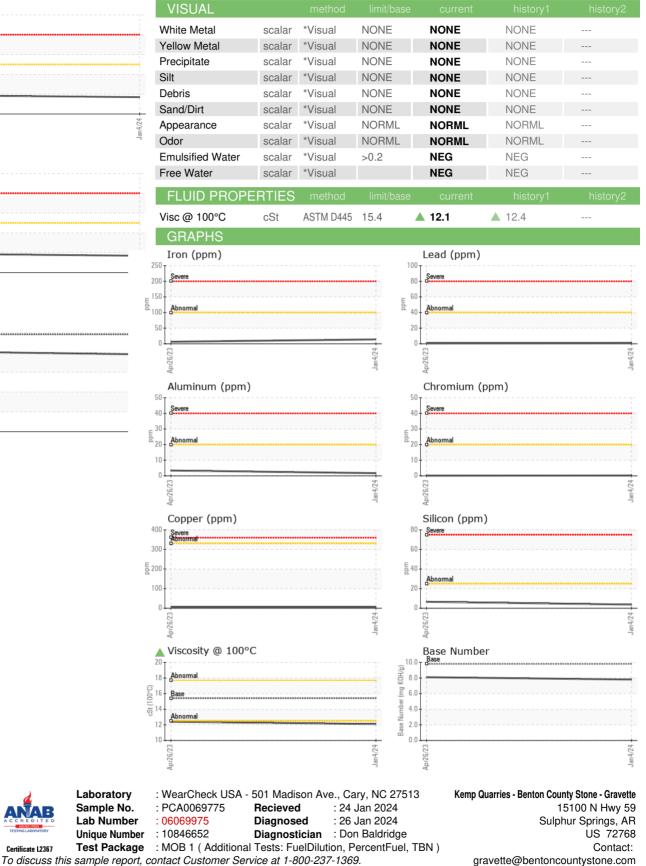
VISCOSITY



# **OIL ANALYSIS REPORT**







\* - Denotes test methods that are outside of the ISO 17025 scope of accreditation.

Statements of conformity to specifications are based on the simple acceptance decision rule (JCGM 106:2012)

Certificate L2367

Laboratory

Sample No.

T:

F: