

OIL ANALYSIS REPORT

Sample Rating Trend



Area MONTGOMERY Machine Id MACK 420041

Component Diesel Engine Fluid

PETRO CANADA DURON SHP 15W40 (--- LTR)

| DN SHP 15W40 (LTR) | | | | | | | | |
|---------------------|----------|-------------|------------|-------------|-------------|------------|--|--|
| SAMPLE INFOR | RMATION | method | limit/base | current | history1 | history2 | | |
| Sample Number | | Client Info | | GFL0081868 | GFL0081883 | GFL009130 | | |
| Sample Date | | Client Info | | 31 Jan 2024 | 08 Jan 2024 | 28 Dec 202 | | |
| Machine Age | hrs | Client Info | | 9267 | 9122 | 9034 | | |
| Oil Age | hrs | Client Info | | 951 | 806 | 718 | | |
| Oil Changed | | Client Info | | Not Changd | Not Changd | Not Changd | | |
| Sample Status | | | | NORMAL | NORMAL | NORMAL | | |
| CONTAMINA | ΓΙΟΝ | method | limit/base | current | history1 | history2 | | |
| Fuel | | WC Method | >3.0 | <1.0 | <1.0 | <1.0 | | |
| Water | | WC Method | >0.2 | NEG | NEG | NEG | | |
| Glycol | | WC Method | | NEG | NEG | NEG | | |
| WEAR METAI | _S | method | limit/base | current | history1 | history2 | | |
| Iron | ppm | ASTM D5185m | >120 | 10 | 6 | 5 | | |
| Chromium | ppm | ASTM D5185m | >20 | <1 | <1 | <1 | | |
| Nickel | ppm | ASTM D5185m | >5 | 2 | 0 | 0 | | |
| Titanium | ppm | ASTM D5185m | >2 | <1 | 0 | <1 | | |
| Silver | ppm | ASTM D5185m | >2 | 0 | 0 | 0 | | |
| Aluminum | ppm | ASTM D5185m | >20 | 4 | 2 | 2 | | |
| Lead | ppm | ASTM D5185m | >40 | <1 | 0 | 0 | | |
| Copper | ppm | ASTM D5185m | >330 | 2 | <1 | <1 | | |
| Tin | ppm | ASTM D5185m | >15 | <1 | 0 | <1 | | |
| Vanadium | ppm | ASTM D5185m | | 0 | 0 | 0 | | |
| Cadmium | ppm | ASTM D5185m | | <1 | 0 | 0 | | |
| ADDITIVES | | method | limit/base | current | history1 | history2 | | |
| Boron | ppm | ASTM D5185m | 0 | 2 | 0 | 3 | | |
| Barium | ppm | ASTM D5185m | 0 | 0 | 0 | 0 | | |
| Molybdenum | ppm | ASTM D5185m | 60 | 66 | 63 | 61 | | |
| Manganese | ppm | ASTM D5185m | 0 | <1 | 0 | <1 | | |
| Magnesium | ppm | ASTM D5185m | 1010 | 1014 | 979 | 970 | | |
| Calcium | ppm | ASTM D5185m | 1070 | 988 | 1080 | 1084 | | |
| Phosphorus | ppm | ASTM D5185m | 1150 | 892 | 993 | 978 | | |
| Zinc | ppm | ASTM D5185m | 1270 | 1286 | 1223 | 1305 | | |
| Sulfur | ppm | ASTM D5185m | 2060 | 2569 | 3110 | 3056 | | |
| CONTAMINA | NTS | method | limit/base | current | history1 | history2 | | |
| Silicon | ppm | ASTM D5185m | >25 | 7 | 4 | 5 | | |
| Sodium | ppm | ASTM D5185m | | 0 | 2 | 2 | | |
| Potassium | ppm | ASTM D5185m | >20 | 13 | 6 | 5 | | |
| INFRA-RED | | method | limit/base | current | history1 | history2 | | |
| Soot % | % | *ASTM D7844 | >4 | 0.3 | 0.3 | 0.2 | | |
| Nitration | Abs/cm | *ASTM D7624 | >20 | 8.0 | 7.3 | 6.8 | | |
| Sulfation | Abs/.1mm | *ASTM D7415 | >30 | 19.3 | 18.7 | 18.2 | | |
| FLUID DEGRA | DATION | method | limit/base | current | history1 | history2 | | |
| Oxidation | Abs/.1mm | *ASTM D7414 | >25 | 15.0 | 14.5 | 14.2 | | |
| | | ASTM D2896 | | 7.1 | 7.9 | 7.3 | | |

Recommendation Resample at the next service interval to monitor.

Wear

All component wear rates are normal.

Contamination

DIAGNOSIS

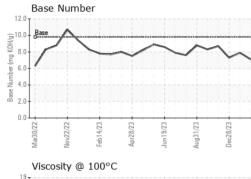
There is no indication of any contamination in the oil.

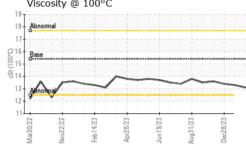
Fluid Condition

The BN result indicates that there is suitable alkalinity remaining in the oil. The condition of the oil is suitable for further service.

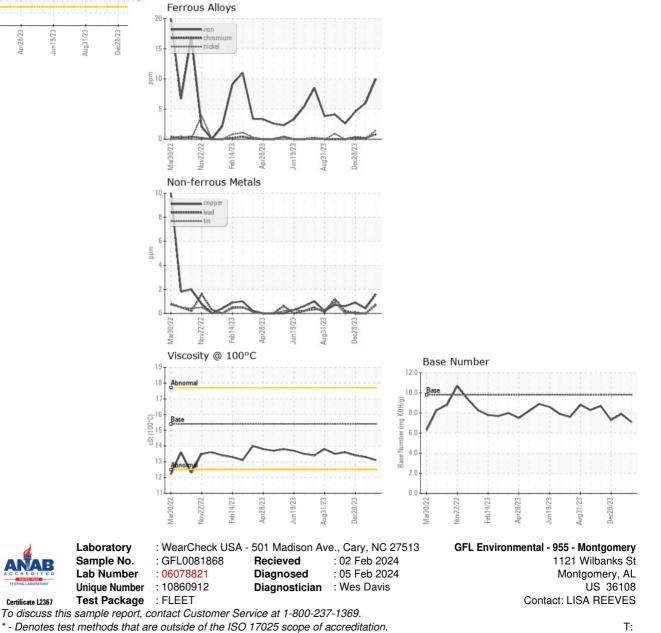


OIL ANALYSIS REPORT





| VISUAL | | method | limit/base | current | history1 | history2 |
|------------------|--------|-----------|------------|---------|----------|----------|
| White Metal | scalar | *Visual | NONE | LIGHT | NONE | NONE |
| Yellow Metal | scalar | *Visual | NONE | NONE | NONE | NONE |
| Precipitate | scalar | *Visual | NONE | NONE | NONE | NONE |
| Silt | scalar | *Visual | NONE | NONE | NONE | NONE |
| Debris | scalar | *Visual | NONE | NONE | NONE | NONE |
| Sand/Dirt | scalar | *Visual | NONE | NONE | NONE | NONE |
| Appearance | scalar | *Visual | NORML | NORML | NORML | NORML |
| Odor | scalar | *Visual | NORML | NORML | NORML | NORML |
| Emulsified Water | scalar | *Visual | >0.2 | NEG | NEG | NEG |
| Free Water | scalar | *Visual | | NEG | NEG | NEG |
| FLUID PROPE | RTIES | method | limit/base | current | history1 | history2 |
| Visc @ 100°C | cSt | ASTM D445 | 15.4 | 13.1 | 13.3 | 13.4 |
| GRAPHS | | | | | | |



Ś

Submitted By: Lisa Reeves Page 2 of 2

F: