

# **OIL ANALYSIS REPORT**

## Sample Rating Trend

# NORMAL

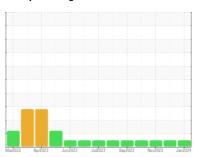


# (62A1037) ALEXANDER CITY Machine Id 413057

Component

Diesel Engine

PETRO CANADA DURON SHP 15W40 (--- GAL)





## DIAGNOSIS

## Recommendation

Resample at the next service interval to monitor.

#### Wear

Metal levels are typical for a new component breaking in.

## Contamination

There is no indication of any contamination in the oil

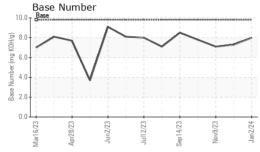
## **Fluid Condition**

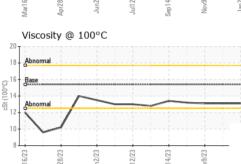
The BN result indicates that there is suitable alkalinity remaining in the oil. The condition of the oil is suitable for further service.

SAMPLE INFORI	MATION	method	limit/base	current	history1	history2
Sample Number		Client Info		GFL0080729	GFL0092382	GFL0089920
Sample Date		Client Info		02 Jan 2024	27 Nov 2023	09 Nov 2023
Machine Age	hrs	Client Info		1917	1783	1659
Oil Age	hrs	Client Info		1917	1783	1659
Oil Changed		Client Info		N/A	N/A	N/A
Sample Status				NORMAL	NORMAL	NORMAL
CONTAMINAT	ION	method	limit/base	current	history1	history2
Fuel		WC Method	>3.0	<1.0	<1.0	<1.0
Water		WC Method	>0.2	NEG	NEG	NEG
Glycol		WC Method		NEG	NEG	NEG
WEAR METAL	S	method	limit/base	current	history1	history2
Iron	ppm	ASTM D5185m	>120	6	4	11
Chromium	ppm	ASTM D5185m	>20	<1	0	<1
Nickel	ppm	ASTM D5185m	>5	0	1	1
Titanium	ppm	ASTM D5185m	>2	0	0	0
Silver	ppm	ASTM D5185m	>2	0	0	<1
Aluminum	ppm	ASTM D5185m	>20	2	2	5
Lead	ppm	ASTM D5185m	>40	<1	0	0
Copper	ppm	ASTM D5185m	>330	2	<1	9
Tin	ppm	ASTM D5185m	>15	<1	0	<1
Vanadium	ppm	ASTM D5185m		0	0	0
Cadmium	ppm	ASTM D5185m		0	0	0
ADDITIVES		method	limit/base	current	history1	history2
Boron	ppm	ASTM D5185m	0	13	7	7
Barium	ppm	ASTM D5185m	0	0	0	0
Molybdenum	ppm	ASTM D5185m	60	60	66	58
Manganese	ppm	ASTM D5185m	0	<1	0	<1
Magnesium	ppm	ASTM D5185m	1010	918	1041	863
Calcium	ppm	ASTM D5185m	1070	1043	1241	1014
Phosphorus	ppm	ASTM D5185m	1150	997	1170	933
Zinc	ppm	ASTM D5185m	1270	1212	1471	1126
Zinc Sulfur	ppm ppm	ASTM D5185m ASTM D5185m	1270 2060			
	ppm			1212	1471	1126
Sulfur	ppm	ASTM D5185m	2060 limit/base	1212 3099	1471 3606	1126 2609
Sulfur CONTAMINAN	ppm TS	ASTM D5185m method	2060 limit/base	1212 3099 current	1471 3606 history1	1126 2609 history2
Sulfur CONTAMINAN Silicon	ppm TS ppm	ASTM D5185m method ASTM D5185m	2060 limit/base	1212 3099 current	1471 3606 history1	1126 2609 history2
Sulfur  CONTAMINAN  Silicon  Sodium	TS ppm ppm	ASTM D5185m  method  ASTM D5185m  ASTM D5185m	2060 limit/base >25	1212 3099 current 5	1471 3606 history1 10 2	1126 2609 history2 8 4
Sulfur  CONTAMINAN  Silicon  Sodium  Potassium	TS ppm ppm	ASTM D5185m method ASTM D5185m ASTM D5185m ASTM D5185m	2060 limit/base >25 >20	1212 3099 current 5 1	1471 3606 history1 10 2 <1	1126 2609 history2 8 4
Sulfur  CONTAMINAN Silicon Sodium Potassium INFRA-RED	ppm TS ppm ppm ppm	ASTM D5185m  method  ASTM D5185m  ASTM D5185m  ASTM D5185m  method	2060 limit/base >25 >20 limit/base >4	1212 3099 current 5 1 5	1471 3606 history1 10 2 <1 history1	1126 2609 history2 8 4 8 history2
Sulfur  CONTAMINAN Silicon Sodium Potassium INFRA-RED Soot %	ppm TS ppm ppm ppm	ASTM D5185m  method  ASTM D5185m  ASTM D5185m  ASTM D5185m  method  *ASTM D7844	2060 limit/base >25 >20 limit/base >4	1212 3099 current 5 1 5 current 0.2	1471 3606 history1 10 2 <1 history1 0.3	1126 2609 history2 8 4 8 history2
Sulfur  CONTAMINAN Silicon Sodium Potassium INFRA-RED Soot % Nitration	ppm ppm ppm ppm Abs/.1mm	ASTM D5185m  method  ASTM D5185m  ASTM D5185m  ASTM D5185m  method  *ASTM D7844  *ASTM D7624  *ASTM D76145	2060 limit/base >25 >20 limit/base >4 >20	1212 3099 current 5 1 5 current 0.2 6.5	1471 3606 history1 10 2 <1 history1 0.3 8.4	1126 2609 history2 8 4 8 history2 0.4 8.1
Sulfur  CONTAMINAN Silicon Sodium Potassium INFRA-RED Soot % Nitration Sulfation	ppm ppm ppm ppm Abs/.1mm	ASTM D5185m  method  ASTM D5185m  ASTM D5185m  ASTM D5185m  method  *ASTM D7844  *ASTM D7624  *ASTM D76145	2060  limit/base >25 >20  limit/base >4 >20 >30	1212 3099 current 5 1 5 current 0.2 6.5 17.8	1471 3606 history1 10 2 <1 history1 0.3 8.4 18.2	1126 2609 history2 8 4 8 history2 0.4 8.1 19.5



## **OIL ANALYSIS REPORT**

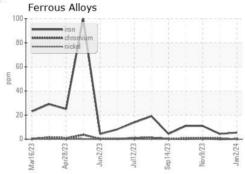


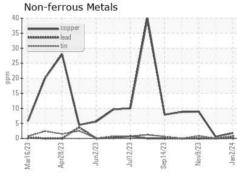


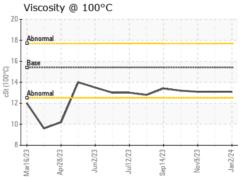
VISUAL		method	limit/base	current	history1	history2
White Metal	scalar	*Visual	NONE	NONE	NONE	NONE
Yellow Metal	scalar	*Visual	NONE	NONE	NONE	NONE
Precipitate	scalar	*Visual	NONE	NONE	NONE	NONE
Silt	scalar	*Visual	NONE	NONE	NONE	NONE
Debris	scalar	*Visual	NONE	NONE	NONE	NONE
Sand/Dirt	scalar	*Visual	NONE	NONE	NONE	NONE
Appearance	scalar	*Visual	NORML	NORML	NORML	NORML
Odor	scalar	*Visual	NORML	NORML	NORML	NORML
<b>Emulsified Water</b>	scalar	*Visual	>0.2	NEG	NEG	NEG
Free Water	scalar	*Visual		NEG	NEG	NEG

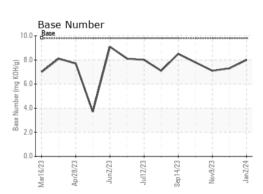
FLUID PROPE	RTIES	method				history2
Visc @ 100°C	cSt	ASTM D445	15.4	13.1	13.1	13.1

## **GRAPHS**













Certificate L2367

Laboratory

Sample No. Lab Number **Unique Number** Test Package : FLEET

: WearCheck USA - 501 Madison Ave., Cary, NC 27513 : GFL0080729 : 06079002 : 10861093

Recieved Diagnosed Diagnostician : Wes Davis

: 02 Feb 2024 : 05 Feb 2024 GFL Environmental - 172 - Montgomery-Alexander City-Tallahassee

Multiple Sites Montgomery, AL US 36108

Contact: BRANDON HURST brandonhurst@gflenv.com

T: F:

To discuss this sample report, contact Customer Service at 1-800-237-1369.

\* - Denotes test methods that are outside of the ISO 17025 scope of accreditation. Statements of conformity to specifications are based on the simple acceptance decision rule (JCGM 106:2012)