

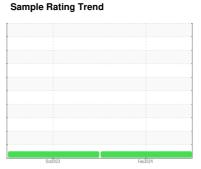
# **OIL ANALYSIS REPORT**



424082 - SW4406

Component **Diesel Engine** 

PETRO CANADA DURON SHP 15W40 (--- GAL)





## DIAGNOSIS

### Recommendation

Resample at the next service interval to monitor.

All component wear rates are normal.

### Contamination

There is no indication of any contamination in the


### **Fluid Condition**

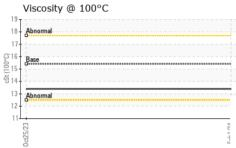
The BN result indicates that there is suitable alkalinity remaining in the oil. The condition of the oil is suitable for further service.

•	,		0ct2023	Feb2024		
SAMPLE INFORM	MATION	method				history2
Sample Number		Client Info		GFL0103976	GFL0093314	
Sample Date		Client Info		01 Feb 2024	25 Oct 2023	
Machine Age	hrs	Client Info		21810	21213	
Oil Age	hrs	Client Info		0	21213	
Oil Changed		Client Info		Changed	Changed	
Sample Status				NORMAL	NORMAL	
CONTAMINATI	ON	method	limit/base	current	history1	history2
Fuel		WC Method	>3.0	<1.0	<1.0	
Water		WC Method	>0.2	NEG	NEG	
Glycol		WC Method	7 0.2	NEG	NEG	
WEAR METALS	S	method	limit/base	current	history1	history2
Iron		ASTM D5185m	>120	11	18	
Chromium	ppm			<1	<1	
Onromium Nickel	ppm	ASTM D5185m		0		
	ppm	ASTM D5185m	>5		<1	
Titanium	ppm	ASTM D5185m		0	<1	
Silver	ppm	ASTM D5185m	>2	0	0	
Aluminum	ppm	ASTM D5185m		6	5	
Lead	ppm	ASTM D5185m	>40	2	2	
Copper	ppm	ASTM D5185m	>330	2	10	
Tin	ppm	ASTM D5185m	>15	<1	2	
Vanadium	ppm	ASTM D5185m		<1	0	
Cadmium	ppm	ASTM D5185m		0	0	
ADDITIVES		method	limit/base	current	history1	history2
Boron	ppm	ASTM D5185m	0	2	6	
Barium	ppm	ASTM D5185m	0	0	19	
Molybdenum	ppm	ASTM D5185m	60	58	56	
Manganese	ppm	ASTM D5185m	0	<1	<1	
Magnesium	ppm	ASTM D5185m	1010	937	752	
Calcium	ppm	ASTM D5185m	1070	1059	1089	
Phosphorus	ppm	ASTM D5185m	1150	991	821	
Zinc	ppm	ASTM D5185m	1270	1255	1024	
Sulfur	ppm	ASTM D5185m	2060	2804	3174	
CONTAMINAN	TS	method	limit/base	current	history1	history2
Silicon	ppm	ASTM D5185m	>25	5	6	
Sodium	ppm	ASTM D5185m		8	7	
Potassium	ppm	ASTM D5185m	>20	5	3	
INFRA-RED		method	limit/base	current	history1	history2
Soot %	%	*ASTM D7844	>4	0.3	0.4	
Nitration	Abs/cm	*ASTM D7624	>20	8.4	9.0	
Sulfation	Abs/.1mm	*ASTM D7415	>30	20.2	20.8	
FLUID DEGRAD	ATION	method	limit/base	current	history1	history2
Oxidation	Abs/.1mm	*ASTM D7414	>25	16.9	18.3	
Base Number (BN)	mg KOH/g	ASTM D2896	9.8	6.7	6.4	
Dase Mullibel (DIV)	ilig KOH/g	MOTIVI DE030	5.0	0.7	0.4	



# **OIL ANALYSIS REPORT**

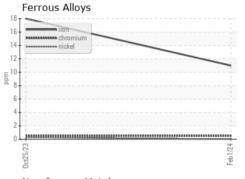


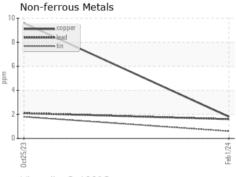


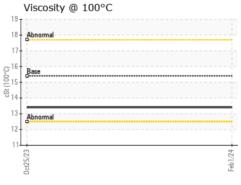
VISUAL		method	limit/base	current	history1	history2
White Metal	scalar	*Visual	NONE	NONE	NONE	
Yellow Metal	scalar	*Visual	NONE	NONE	NONE	
Precipitate	scalar	*Visual	NONE	NONE	NONE	
Silt	scalar	*Visual	NONE	NONE	NONE	
Debris	scalar	*Visual	NONE	NONE	NONE	
Sand/Dirt	scalar	*Visual	NONE	NONE	NONE	
Appearance	scalar	*Visual	NORML	NORML	NORML	
Odor	scalar	*Visual	NORML	NORML	NORML	
<b>Emulsified Water</b>	scalar	*Visual	>0.2	NEG	NEG	
Free Water	scalar	*Visual		NEG	NEG	

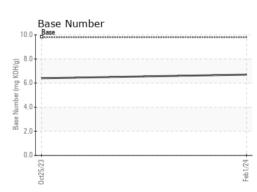
FLUID PROP	ERHES	method			history1	history2
Visc @ 100°C	cSt	ASTM D445	15.4	13.4	13.4	

## **GRAPHS**













Certificate L2367

Laboratory Sample No. Lab Number

Unique Number : 10863170 Test Package : FLEET

: WearCheck USA - 501 Madison Ave., Cary, NC 27513 : GFL0103976 : 06081079

To discuss this sample report, contact Customer Service at 1-800-237-1369.

: 06 Feb 2024 Recieved Diagnosed Diagnostician : Wes Davis

: 06 Feb 2024

GFL Environmental - 865 - East Mount Hauling 7213 East Mount Houston Road Houston, TX

US 77050 Contact: Saul Castillo saul.castillo@gflenv.com

\* - Denotes test methods that are outside of the ISO 17025 scope of accreditation. Statements of conformity to specifications are based on the simple acceptance decision rule (JCGM 106:2012) T:

F: