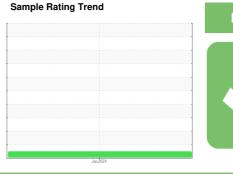


## **OIL ANALYSIS REPORT**

# (P1007806) Preferred Service-Tractor [Preferred Service-Tractor] 192A02032

**Diesel Engine** 

PETRO CANADA DURON SHP 10W30 (36 QTS)





### DIAGNOSIS

### Recommendation

Resample at the next service interval to monitor.

Metal levels are typical for a new component breaking in.

### Contamination

There is no indication of any contamination in the

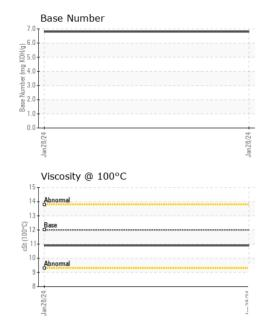
### **Fluid Condition**

The BN result indicates that there is suitable alkalinity remaining in the oil. The condition of the oil is suitable for further service.

QTS)				Jan 2024		
SAMPLE INFORM	MATION	method	limit/base	current	history1	history2
Sample Number		Client Info		PCA0116701		
Sample Date		Client Info		28 Jan 2024		
Machine Age	mls	Client Info		284818		
Oil Age	mls	Client Info		14184		
Oil Changed		Client Info		Changed		
Sample Status				NORMAL		
CONTAMINAT	ION	method	limit/base	current	history1	history2
Fuel		WC Method	>6.0	<1.0		
Water		WC Method	>0.2	NEG		
Glycol		WC Method		NEG		
WEAR METAL	S	method	limit/base	current	history1	history2
Iron	ppm	ASTM D5185m	>100	39		
Chromium	ppm	ASTM D5185m	>20	<1		
Nickel	ppm	ASTM D5185m	>2	0		
Titanium	ppm	ASTM D5185m		<1		
Silver	ppm	ASTM D5185m	>2	0		
Aluminum	ppm	ASTM D5185m	>25	3		
Lead	ppm	ASTM D5185m	>40	<1		
Copper	ppm	ASTM D5185m	>330	15		
Tin	ppm	ASTM D5185m	>15	<1		
Vanadium	ppm	ASTM D5185m		0		
Cadmium	ppm	ASTM D5185m		0		
ADDITIVES		method	limit/base	current	history1	history2
Boron	ppm	ASTM D5185m	2	<1		
Barium	ppm	ASTM D5185m	0	3		
Molybdenum	ppm	ASTM D5185m	50	58		
Manganese	ppm	ASTM D5185m	0	<1		
Magnesium	ppm	ASTM D5185m	950	942		
Calcium	ppm	ASTM D5185m	1050	1015		
Phosphorus	ppm	ASTM D5185m	995	950		
Zinc	ppm	ASTM D5185m	1180	1204		
Sulfur	ppm	ASTM D5185m	2600	2954		
CONTAMINAN	TS	method	limit/base	current	history1	history2
Silicon	ppm	ASTM D5185m	>25	5		
Sodium	ppm	ASTM D5185m		3		
Potassium	ppm	ASTM D5185m	>20	3		
INFRA-RED		method	limit/base	current	history1	history2
Soot %	%	*ASTM D7844	>3	0.4		
Nitration	Abs/cm	*ASTM D7624	>20	8.9		
Sulfation	Abs/.1mm	*ASTM D7415	>30	19.8		
FLUID DEGRAE		method	limit/base	current	history1	history2
Oxidation	Abs/.1mm	*ASTM D7414	>25	16.1		
Base Number (BN)	mg KOH/g	ASTM D2896		6.8		



# **OIL ANALYSIS REPORT**




VISUAL		method	limit/base	current	history1	history2
White Metal	scalar	*Visual	NONE	NONE		
Yellow Metal	scalar	*Visual	NONE	NONE		
Precipitate	scalar	*Visual	NONE	NONE		
Silt	scalar	*Visual	NONE	NONE		
Debris	scalar	*Visual	NONE	NONE		
Sand/Dirt	scalar	*Visual	NONE	NONE		
Appearance	scalar	*Visual	NORML	NORML		
Odor	scalar	*Visual	NORML	NORML		
<b>Emulsified Water</b>	scalar	*Visual	>0.2	NEG		
Free Water	scalar	*Visual		NEG		
FLUID PROPE	DTIES	method	limit/hase	current	history1	history2

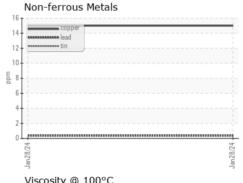
10.9

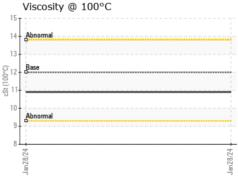
ASTM D445 12.00

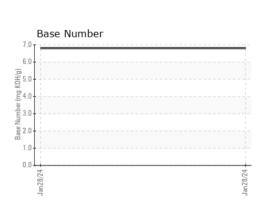
Visc @	100°C
GRA	PHS



cSt









Certificate L2367

Laboratory Sample No.

Lab Number : 06082272

: PCA0116701 Unique Number: 10869717 Test Package : FLEET

: WearCheck USA - 501 Madison Ave., Cary, NC 27513 Received : 07 Feb 2024 **Tested** 

: 07 Feb 2024 : 07 Feb 2024 - Wes Davis Diagnosed

Transervice - Shop 1920 - Preferred Service 1955 W. North Avenue, Bldg K

Melrose Park, IL US 60160 Contact: Tom Lindeman

To discuss this sample report, contact Customer Service at 1-800-237-1369.

\* - Denotes test methods that are outside of the ISO 17025 scope of accreditation. Statements of conformity to specifications are based on the simple acceptance decision rule (JCGM 106:2012)

Submitted By: Tom Lindeman

tlindemann@transervice.com

T: (630)376-8946