

## **OIL ANALYSIS REPORT**

#### Sample Rating Trend

# NORMAL

#### Area (AY411B) Supermarket - Tractor Machine Id FREIGHTLINER 107A8808 Component

Diesel Engine

PETRO CANADA DURON SHP 10W30 (11 GAL)

### DIAGNOSIS

#### Recommendation

Resample at the next service interval to monitor.

#### Wear

Metal levels are typical for a new component breaking in.

#### Contamination

There is no indication of any contamination in the oil.

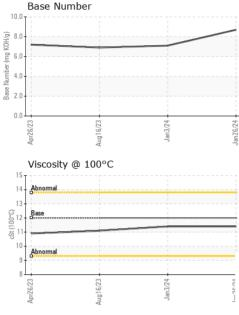
#### **Fluid Condition**

The BN result indicates that there is suitable alkalinity remaining in the oil. The condition of the oil is suitable for further service.

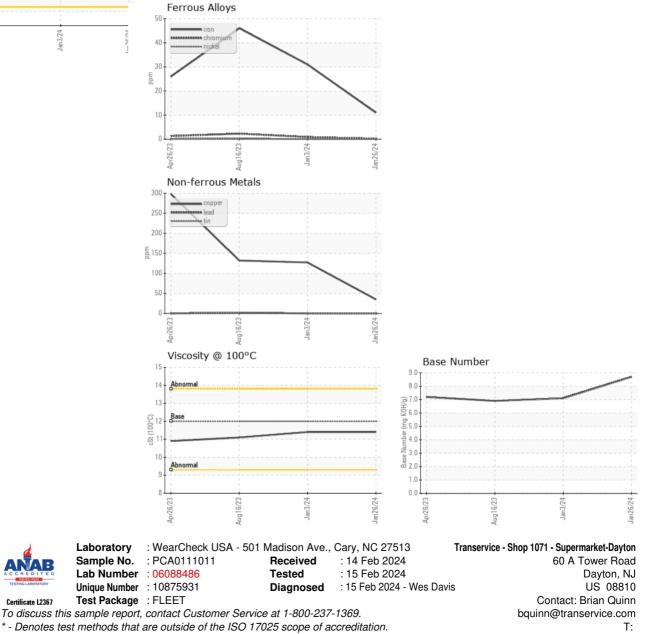
AL)		Apr202	3 Aug2023	Jan2024 Ja	m2024	
SAMPLE INFORI	MATION	method	limit/base	current	history1	history2
Sample Number		Client Info		PCA0111011	PCA0110981	PCA0104122
Sample Date		Client Info		26 Jan 2024	03 Jan 2024	16 Aug 2023
lachine Age	mls	Client Info		54240	52105	36998
Dil Age	mls	Client Info		2135	15107	12598
Dil Changed		Client Info		Changed	Changed	Changed
Sample Status				NORMAL	NORMAL	NORMAL
CONTAMINAT	ION	method	limit/base	current	history1	history2
uel		WC Method	>5	<1.0	<1.0	<1.0
Vater		WC Method	>0.2	NEG	NEG	NEG
alycol		WC Method		NEG	NEG	NEG
WEAR METAL	S	method	limit/base	current	history1	history2
ron	ppm	ASTM D5185m	>80	11	31	46
Chromium	ppm	ASTM D5185m	>5	<1	<1	2
lickel	ppm	ASTM D5185m	>2	0	0	<1
ïtanium	ppm	ASTM D5185m		0	0	<1
Silver	ppm	ASTM D5185m	>3	0	0	0
luminum	ppm	ASTM D5185m	>30	2	10	26
ead	ppm	ASTM D5185m	>30	0	0	2
opper	ppm	ASTM D5185m	>150	35	127	132
in	ppm		>5	0	<1	2
anadium	ppm	ASTM D5185m		0	0	<1
admium	ppm	ASTM D5185m		0	0	0
ADDITIVES		method	limit/base	current	history1	history2
Boron	ppm	ASTM D5185m	2	6	16	13
Barium	ppm	ASTM D5185m	0	8	3	0
lolybdenum	ppm	ASTM D5185m	50	61	66	64
langanese	ppm	ASTM D5185m	0	0	<1	2
lagnesium	ppm	ASTM D5185m	950	868	933	915
alcium	ppm	ASTM D5185m	1050	1008	1198	1400
hosphorus	ppm	ASTM D5185m	995	896	970	933
linc	ppm	ASTM D5185m	1180	1135	1249	1218
Sulfur	ppm	ASTM D5185m	2600	2856	2817	2712
CONTAMINAN	TS	method	limit/base	current	history1	history2
ilicon	ppm	ASTM D5185m	>20	3	6	8
Sodium	ppm	ASTM D5185m		0	0	5
otassium	ppm	ASTM D5185m	>20	12	37	76
INFRA-RED		method	limit/base	current	history1	history2
Soot %	%	*ASTM D7844	>3	0.3	0.7	0.8
litration	Abs/cm	*ASTM D7624	>20	5.6	8.2	9.8
Sulfation	Abs/.1mm	*ASTM D7415	>30	18.2	20.5	22.4
FLUID DEGRAD	DATION	method	limit/base	current	history1	history2
Dxidation	Abs/.1mm	*ASTM D7414	>25	13.6	16.1	18.9

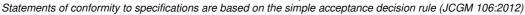


## **OIL ANALYSIS REPORT**



VISUAL		method	limit/base	current	history1	history2
White Metal	scalar	*Visual	NONE	NONE	NONE	NONE
Yellow Metal	scalar	*Visual	NONE	NONE	NONE	NONE
Precipitate	scalar	*Visual	NONE	NONE	NONE	NONE
Silt	scalar	*Visual	NONE	NONE	NONE	NONE
Debris	scalar	*Visual	NONE	NONE	NONE	NONE
Sand/Dirt	scalar	*Visual	NONE	NONE	NONE	NONE
Appearance	scalar	*Visual	NORML	NORML	NORML	NORML
Odor	scalar	*Visual	NORML	NORML	NORML	NORML
Emulsified Water	scalar	*Visual	>0.2	NEG	NEG	NEG
Free Water	scalar	*Visual		NEG	NEG	NEG
FLUID PROPE	RTIES	method	limit/base	current	history1	history2
Visc @ 100°C	cSt	ASTM D445	12.00	11.4	11.4	11.1
GRAPHS						





F: