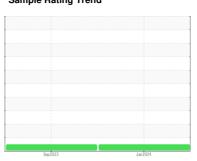


OIL ANALYSIS REPORT

Sample Rating Trend



NORMAL



Machine Id 195 Component

Diesel Engine

PETRO CANADA DURON SHP 10W30 (--- QTS)

DIAGNOSIS

Recommendation

Resample at the next service interval to monitor. Please specify the component make and model with your next sample.

Wear

All component wear rates are normal.

Contamination

There is no indication of any contamination in the oil.

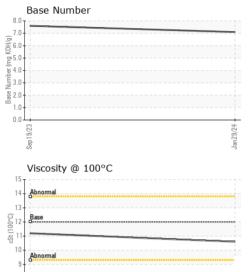
Fluid Condition

The BN result indicates that there is suitable alkalinity remaining in the oil. The condition of the oil is suitable for further service.

QTS)			Sep2023	Jan ² 024		
SAMPLE INFORI	MATION	method	limit/base	current	history1	history2
Sample Number		Client Info		PCA0114451	PCA0099828	
Sample Date		Client Info		29 Jan 2024	19 Sep 2023	
Machine Age	mls	Client Info		351048	329249	
Oil Age	mls	Client Info		10500	12049	
Oil Changed		Client Info		Changed	Changed	
Sample Status				NORMAL	NORMAL	
CONTAMINAT	ION	method	limit/base	current	history1	history2
Fuel		WC Method	>5	<1.0	<1.0	
Water		WC Method	>0.2	NEG	NEG	
Glycol		WC Method		NEG	NEG	
WEAR METAL	S	method	limit/base	current	history1	history2
Iron	ppm	ASTM D5185m	>100	16	25	
Chromium	ppm	ASTM D5185m	>20	1	<1	
Nickel	ppm	ASTM D5185m	>4	<1	0	
Titanium	ppm	ASTM D5185m		<1	0	
Silver	ppm	ASTM D5185m	>3	<1	0	
Aluminum	ppm	ASTM D5185m	>20	1	<1	
Lead	ppm	ASTM D5185m	>40	3	2	
Copper	ppm	ASTM D5185m	>330	<1	0	
Tin	ppm	ASTM D5185m	>15	<1	0	
Vanadium	ppm	ASTM D5185m		<1	0	
Cadmium	ppm	ASTM D5185m		<1	0	
ADDITIVES		method	limit/base	current	history1	history2
Boron	ppm	ASTM D5185m	2	5	12	
Barium	ppm	ASTM D5185m	0	0	0	
Molybdenum	ppm	ASTM D5185m	50	59	55	
Manganese	ppm	ASTM D5185m	0	<1	0	
Magnesium	ppm	ASTM D5185m	950	922	924	
Calcium	ppm	ASTM D5185m	1050	1057	1142	
Phosphorus	ppm	ASTM D5185m	995	1010	999	
Zinc	ppm	ASTM D5185m	1180	1168	1260	
Sulfur	ppm	ASTM D5185m	2600	3442	3136	
CONTAMINAN	TS	method	limit/base	current	history1	history2
Silicon	ppm	ASTM D5185m	>25	4	3	
Sodium	ppm	ASTM D5185m		0	2	
Potassium	ppm	ASTM D5185m	>20	2	2	
INFRA-RED		method	limit/base	current	history1	history2
Soot %	%	*ASTM D7844	>3	0.5	0.8	
Nitration	Abs/cm	*ASTM D7624	>20	9.6	9.7	
Sulfation	Abs/.1mm	*ASTM D7415	>30	20.9	21.9	
FLUID DEGRA	OITAC	method	limit/base	current	history1	history2
Oxidation	Abs/.1mm	*ASTM D7414	>25	17.2	17.0	
Base Number (BN)	mg KOH/g	ASTM D2896		7.1	7.6	



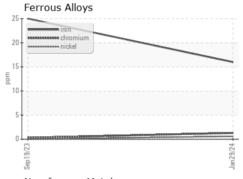
OIL ANALYSIS REPORT

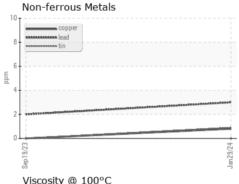


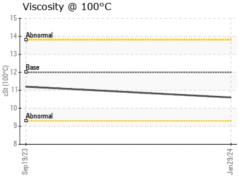
VISUAL		method	limit/base	current	history1	history2
White Metal	scalar	*Visual	NONE	NONE	NONE	
Yellow Metal	scalar	*Visual	NONE	NONE	NONE	
Precipitate	scalar	*Visual	NONE	NONE	NONE	
Silt	scalar	*Visual	NONE	NONE	NONE	
Debris	scalar	*Visual	NONE	NONE	NONE	
Sand/Dirt	scalar	*Visual	NONE	NONE	NONE	
Appearance	scalar	*Visual	NORML	NORML	NORML	
Odor	scalar	*Visual	NORML	NORML	NORML	
Emulsified Water	scalar	*Visual	>0.2	NEG	NEG	
Free Water	scalar	*Visual		NEG	NEG	

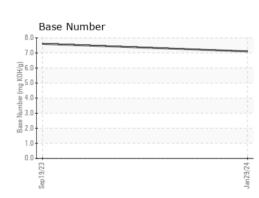
FLUID PROPE	ERITES	method	limit/base		history1	history2
Visc @ 100°C	cSt	ASTM D445	12.00	10.6	11.2	

GRAPHS













Laboratory Sample No.

: PCA0114451 Lab Number : 06090831 Unique Number : 10883684 Test Package : FLEET

: WearCheck USA - 501 Madison Ave., Cary, NC 27513 Received Tested

Diagnosed

: 19 Feb 2024

: 15 Feb 2024

: 19 Feb 2024 - Wes Davis

GAS FIELD SPECIALISTS 114 PA-660 MANSFIELD, PA

US 16933 Contact: TARA MUIRHEAD

tara.muirhead@gfsinc.net T:

To discuss this sample report, contact Customer Service at 1-800-237-1369. * - Denotes test methods that are outside of the ISO 17025 scope of accreditation. Statements of conformity to specifications are based on the simple acceptance decision rule (JCGM 106:2012)

F: