

OIL ANALYSIS REPORT

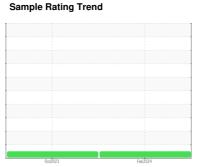


(BD05195) Machine Id 212025

Component

Diesel Engine

PETRO CANADA DURON SHP 15W40 (--- GAL)





DIAGNOSIS

Recommendation

Resample at the next service interval to monitor.

Wear

All component wear rates are normal.

Contamination

There is no indication of any contamination in the oil

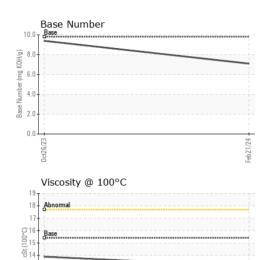
Fluid Condition

The BN result indicates that there is suitable alkalinity remaining in the oil. The condition of the oil is suitable for further service.

	J.,	·	Oct2023	Feb2024		
SAMPLE INFORM	MATION	method	limit/base	current	history1	history2
Sample Number		Client Info		GFL0092829	GFL0092775	
Sample Date		Client Info		21 Feb 2024	26 Oct 2023	
Machine Age	hrs	Client Info		3379	3379	
Oil Age	hrs	Client Info		3379	3379	
Oil Changed		Client Info		Not Changd	N/A	
Sample Status				NORMAL	NORMAL	
CONTAMINATI	ON	method	limit/base	current	history1	history2
Fuel		WC Method	>3.0	<1.0	<1.0	
Water		WC Method		NEG	NEG	
Glycol		WC Method		NEG	NEG	
WEAR METALS	S	method	limit/base	current	history1	history2
Iron	ppm	ASTM D5185m	>90	31	5	
Chromium	ppm	ASTM D5185m		<1	<1	
Nickel	ppm	ASTM D5185m	>2	0	<1	
Titanium	ppm	ASTM D5185m		<1	0	
Silver	ppm	ASTM D5185m	>2	0	<1	
Aluminum	ppm	ASTM D5185m	>20	4	1	
Lead	ppm	ASTM D5185m	>40	0	0	
Copper	ppm	ASTM D5185m		2	<1	
Tin	ppm	ASTM D5185m	>15	<1	0	
Vanadium	ppm	ASTM D5185m	>10	0	0	
Cadmium		ASTM D5185m		0	<1	
	ppm					
ADDITIVES		method	limit/base	current	history1	history2
Boron	ppm		0	6	7	
Barium	ppm	ASTM D5185m	0	<1	4	
Molybdenum	ppm	ASTM D5185m	60	65	61	
Manganese	ppm	ASTM D5185m	0	1	0	
Magnesium	ppm	ASTM D5185m	1010	896	849	
Calcium	ppm	ASTM D5185m	1070	1052	1029	
Phosphorus	ppm	ASTM D5185m	1150	951	935	
Zinc	ppm	ASTM D5185m	1270	1131	1144	
Sulfur	ppm	ASTM D5185m	2060	2670	3181	
CONTAMINAN [*]	TS	method	limit/base	current	history1	history2
Silicon	ppm	ASTM D5185m	>25	5	5	
Sodium	ppm	ASTM D5185m		6	0	
Potassium	ppm	ASTM D5185m	>20	4	2	
INFRA-RED		method	limit/base	current	history1	history2
Soot %	%	*ASTM D7844	>6	0.5	0.1	
Nitration	Abs/cm	*ASTM D7624	>20	9.3	4.8	
		*ASTM D7415	>30	20.2	17.0	
Sulfation	Abs/.1mm	A31W1D7413	700			
Sulfation FLUID DEGRAD		method	limit/base	current	history1	history2
FLUID DEGRAD	ATION	method	limit/base	current	•	history2
					history1 13.0 9.4	,



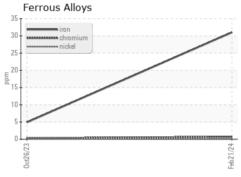
OIL ANALYSIS REPORT

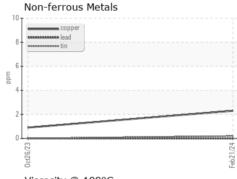


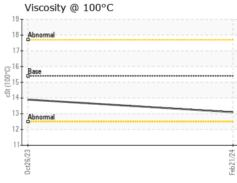
VISUAL		method	limit/base	current	history1	history2
White Metal	scalar	*Visual	NONE	NONE	NONE	
Yellow Metal	scalar	*Visual	NONE	NONE	NONE	
Precipitate	scalar	*Visual	NONE	NONE	NONE	
Silt	scalar	*Visual	NONE	NONE	NONE	
Debris	scalar	*Visual	NONE	NONE	NONE	
Sand/Dirt	scalar	*Visual	NONE	NONE	NONE	
Appearance	scalar	*Visual	NORML	NORML	NORML	
Odor	scalar	*Visual	NORML	NORML	NORML	
Emulsified Water	scalar	*Visual	>0.2	NEG	NEG	
Free Water	scalar	*Visual		NEG	NEG	

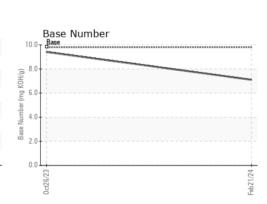
FLUID PROPE	KIIES	method			history1	history2
Visc @ 100°C	cSt	ASTM D445	15.4	13.1	13.9	

GRAPHS













Certificate L2367

Laboratory Sample No.

: WearCheck USA - 501 Madison Ave., Cary, NC 27513

: GFL0092829 Lab Number : 06099778 Unique Number : 10898008 Test Package : FLEET

To discuss this sample report, contact Customer Service at 1-800-237-1369.

Received : 26 Feb 2024 **Tested** Diagnosed

: 27 Feb 2024 : 27 Feb 2024 - Wes Davis GFL Environmental - 455 - Flint 2051 W. Bristol Rd

Flint Township, MI US 48507

Contact: MARK WOMBLE mwomble@gflenv.com T: (586)825-9514

* - Denotes test methods that are outside of the ISO 17025 scope of accreditation. Statements of conformity to specifications are based on the simple acceptance decision rule (JCGM 106:2012)