

OIL ANALYSIS REPORT

Sample Rating Trend

NORMAL





Machine Id **728106-18**Component

Diesel Engine

PETRO CANADA DURON SHP 15W40 (--- GAL)

DIAGNOSIS

Recommendation

Resample at the next service interval to monitor.

Wear

All component wear rates are normal.

Contamination

There is no indication of any contamination in the oil

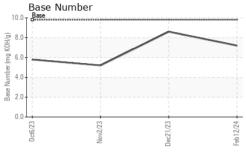
Fluid Condition

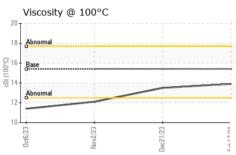
The BN result indicates that there is suitable alkalinity remaining in the oil. The condition of the oil is suitable for further service.

| | | Oct202 | 3 Nov2023 | Dec2023 F | eb2024 | |
|------------------|----------|-------------|------------|-------------|-------------|-------------|
| SAMPLE INFOR | MATION | method | limit/base | current | history1 | history2 |
| Sample Number | | Client Info | | GFL0104945 | GFL0088150 | GFL0088203 |
| Sample Date | | Client Info | | 12 Feb 2024 | 21 Dec 2023 | 02 Nov 2023 |
| Machine Age | hrs | Client Info | | 1647 | 132799 | 132799 |
| Oil Age | hrs | Client Info | | 0 | 132799 | 0 |
| Oil Changed | | Client Info | | N/A | N/A | Changed |
| Sample Status | | | | NORMAL | MARGINAL | SEVERE |
| CONTAMINAT | ION | method | limit/base | current | history1 | history2 |
| Fuel | | WC Method | >5 | <1.0 | <u> </u> | 11.2 |
| Water | | WC Method | >0.2 | NEG | NEG | NEG |
| Glycol | | WC Method | | NEG | NEG | NEG |
| WEAR METAL | .S | method | limit/base | current | history1 | history2 |
| Iron | ppm | ASTM D5185m | >80 | 11 | 4 | 42 |
| Chromium | ppm | ASTM D5185m | >5 | <1 | <1 | <1 |
| Nickel | ppm | ASTM D5185m | >2 | 0 | 0 | 0 |
| Titanium | ppm | ASTM D5185m | | <1 | <1 | 0 |
| Silver | ppm | ASTM D5185m | >3 | 0 | 0 | 0 |
| Aluminum | ppm | ASTM D5185m | >30 | 1 | 2 | 3 |
| Lead | ppm | ASTM D5185m | >30 | 0 | <1 | 0 |
| Copper | ppm | ASTM D5185m | | <1 | 0 | <1 |
| Tin | ppm | ASTM D5185m | | 0 | <1 | 0 |
| Vanadium | ppm | ASTM D5185m | | 0 | 0 | 0 |
| Cadmium | ppm | ASTM D5185m | | 0 | 0 | 0 |
| ADDITIVES | | method | limit/base | current | history1 | history2 |
| Boron | ppm | ASTM D5185m | 0 | 0 | 2 | 0 |
| Barium | ppm | ASTM D5185m | 0 | 0 | 0 | 0 |
| Molybdenum | ppm | ASTM D5185m | 60 | 55 | 59 | 53 |
| Manganese | ppm | ASTM D5185m | 0 | <1 | <1 | 0 |
| Magnesium | ppm | ASTM D5185m | 1010 | 870 | 1012 | 896 |
| Calcium | ppm | ASTM D5185m | 1070 | 941 | 1061 | 1009 |
| Phosphorus | ppm | ASTM D5185m | 1150 | 946 | 1117 | 981 |
| Zinc | ppm | ASTM D5185m | 1270 | 1101 | 1252 | 1284 |
| Sulfur | ppm | ASTM D5185m | 2060 | 2688 | 3292 | 2790 |
| CONTAMINAN | ITS | method | limit/base | current | history1 | history2 |
| Silicon | ppm | ASTM D5185m | >20 | 3 | 2 | 9 |
| Sodium | ppm | ASTM D5185m | | 8 | 2 | 9 |
| Potassium | ppm | ASTM D5185m | >20 | <1 | 0 | 6 |
| INFRA-RED | | method | limit/base | current | history1 | history2 |
| Soot % | % | *ASTM D7844 | >3 | 0.4 | 0.1 | 0.9 |
| Nitration | Abs/cm | *ASTM D7624 | >20 | 10.1 | 6.4 | 14.8 |
| Sulfation | Abs/.1mm | *ASTM D7415 | >30 | 20.3 | 18.6 | 27.3 |
| FLUID DEGRAI | DATION | method | limit/base | current | history1 | history2 |
| Oxidation | Abs/.1mm | *ASTM D7414 | >25 | 19.2 | 16.2 | 32.0 |
| Base Number (BN) | mg KOH/g | ASTM D2896 | 9.8 | 7.2 | 8.6 | 5.2 |
| (2.1) | 339 | | | _ | | |



OIL ANALYSIS REPORT

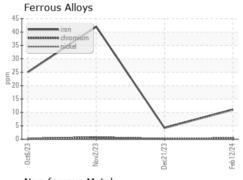


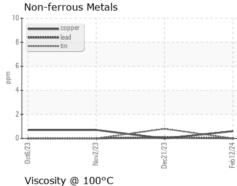


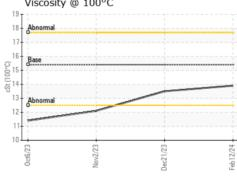
| VISUAL | | method | limit/base | current | history1 | history2 |
|-------------------------|--------|---------|------------|---------|----------|----------|
| White Metal | scalar | *Visual | NONE | NONE | NONE | NONE |
| Yellow Metal | scalar | *Visual | NONE | NONE | NONE | NONE |
| Precipitate | scalar | *Visual | NONE | NONE | NONE | NONE |
| Silt | scalar | *Visual | NONE | NONE | NONE | NONE |
| Debris | scalar | *Visual | NONE | NONE | NONE | NONE |
| Sand/Dirt | scalar | *Visual | NONE | NONE | NONE | NONE |
| Appearance | scalar | *Visual | NORML | NORML | NORML | NORML |
| Odor | scalar | *Visual | NORML | NORML | NORML | NORML |
| Emulsified Water | scalar | *Visual | >0.2 | NEG | NEG | NEG |
| Free Water | scalar | *Visual | | NEG | NEG | NEG |
| | | | | | | |

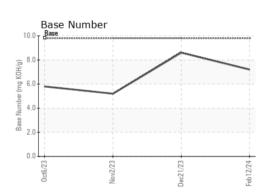
| FLUID PROPE | RHES | method | | | history1 | history2 |
|--------------|------|-----------|------|------|----------|-------------|
| Visc @ 100°C | cSt | ASTM D445 | 15.4 | 13.9 | 13.5 | <u>12.1</u> |

GRAPHS













Certificate L2367

Laboratory Sample No. Lab Number : 06099817

: GFL0104945

Unique Number : 10898047 Test Package : FLEET

Received **Tested** Diagnosed

: WearCheck USA - 501 Madison Ave., Cary, NC 27513 : 26 Feb 2024 : 27 Feb 2024

: 27 Feb 2024 - Wes Davis

GFL Environmental - 820 - Joplin Hauling 3700 West 7th Street

Joplin, MO US 64801

Contact: James Jarrett jjarrett@gflenv.com

T: (417)310-2802

To discuss this sample report, contact Customer Service at 1-800-237-1369.

* - Denotes test methods that are outside of the ISO 17025 scope of accreditation.

Statements of conformity to specifications are based on the simple acceptance decision rule (JCGM 106:2012)