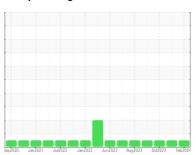


OIL ANALYSIS REPORT

Sample Rating Trend



NORMAL



Machine Id **928012-9046**

Component

Diesel Engine

PETRO CANADA DURON SHP 15W40 (--- LTR)

DIAGNOSIS

Recommendation

Resample at the next service interval to monitor.

Wear

All component wear rates are normal.

Contamination

There is no indication of any contamination in the oil

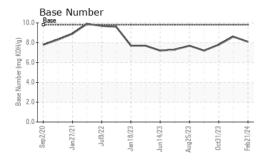
Fluid Condition

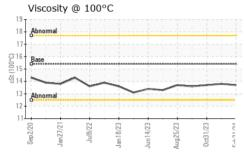
The BN result indicates that there is suitable alkalinity remaining in the oil. The condition of the oil is suitable for further service.

LIN)		Sep 2020 Ja	2021 Jul2022 Jan20	23 Jun2023 Aug2023 Oct20	23 Feb2024		
SAMPLE INFOR	MATION	method	limit/base	current	history1	history2	
Sample Number		Client Info		GFL0101311	GFL0101320	GFL0091750	
Sample Date		Client Info		21 Feb 2024	13 Jan 2024	31 Oct 2023	
Machine Age	hrs	Client Info		17784	17454	17110	
Oil Age	hrs	Client Info		0	0	17110	
Oil Changed		Client Info		Changed	Not Changd	Changed	
Sample Status				NORMAL	NORMAL	NORMAL	
CONTAMINAT	ION	method	limit/base	current	history1	history2	
Fuel		WC Method	>5	<1.0	<1.0	<1.0	
Water		WC Method	>0.2	NEG	NEG	NEG	
Glycol		WC Method		NEG	NEG	NEG	
WEAR METAL	S	method	limit/base	current	history1	history2	
Iron	ppm	ASTM D5185m	>110	10	0	11	
Chromium	ppm	ASTM D5185m	>4	1	<1	<1	
Nickel	ppm	ASTM D5185m	>2	<1	0	<1	
Titanium	ppm	ASTM D5185m		<1	0	0	
Silver	ppm	ASTM D5185m	>2	0	0	<1	
Aluminum	ppm	ASTM D5185m	>25	<1	<1	1	
Lead	ppm	ASTM D5185m	>45	1	0	2	
Copper	ppm	ASTM D5185m	>85	1	1	1	
Tin	ppm	ASTM D5185m	>4	<1	0	0	
Vanadium	ppm	ASTM D5185m		<1	0	0	
Cadmium	ppm	ASTM D5185m		<1	0	<1	
ADDITIVES		method	limit/base	current	history1	history2	
Boron	ppm	ASTM D5185m	0	2	<1	2	
Barium	ppm	ASTM D5185m	0	<1	0	4	
Molybdenum	ppm	ASTM D5185m	60	62	57	64	
Manganese	ppm	ASTM D5185m	0	<1	<1	0	
Magnesium	ppm	ASTM D5185m	1010	922	898	970	
Calcium	ppm	ASTM D5185m	1070	1034	975	1044	
Phosphorus	ppm	ASTM D5185m	1150	1029	1028	1021	
Zinc	ppm	ASTM D5185m	1270	1219	1172	1241	
Sulfur	ppm	ASTM D5185m	2060	3144	2856	2888	
CONTAMINAN	ITS	method	limit/base	current	history1	history2	
Silicon	ppm	ASTM D5185m	>30	6	5	6	
Sodium	ppm	ASTM D5185m		3	<1	<1	
Potassium	ppm	ASTM D5185m	>20	10	0	1	
INFRA-RED		method	limit/base	current	history1	history2	
Soot %	%	*ASTM D7844	>3	0.3	0.2	0.4	
Nitration	Abs/cm	*ASTM D7624	>20	8.1	6.1	8.7	
Sulfation	Abs/.1mm	*ASTM D7415	>30	19.9	18.2	20.6	
FLUID DEGRADATION method limit/base current history1 history2							
Oxidation	Abs/.1mm	*ASTM D7414	>25	15.9	14.8	16.5	
Base Number (BN)	mg KOH/g	ASTM D2896	9.8	8.1	8.6	7.8	
, ,							



OIL ANALYSIS REPORT

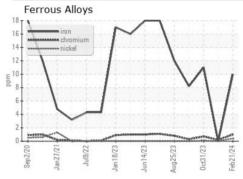


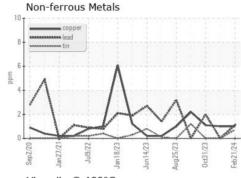


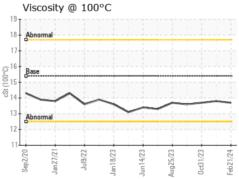
VISUAL		method	limit/base	current	history1	history2
White Metal	scalar	*Visual	NONE	NONE	NONE	NONE
Yellow Metal	scalar	*Visual	NONE	NONE	NONE	NONE
Precipitate	scalar	*Visual	NONE	NONE	NONE	NONE
Silt	scalar	*Visual	NONE	NONE	NONE	NONE
Debris	scalar	*Visual	NONE	NONE	NONE	NONE
Sand/Dirt	scalar	*Visual	NONE	NONE	NONE	NONE
Appearance	scalar	*Visual	NORML	NORML	NORML	NORML
Odor	scalar	*Visual	NORML	NORML	NORML	NORML
Emulsified Water	scalar	*Visual	>0.2	NEG	NEG	NEG
Free Water	scalar	*Visual		NEG	NEG	NEG

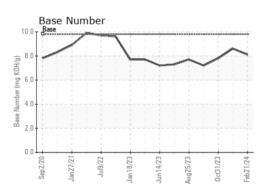
FLUID PROPI	ERTIES	method				history2
Visc @ 100°C	cSt	ASTM D445	15.4	13.7	13.8	13.7

GRAPHS













Certificate L2367

Laboratory Sample No. Lab Number : 06102311

Test Package : FLEET

: WearCheck USA - 501 Madison Ave., Cary, NC 27513 : GFL0101311

Unique Number : 10900541

Received **Tested** Diagnosed

: 27 Feb 2024 : 28 Feb 2024 : 28 Feb 2024 - Wes Davis

GFL Environmental - 654 - Richmond Hauling

11800 Lewis Road Chester, VA US 23831

Contact: Jimmy Mayes jmayes@gflenv.com

To discuss this sample report, contact Customer Service at 1-800-237-1369. * - Denotes test methods that are outside of the ISO 17025 scope of accreditation.

Statements of conformity to specifications are based on the simple acceptance decision rule (JCGM 106:2012)

T:

F: