

OIL ANALYSIS REPORT

Sample Rating Trend





10188 FREIGHTLINER M2 106

Component **Diesel Engine**

PETRO CANADA DURON SHP 15W40 (48 QTS)

DIAGNOSIS

Recommendation

Resample at the next service interval to monitor.

Wear

All component wear rates are normal.

Contamination

There is no indication of any contamination in the oil

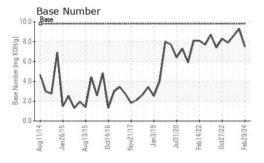
Fluid Condition

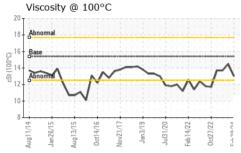
The BN result indicates that there is suitable alkalinity remaining in the oil. The condition of the oil is suitable for further service.

			5 Aug2015 Oct2016 Nov20			
SAMPLE INFORM	MATION	method	limit/base	current	history1	history2
Sample Number		Client Info		GFL0103195	GFL0103258	GFL0089362
Sample Date		Client Info		29 Feb 2024	01 Dec 2023	08 Sep 2023
Machine Age	hrs	Client Info		25864	25227	24697
Oil Age	hrs	Client Info		0	0	0
Oil Changed		Client Info		Changed	Changed	Changed
Sample Status				NORMAL	NORMAL	NORMAL
CONTAMINATI	ON	method	limit/base	current	history1	history2
Fuel	ON	WC Method	>3.0	<1.0	<1.0	<1.0
Water		WC Method		NEG	NEG	NEG
Glycol		WC Method	>0.2	NEG	NEG	NEG
-				NEG		
WEAR METALS	S	method	limit/base	current	history1	history2
Iron	ppm	ASTM D5185m	>90	23	4	32
Chromium	ppm	ASTM D5185m	>20	<1	0	1
Nickel	ppm	ASTM D5185m	>2	0	0	<1
Titanium	ppm	ASTM D5185m	>2	0	0	<1
Silver	ppm	ASTM D5185m	>2	0	0	0
Aluminum	ppm	ASTM D5185m	>20	2	1	0
Lead	ppm	ASTM D5185m	>40	<1	0	<1
Copper	ppm	ASTM D5185m	>330	<1	0	<1
Tin	ppm	ASTM D5185m	>15	<1	0	<1
Vanadium	ppm	ASTM D5185m		0	<1	0
Cadmium	ppm	ASTM D5185m		0	0	0
ADDITIVES		method	limit/base	current	history1	history2
Boron	ppm	ASTM D5185m	0	2	<1	<1
Barium	ppm		0	0	0	0
Molybdenum	ppm	ASTM D5185m	60	52	59	60
Manganese	ppm	ASTM D5185m	0	<1	0	<1
Magnesium	ppm	ASTM D5185m	1010	859	958	994
Calcium	ppm	ASTM D5185m	1070	922	1057	1158
Phosphorus	ppm	ASTM D5185m	1150	898	1120	1029
Zinc	ppm	ASTM D5185m	1270	1156	1276	1300
Sulfur			1210			
		ASTM D5185m	2060			
	ppm	ASTM D5185m	2060	2515	3192	3547
CONTAMINAN	ppm TS	method	limit/base	2515 current	3192 history1	3547 history2
CONTAMINAN Silicon	ppm TS ppm	method ASTM D5185m	limit/base	2515 current 5	3192 history1	3547 history2 11
CONTAMINAN Silicon Sodium	ppm TS ppm ppm	method ASTM D5185m ASTM D5185m	limit/base	2515 current 5 7	3192 history1 5 2	3547 history2 11 9
CONTAMINAN Silicon Sodium Potassium	ppm TS ppm	method ASTM D5185m	limit/base	2515 current 5	3192 history1	3547 history2 11
CONTAMINAN Silicon Sodium	ppm TS ppm ppm	method ASTM D5185m ASTM D5185m	limit/base	2515 current 5 7	3192 history1 5 2	3547 history2 11 9
CONTAMINAN Silicon Sodium Potassium	ppm TS ppm ppm	method ASTM D5185m ASTM D5185m ASTM D5185m	limit/base >25 >20	2515 current 5 7 2	3192 history1 5 2 0	3547 history2 11 9 4
CONTAMINAN Silicon Sodium Potassium INFRA-RED	ppm TS ppm ppm ppm	method ASTM D5185m ASTM D5185m ASTM D5185m method	limit/base >25 >20 limit/base	2515 current 5 7 2 current	3192 history1 5 2 0 history1	3547 history2 11 9 4 history2
CONTAMINANT Silicon Sodium Potassium INFRA-RED Soot %	ppm TS ppm ppm ppm	method ASTM D5185m ASTM D5185m ASTM D5185m method *ASTM D7844	limit/base >25 >20 limit/base >6	2515	3192 history1 5 2 0 history1 0.2	3547 history2 11 9 4 history2 1
CONTAMINAN Silicon Sodium Potassium INFRA-RED Soot % Nitration	ppm TS ppm ppm ppm ppm Abs/.1mm	method ASTM D5185m ASTM D5185m ASTM D5185m method *ASTM D7844 *ASTM D7624 *ASTM D7415	limit/base >25 >20 limit/base >6 >20	2515	3192 history1 5 2 0 history1 0.2 5.0	3547 history2 11 9 4 history2 1 10.4
CONTAMINANT Silicon Sodium Potassium INFRA-RED Soot % Nitration Sulfation FLUID DEGRAD	ppm TS ppm ppm ppm ppm Abs/cm Abs/.1mm	method ASTM D5185m ASTM D5185m ASTM D5185m method *ASTM D7844 *ASTM D7624 *ASTM D7415 method	limit/base >25 >20 limit/base >6 >20 >30 limit/base	2515	3192 history1 5 2 0 history1 0.2 5.0 17.7 history1	3547 history2 11 9 4 history2 1 10.4 20.4 history2
CONTAMINAN Silicon Sodium Potassium INFRA-RED Soot % Nitration Sulfation	ppm TS ppm ppm ppm ppm Abs/.1mm	method ASTM D5185m ASTM D5185m ASTM D5185m method *ASTM D7844 *ASTM D7624 *ASTM D7415	limit/base >25 >20 limit/base >6 >20 >30 limit/base >25	2515	3192 history1 5 2 0 history1 0.2 5.0 17.7	3547 history2 11 9 4 history2 1 10.4 20.4



OIL ANALYSIS REPORT

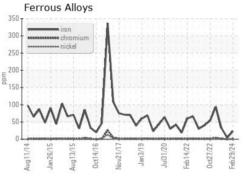


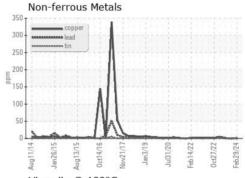


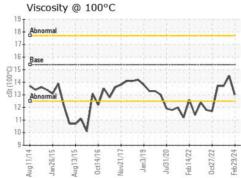
VISUAL		method	limit/base	current	history1	history2
White Metal	scalar	*Visual	NONE	NONE	NONE	NONE
Yellow Metal	scalar	*Visual	NONE	NONE	NONE	NONE
Precipitate	scalar	*Visual	NONE	NONE	NONE	NONE
Silt	scalar	*Visual	NONE	NONE	NONE	NONE
Debris	scalar	*Visual	NONE	NONE	NONE	NONE
Sand/Dirt	scalar	*Visual	NONE	NONE	NONE	NONE
Appearance	scalar	*Visual	NORML	NORML	NORML	NORML
Odor	scalar	*Visual	NORML	NORML	NORML	NORML
Emulsified Water	scalar	*Visual	>0.2	NEG	NEG	NEG
Free Water	scalar	*Visual		NEG	NEG	NEG

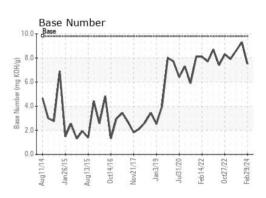
FLUID PROPI	ERTIES	method				history2
Visc @ 100°C	cSt	ASTM D445	15.4	13.0	14.5	13.7

GRAPHS













Certificate L2367

Laboratory Sample No. Lab Number : 06105847 Unique Number : 10909344

Test Package : FLEET

: WearCheck USA - 501 Madison Ave., Cary, NC 27513 : GFL0103195

Received **Tested** Diagnosed

: 01 Mar 2024 : 02 Mar 2024

: 02 Mar 2024 - Wes Davis

GFL Environmental - 001 - Raleigh(CNG)

3741 Conquest Drive Garner, NC US 27529

T: (919)662-7100

Contact: Craig Johnson craig.johnson@gflenv.com

To discuss this sample report, contact Customer Service at 1-800-237-1369. * - Denotes test methods that are outside of the ISO 17025 scope of accreditation.

Statements of conformity to specifications are based on the simple acceptance decision rule (JCGM 106:2012)

F: (919)662-7130