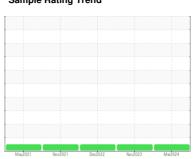


OIL ANALYSIS REPORT

Sample Rating Trend









DIAGNOSIS

Recommendation

Resample at the next service interval to monitor.

All component wear rates are normal.

Contamination

There is no indication of any contamination in the

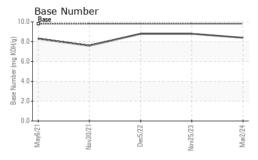
Fluid Condition

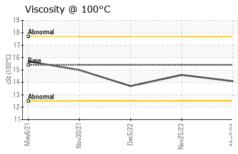
The BN result indicates that there is suitable alkalinity remaining in the oil. The condition of the oil is suitable for further service.

N SHP 15W4U (- GAL)	May2021	Nov2021	Dec2022 Nov2023	Mar2024	
SAMPLE INFOR	MATION	method	limit/base	current	history1	history2
Sample Number		Client Info		GFL0108981	GFL0101413	GFL0063963
Sample Date		Client Info		02 Mar 2024	25 Nov 2023	05 Dec 2022
Machine Age	hrs	Client Info		8856	8813	8386
Oil Age	hrs	Client Info		8813	600	7909
Oil Changed		Client Info		Not Changd	Changed	Changed
Sample Status				NORMAL	NORMAL	NORMAL
CONTAMINAT	ION	method	limit/base	current	history1	history2
Fuel		WC Method	>3.0	<1.0	<1.0	<1.0
Water		WC Method	>0.2	NEG	NEG	NEG
Glycol		WC Method		NEG	NEG	NEG
WEAR METAL	S	method	limit/base	current	history1	history2
Iron	ppm	ASTM D5185m	>90	35	46	35
Chromium	ppm	ASTM D5185m	>20	<1	<1	1
Nickel	ppm	ASTM D5185m	>2	0	0	<1
Titanium	ppm	ASTM D5185m	>2	0	0	0
Silver	ppm	ASTM D5185m	>2	0	0	0
Aluminum	ppm	ASTM D5185m	>20	3	2	1
Lead	ppm	ASTM D5185m	>40	0	0	0
Copper	ppm	ASTM D5185m		<1	<1	<1
Tin	ppm	ASTM D5185m	>15	0	<1	<1
Antimony	ppm	ASTM D5185m	710			
Vanadium	ppm	ASTM D5185m		0	0	0
Cadmium	ppm	ASTM D5185m		0	0	0
ADDITIVES	ppiii	method	limit/base		history1	history2
Boron	nnm	ASTM D5185m	0	2	4	3
Barium	ppm	ASTM D5185m		0	0	0
	ppm	ASTM D5185m	60	63	54	59
Molybdenum	ppm	ASTM D5185m		0	<1	<1
Manganese	ppm			-		
Magnesium	ppm	ASTM D5185m	1010	932	859	908
Calcium	ppm	ASTM D5185m		1025	956	1071
Phosphorus	ppm	ASTM D5185m	1150	990	957	999
Zinc	ppm	ASTM D5185m	1270	1234	1178	1232
Sulfur	ppm	ASTM D5185m	2060	2876	2708	3390
CONTAMINAN		method	limit/base		history1	history2
Silicon	ppm	ASTM D5185m	>25	6	5	6
Sodium	ppm	ASTM D5185m		37	18	2
Potassium	ppm	ASTM D5185m	>20	3	2	2
INFRA-RED		method	limit/base	current	history1	history2
Soot %	%	*ASTM D7844	>6	1	1.9	0.9
Nitration	Abs/cm	*ASTM D7624	>20	8.4	9.4	10.4
Sulfation	Abs/.1mm	*ASTM D7415	>30	19.9	22.4	23.0
FLUID DEGRA	OITAC	method	limit/base	current	history1	history2
Oxidation	Abs/.1mm	*ASTM D7414	>25	14.9	15.4	19.2
Base Number (BN)	mg KOH/g	ASTM D2896	9.8	8.4	8.8	8.8
. ,						



OIL ANALYSIS REPORT

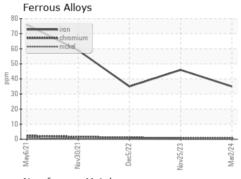


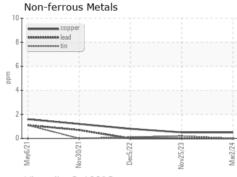


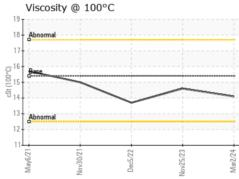
VISUAL		method	limit/base	current	history1	history2
White Metal	scalar	*Visual	NONE	NONE	NONE	NONE
Yellow Metal	scalar	*Visual	NONE	NONE	NONE	NONE
Precipitate	scalar	*Visual	NONE	NONE	NONE	NONE
Silt	scalar	*Visual	NONE	NONE	NONE	NONE
Debris	scalar	*Visual	NONE	NONE	NONE	NONE
Sand/Dirt	scalar	*Visual	NONE	NONE	NONE	NONE
Appearance	scalar	*Visual	NORML	NORML	NORML	NORML
Odor	scalar	*Visual	NORML	NORML	NORML	NORML
Emulsified Water	scalar	*Visual	>0.2	NEG	NEG	NEG
Free Water	scalar	*Visual		NEG	NEG	NEG

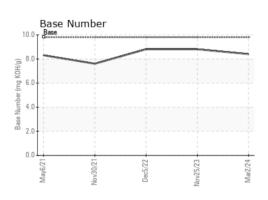
FLUID PROPERTIES		method				history2	
Visc @ 100°C	cSt	ASTM D445	15.4	14.1	14.6	13.7	

GRAPHS











Laboratory Sample No.

: GFL0108981 Lab Number : 06108429 Unique Number : 10911926

: WearCheck USA - 501 Madison Ave., Cary, NC 27513 Received : 05 Mar 2024 **Tested** : 06 Mar 2024

Diagnosed : 06 Mar 2024 - Wes Davis

GFL Environmental - 415 - Michigan East 6200 Elmridge

Sterling Heights, MI US 48313

Contact: Frank Wolak fwolak@gflenv.com T: (586)825-9514

Test Package : FLEET Certificate L2367 To discuss this sample report, contact Customer Service at 1-800-237-1369.

* - Denotes test methods that are outside of the ISO 17025 scope of accreditation.

Statements of conformity to specifications are based on the simple acceptance decision rule (JCGM 106:2012)