

# **OIL ANALYSIS REPORT**

## (YA134215) Machine Id PETERBILT 10762

Component Diesel Engine

Fluid PETRO CANADA DURON SHP 15W40 (9 GAL)

### DIAGNOSIS

#### Recommendation

Resample at the next service interval to monitor.

#### Wear

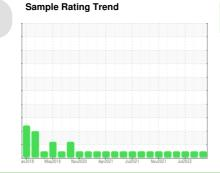
All component wear rates are normal.

#### Contamination

There is no indication of any contamination in the oil.

### Fluid Condition

The BN result indicates that there is suitable alkalinity remaining in the oil. The condition of the oil is suitable for further service.





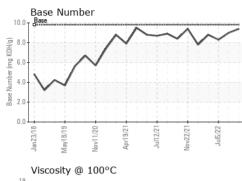
NORMAL

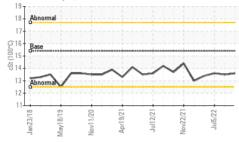
SAMPLE INFORM	MATION	method	limit/base	current	history1	history2
Sample Number		Client Info		GFL0111389	GFL0059039	GFL0049644
Sample Date		Client Info		28 Feb 2024	14 Nov 2022	05 Jul 2022
Machine Age	hrs	Client Info		13148	12251	12251
Oil Age	hrs	Client Info		0	11556	11556
Oil Changed		Client Info		N/A	N/A	N/A
Sample Status				NORMAL	NORMAL	NORMAL
CONTAMINAT	ION	method	limit/base	current	history1	history2
Fuel		WC Method	>3.0	<1.0	<1.0	<1.0
Water		WC Method	>0.2	NEG	NEG	NEG
Glycol		WC Method		NEG	NEG	NEG
WEAR METAL	S	method	limit/base	current	history1	history2
Iron	ppm	ASTM D5185m	>165	3	11	14
Chromium	ppm	ASTM D5185m	>5	0	<1	<1
Nickel	ppm	ASTM D5185m	>4	0	0	0
Titanium	ppm	ASTM D5185m	>2	0	0	<1
Silver	ppm	ASTM D5185m	>2	0	3	0
Aluminum	ppm	ASTM D5185m	>20	1	3	2
Lead	ppm	ASTM D5185m	>150	0	1	2
Copper	ppm	ASTM D5185m	>90	2	1	1
Tin	ppm	ASTM D5185m	>5	0	<1	<1
Antimony	ppm	ASTM D5185m				
Vanadium	ppm	ASTM D5185m		0	0	0
Cadmium	ppm	ASTM D5185m		0	<1	0
ADDITIVES		method	limit/base	current	history1	history2
Boron	ppm	ASTM D5185m	0	11	7	8
Barium	ppm	ASTM D5185m	0	0	0	0
Molybdenum	ppm	ASTM D5185m	60	55	63	63
Manganese	ppm	ASTM D5185m	0	0	<1	<1
Magnesium	ppm	ASTM D5185m	1010	874	922	969
Calcium	ppm	ASTM D5185m	1070	1018	1096	1141
Phosphorus	ppm	ASTM D5185m	1150	970	1009	1026
Zinc	ppm	ASTM D5185m	1270	1128	1248	1279
Sulfur	ppm	ASTM D5185m	2060	2794	3572	3583
CONTAMINAN	TS	method	limit/base	current	history1	history2
Silicon	ppm	ASTM D5185m	>35	6	4	4
Sodium	ppm	ASTM D5185m		13	4	4
Potassium	ppm	ASTM D5185m	>20	<1	5	2
INFRA-RED		method	limit/base	current	history1	history2
Soot %	%	*ASTM D7844	>7.5	0.1	0.5	0.7
Nitration	Abs/cm	*ASTM D7624	>20	4.9	9.6	9.8
Sulfation	Abs/.1mm	*ASTM D7415	>30	16.7	21.6	21.5
FLUID DEGRAD	DATION	method	limit/base	current	history1	history2
Oxidation	Abs/.1mm	*ASTM D7414	>25	12.9	16.6	16.9
Base Number (BN)	mg KOH/g	ASTM D2896	9.8	9.4	9	8.3

Submitted By: GFL004 and GLF112 - Marquis Williams

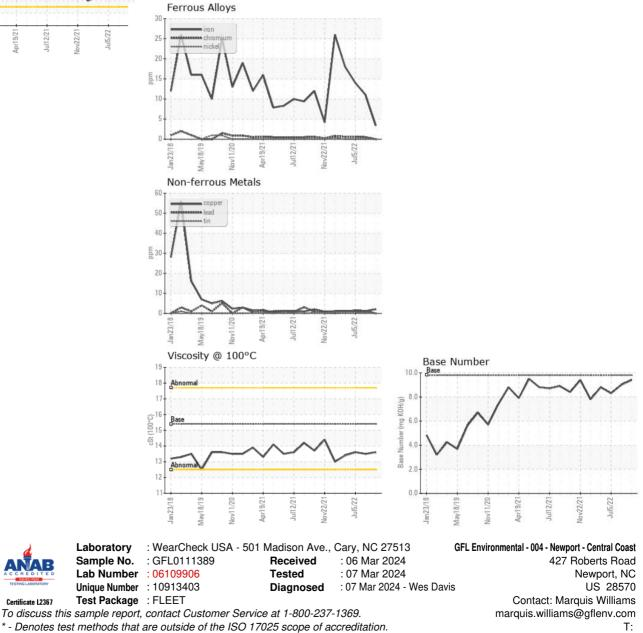


# **OIL ANALYSIS REPORT**





VISUAL		method	limit/base	current	history1	history2
White Metal	scalar	*Visual	NONE	NONE	NONE	NONE
Yellow Metal	scalar	*Visual	NONE	NONE	NONE	NONE
Precipitate	scalar	*Visual	NONE	NONE	NONE	NONE
Silt	scalar	*Visual	NONE	NONE	NONE	NONE
Debris	scalar	*Visual	NONE	NONE	NONE	NONE
Sand/Dirt	scalar	*Visual	NONE	NONE	NONE	NONE
Appearance	scalar	*Visual	NORML	NORML	NORML	NORML
Odor	scalar	*Visual	NORML	NORML	NORML	NORML
Emulsified Water	scalar	*Visual	>0.2	NEG	NEG	NEG
Free Water	scalar	*Visual		NEG	NEG	NEG
FLUID PROPE	RTIES	method	limit/base	current	history1	history2
Visc @ 100°C	cSt	ASTM D445	15.4	13.6	13.5	13.6
GRAPHS						



Statements of conformity to specifications are based on the simple acceptance decision rule (JCGM 106:2012) F: (252)223-6010

Certificate L2367