

OIL ANALYSIS REPORT

Sample Rating Trend





Component Diesel Engine

Fluid

PETRO CANADA DURON SHP 15W40 (36 GAL)

DIAGNOSIS

Recommendation

Resample at the next service interval to monitor.

Wear

All component wear rates are normal.

Contamination

There is no indication of any contamination in the oil.

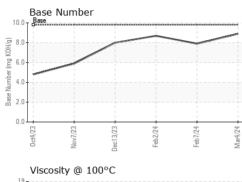
Fluid Condition


The BN result indicates that there is suitable alkalinity remaining in the oil. The condition of the oil is suitable for further service.

| SAMPLE INFOR | MATION | method | limit/base | current | history1 | history2 |
|--|--------------------|--------------------------------------|-------------------|-----------------|------------------|------------------|
| Sample Number | | Client Info | | GFL0104369 | GFL0110094 | GFL0110082 |
| Sample Date | | Client Info | | 04 Mar 2024 | 07 Feb 2024 | 02 Feb 2024 |
| Machine Age | hrs | Client Info | | 3715 | 3519 | 3472 |
| Oil Age | hrs | Client Info | | 600 | 600 | 600 |
| Oil Changed | | Client Info | | Changed | Changed | Changed |
| Sample Status | | | | NORMAL | NORMAL | NORMAL |
| CONTAMINAT | ION | method | limit/base | current | history1 | history2 |
| Fuel | | WC Method | >3.0 | <1.0 | <1.0 | <1.0 |
| Water | | WC Method | >0.2 | NEG | NEG | NEG |
| Glycol | | WC Method | | NEG | NEG | NEG |
| WEAR METAL | S | method | limit/base | current | history1 | history2 |
| Iron | ppm | ASTM D5185m | >90 | 2 | 12 | 7 |
| Chromium | ppm | ASTM D5185m | >20 | 0 | <1 | <1 |
| Nickel | ppm | ASTM D5185m | >2 | <1 | 0 | 0 |
| Titanium | ppm | ASTM D5185m | >2 | 0 | 0 | 0 |
| Silver | ppm | ASTM D5185m | >2 | 0 | 0 | 0 |
| Aluminum | ppm | ASTM D5185m | >20 | <1 | 2 | 2 |
| Lead | ppm | ASTM D5185m | >40 | 0 | <1 | 0 |
| Copper | ppm | ASTM D5185m | >330 | 3 | 3 | 0 |
| Tin | ppm | ASTM D5185m | >15 | 0 | <1 | 0 |
| Vanadium | ppm | ASTM D5185m | | 0 | 0 | 0 |
| Cadmium | ppm | ASTM D5185m | | 0 | 0 | 0 |
| ADDITIVES | | method | limit/base | current | history1 | history2 |
| Boron | ppm | ASTM D5185m | 0 | 2 | 2 | 2 |
| Barium | ppm | ASTM D5185m | 0 | 0 | 0 | 5 |
| Molybdenum | ppm | ASTM D5185m | 60 | 52 | 57 | 55 |
| Manganese | ppm | ASTM D5185m | 0 | 0 | <1 | 0 |
| Magnesium | ppm | ASTM D5185m | 1010 | 899 | 903 | 893 |
| Calcium | ppm | ASTM D5185m | 1070 | 985 | 990 | 939 |
| Phosphorus | ppm | ASTM D5185m | 1150 | 990 | 1028 | 902 |
| Zinc | ppm | ASTM D5185m | 1270 | 1173 | 1211 | 1154 |
| Sulfur | ppm | ASTM D5185m | 2060 | 2830 | 2796 | 2988 |
| CONTAMINAN | TS | method | limit/base | current | history1 | history2 |
| Silicon | ppm | ASTM D5185m | >25 | 3 | 4 | 4 |
| Sodium | ppm | ASTM D5185m | | 2 | 3 | 0 |
| Potassium | ppm | ASTM D5185m | >20 | 0 | 0 | 2 |
| INFRA-RED | | method | limit/base | current | history1 | history2 |
| | 0/ | *ASTM D7844 | >6 | 0.1 | 0.4 | 0 |
| Soot % | % | | | | | |
| Soot % Nitration | % Abs/cm | *ASTM D7624 | >20 | 5.1 | 7.4 | 4.5 |
| | | | | 5.1 17.9 | 7.4 19.2 | 4.5 17.7 |
| Nitration | Abs/cm Abs/.1mm | *ASTM D7624 *ASTM D7415 | | | | |
| Nitration Sulfation | Abs/cm Abs/.1mm | *ASTM D7624 *ASTM D7415 | >30 | 17.9 | 19.2 | 17.7 |
| Nitration Sulfation FLUID DEGRAD | Abs/cm Abs/.1mm | *ASTM D7624 *ASTM D7415 method | >30 limit/base | 17.9 current | 19.2 history1 | 17.7 history2 |

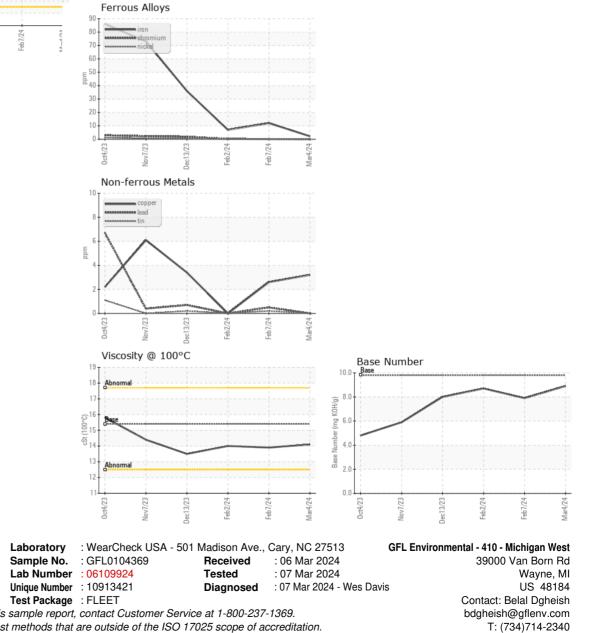


OIL ANALYSIS REPORT





| | method | limit/base | current | nistory i | nistory2 |
|--------|--|--|---|---|---|
| scalar | *Visual | NONE | NONE | NONE | NONE |
| scalar | *Visual | NONE | NONE | NONE | NONE |
| scalar | *Visual | NONE | NONE | NONE | NONE |
| scalar | *Visual | NONE | NONE | NONE | NONE |
| scalar | *Visual | NONE | NONE | NONE | NONE |
| scalar | *Visual | NONE | NONE | NONE | NONE |
| scalar | *Visual | NORML | NORML | NORML | NORML |
| scalar | *Visual | NORML | NORML | NORML | NORML |
| scalar | *Visual | >0.2 | NEG | NEG | NEG |
| scalar | *Visual | | NEG | NEG | NEG |
| RTIES | method | limit/base | current | history1 | history2 |
| cSt | ASTM D445 | 15.4 | 14.1 | 13.9 | 14.0 |
| | | | | | |
| | scalar scalar scalar scalar scalar scalar scalar scalar scalar | scalar *Visual scalar *Visual scalar *Visual scalar *Visual scalar *Visual scalar *Visual scalar *Visual scalar *Visual scalar *Visual scalar *Visual | scalar *Visual NONE scalar *Visual NONE scalar *Visual NONE scalar *Visual NONE scalar *Visual NONE scalar *Visual NONE scalar *Visual NORML scalar *Visual NORML scalar *Visual Scalar *Visual Scalar *Visual Scalar | scalar*VisualNONENONEscalar*VisualNONENONEscalar*VisualNONENONEscalar*VisualNONENONEscalar*VisualNONENONEscalar*VisualNONENONEscalar*VisualNONENONEscalar*VisualNONENONEscalar*VisualNORMLNORMLscalar*VisualNORMLNORMLscalar*Visual>0.2NEGscalar*VisualImit/basecurrent | scalar*VisualNONENONENONEscalar*VisualNONENONENONEscalar*VisualNONENONENONEscalar*VisualNONENONENONEscalar*VisualNONENONENONEscalar*VisualNONENONENONEscalar*VisualNONENONENONEscalar*VisualNONENONENONEscalar*VisualNORMLNORMLNORMLscalar*VisualNORMLNORMLNORMLscalar*Visual>0.2NEGNEGRTIESmethodlimit/basecurrenthistory1 |





To discuss this sample report, contact Customer Service at 1-800-237-1369. * - Denotes test methods that are outside of the ISO 17025 scope of accreditation. Statements of conformity to specifications are based on the simple acceptance decision rule (JCGM 106:2012)

Certificate L2367

F: