

# **OIL ANALYSIS REPORT**

#### Sample Rating Trend



# Machine Id 325053

Component Diesel Engine

Fluid PETRO CANADA DURON SHP 15W40 (--- GAL)

## DIAGNOSIS

#### Recommendation

Resample at the next service interval to monitor. Please specify the component make and model with your next sample.

### Wear

All component wear rates are normal.

#### Contamination

There is no indication of any contamination in the oil.

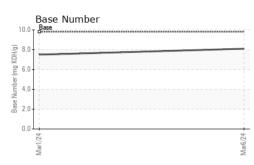
#### Fluid Condition

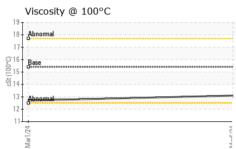
The BN result indicates that there is suitable alkalinity remaining in the oil. The condition of the oil is suitable for further service.

Cli Cli s Cli	nethod ent Info ent Info	limit/base	current GFL0068899	history1 GFL0068905	history2
Cli s Cli					
s Cli	ent Info		GLT0000033	GFL0000900	
s Cli			06 Mar 2024	01 Mar 2024	
	ent Info		19968	19827	
s Cli	ent Info		19968	19827	
	ent Info		Changed	Changed	
			NORMAL	NORMAL	
<b>√</b> n	nethod	limit/base	current	history1	history2
W	C Method	>5	<1.0	<1.0	
W	C Method	>0.2	NEG	NEG	
			NEG	NEG	
n	nethod	limit/base	current	history1	history2
om AST	FM D5185m	>100	0	8	
om AST	TM D5185m	>20	<1	0	
m AST	TM D5185m	>4	<1	<1	
om AST	TM D5185m		0	0	
om AST	TM D5185m	>3	0	0	
om AST	TM D5185m	>20	1	3	
m AST	TM D5185m	>40	<1	0	
m AST	TM D5185m	>330	0	1	
m AST	TM D5185m	>15	0	0	
	TM D5185m		<1	<1	
	TM D5185m		<1	0	
n	nethod	limit/base	current	history1	history2
m AST	TM D5185m	0	5	2	
m AST	TM D5185m	0	0	0	
m AST	TM D5185m	60	54	57	
om AST	FM D5185m	0	<1	<1	
	TM D5185m	1010	949	916	
m AST	TM D5185m	1070	1010	1032	
m AST	TM D5185m	1150	989	966	
	TM D5185m	1270	1208	1125	
om AST	FM D5185m	2060	3004	2948	
n	nethod	limit/base	current	history1	history2
om AST	TM D5185m	>25	3	4	
om AST	TM D5185m		2	4	
om AST	TM D5185m	>20	2	0	
n	nethod	limit/base	current	history1	history2
*AS	5TM D7844	>3	0.1	0.2	
s/cm *AS	STM D7624	>20	5.3	7.5	
s/.1mm *AS	STM D7415	>30	17.5	17.8	
TION n	nethod	limit/base	current	history1	history2
s/.1mm *AS	STM D7414	>25	13.5	14.2	
KOH/g AS	TM D2896	9.8	8.1	7.5	
	WC WC WC WC MC MC MC MC MC MC MC MC MC MC MC MC MC	WC MethodWC MethodWC MethodWC MethodWC MethodWC MethodMarchASTM D5185mASTM D5185m	WC Method>5WC Method>0.2WC Method>0.2WC Method>100Marchod1mit/baseMarchod\$100Marchod\$20Marchod\$20Marchod\$20Marchod\$20Marchod\$20Marchod\$20Marchod\$3Marchod\$20Marchod\$3Marchod\$20Marchod\$30Marchod\$330Marchod\$330Marchod\$330Marchod\$330Marchod\$330Marchod\$15Marchod\$15Marchod\$16Marchod\$100Marchod\$100Marchod\$100Marchod\$100Marchod\$100Marchod\$100Marchod\$100Marchod\$100Marchod\$100Marchod\$100Marchod\$100Marchod\$100Marchod\$100Marchod\$100Marchod\$100Marchod\$100Marchod\$20Marchod\$20Marchod\$20Marchod\$20Marchod\$20Marchod\$20Marchod\$20Marchod\$20Marchod\$20Marchod\$20Marchod\$20Marchod\$20Marchod\$20 <trr< th=""><td>WC Method &gt;5 &lt;1.0</td></trr<>	WC Method >5 <1.0	WC Method >5 <1.0 <1.0   WC Method >0.2 NEG NEG   WC Method NEG NEG NEG   method limit/base current history1   mm ASTM D5185m >100 0 8   mm ASTM D5185m >20 <1

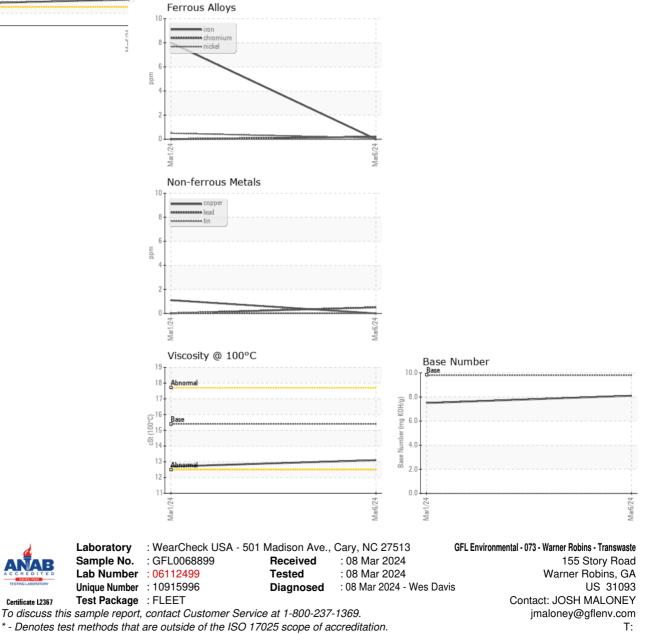


# **OIL ANALYSIS REPORT**





VISUAL		method				history2
White Metal	scalar	*Visual	NONE	NONE	NONE	
Yellow Metal	scalar	*Visual	NONE	NONE	NONE	
Precipitate	scalar	*Visual	NONE	NONE	NONE	
Silt	scalar	*Visual	NONE	NONE	NONE	
Debris	scalar	*Visual	NONE	NONE	NONE	
Sand/Dirt	scalar	*Visual	NONE	NONE	NONE	
Appearance	scalar	*Visual	NORML	NORML	NORML	
Odor	scalar	*Visual	NORML	NORML	NORML	
Emulsified Water	scalar	*Visual	>0.2	NEG	NEG	
Free Water	scalar	*Visual		NEG	NEG	
FLUID PROPE	RTIES	method	limit/base	current	history1	history2
Visc @ 100°C	cSt	ASTM D445	15.4	13.1	12.7	
GRAPHS						



Statements of conformity to specifications are based on the simple acceptance decision rule (JCGM 106:2012)

F:

Page 2 of 2