

## **OIL ANALYSIS REPORT**

#### Sample Rating Trend

### NORMAL



#### Component **Diesel Engine**

## PETRO CANADA DURON SHP 15W40 (56 GAL

## DIAGNOSIS

#### Recommendation

Resample at the next service interval to monitor.

#### Wear

All component wear rates are normal.

#### Contamination

There is no indication of any contamination in the oil.

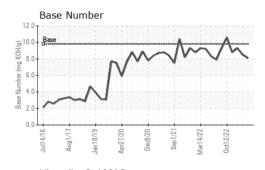
## Fluid Condition

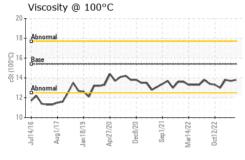
The BN result indicates that there is suitable alkalinity remaining in the oil. The condition of the oil is suitable for further service.

SAMPLE INFORM	<b>/</b> ATION	method	limit/base	current	history1	history2				
Sample Number		Client Info		GFL0093774	GFL0093731	GFL0079045				
Sample Date		Client Info		12 Mar 2024	26 Sep 2023	27 Mar 2023				
Machine Age	hrs	Client Info		19840	19362	90574				
Oil Age	hrs	Client Info		0	0	0				
Oil Changed		Client Info		Changed	Changed	Changed				
Sample Status				NORMAL	NORMAL	NORMAL				
CONTAMINATI	ON	method	limit/base	current	history1	history2				
-uel		WC Method	>3.0	<1.0	<1.0	<1.0				
Water		WC Method	>0.2	NEG	NEG	NEG				
Glycol		WC Method		NEG	NEG	NEG				
-				-						
WEAR METALS	S	method	limit/base	current	history1	history2				
Iron	ppm	ASTM D5185m	>75	45	23	2				
Chromium	ppm	ASTM D5185m		4	2	<1				
Nickel	ppm	ASTM D5185m	>4	<1	0	<1				
Titanium	ppm	ASTM D5185m		<1	0	0				
Silver	ppm	ASTM D5185m	>2	<1	0	0				
Aluminum	ppm	ASTM D5185m	>15	4	3	<1				
_ead	ppm	ASTM D5185m	>25	2	0	0				
Copper	ppm	ASTM D5185m	>100	4	3	3				
Tin	ppm	ASTM D5185m	>4	1	0	0				
Vanadium	ppm	ASTM D5185m		<1	0	0				
Cadmium	ppm	ASTM D5185m		<1	0	0				
ADDITIVES		method	limit/base	current	history1	history2				
Boron	ppm	ASTM D5185m	0	6	7	6				
Barium	ppm	ASTM D5185m	0	0	<1	0				
Volybdenum	ppm	ASTM D5185m	60	56	57	55				
Manganese	ppm	ASTM D5185m	0	1	<1	0				
Vagnesium	ppm	ASTM D5185m	1010	970	910	829				
Calcium	ppm	ASTM D5185m	1070	1124	1040	1044				
Phosphorus	ppm	ASTM D5185m	1150	1039	1051	959				
Zinc	ppm	ASTM D5185m	1270	1304	1238	1140				
Sulfur	ppm	ASTM D5185m	2060	3599	3160	2610				
CONTAMINAN	TS	method	limit/base	current	history1	history2				
Silicon	ppm	ASTM D5185m	>25	13	10	4				
Sodium	ppm	ASTM D5185m		9	3	4				
Potassium	ppm	ASTM D5185m	>20	2	<1	<1				
INFRA-RED		method	limit/base	current	history1	history2				
Soot %	%	*ASTM D7844	>6	0.7	0.2	0.2				
Nitration	Abs/cm	*ASTM D7624	>20	9.3	5.3	5.5				
Sulfation	Abs/.1mm	*ASTM D7415	>30	19.7	17.0	17.5				
FLUID DEGRAD			limit/base	current	history1	history2				
Oxidation	Abs/.1mm	*ASTM D7414	>25	16.2	12.8	12.7				
Base Number (BN)		ASTM D7414 ASTM D2896			8.5	9.3				
Dase NUMBER (DIN)	mg KOH/g	NO TIVI DZ030	9.8	8.1	0.0	9.0				

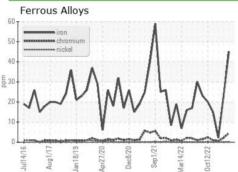


# **OIL ANALYSIS REPORT**



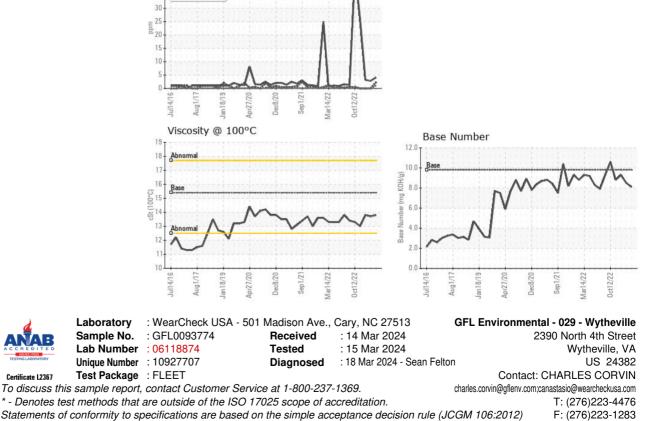


VISUAL		method	limit/base	current	history1	history2
White Metal	scalar	*Visual	NONE	NONE	NONE	NONE
Yellow Metal	scalar	*Visual	NONE	NONE	NONE	NONE
Precipitate	scalar	*Visual	NONE	NONE	NONE	NONE
Silt	scalar	*Visual	NONE	NONE	NONE	NONE
Debris	scalar	*Visual	NONE	NONE	NONE	NONE
Sand/Dirt	scalar	*Visual	NONE	NONE	NONE	NONE
Appearance	scalar	*Visual	NORML	NORML	NORML	NORML
Odor	scalar	*Visual	NORML	NORML	NORML	NORML
Emulsified Water	scalar	*Visual	>0.2	NEG	NEG	NEG
Free Water	scalar	*Visual		NEG	NEG	NEG
FLUID PROPE	RTIES	method	limit/base	current	history1	history2
Visc @ 100°C	cSt	ASTM D445	15.4	13.8	13.7	13.8
GRAPHS						



Non-ferrous Metals

4 40 35



Statements of conformity to specifications are based on the simple acceptance decision rule (JCGM 106:2012)